AGRICULTURAL REVOLVING LOAN FUND

Notes to Financial Statements for January, 2010 - FY10

Comparative Balance Sheet

A few warrants were issued to borrowers, and that increased amounts recorded in Outstanding Loan Warrants account and Warrants Outstanding account.

Statement of Revenues, Expenses, and Changes in Fund Equity

- 1. \$45,094 was recorded as Interest Income.
- 2. \$13,374 was recorded as Personal Services expense.
- 3. \$30,079 was recorded as Net Earnings.

Mt. McKinley Meat and Sausage Statement of Revenues and Expenses

- 1. \$113,575 was recorded as revenue for Sale of Products, an increase compared with \$46,497 recorded sales for December 2009.
- 2. \$468 was recorded as Net Earnings.

AGRICULTURAL REVOLVING LOAN FUND Comparative Balance Sheet January 31, 2010

<u>ASSETS</u>	January 2010	December 2009	<u>LIABILITIES</u>	January 2010	December 2009
Current Assets			Short Term Liabilities		
Cash	\$ 5,682,893	\$ 5,578,416	Warrants Outstanding	121,090	17,534
Receivables			Accounts Payable	266	3,447
ARLF Loans	10,311,928	10,346,211	Accrued Payables	105,462	105,462
Land Sale Contracts	1,519,206	1,521,427	Accrued Vacation Leave	35,585	35,585
Notes Receivable	79,802	84,697	Trust Account		-
Judgments	123,800	123,800			
Accrued Interest -1-	87,394	87,394	Total Short Term Liabilities	262,403	162,027
Accrued Penalties -1-	789	789			
Leases/Accounts Receiva -1-	-	-	Due to Other Funds		
Protection of Collateral	-	-	Due to General Fund -4-	(1,044,421)	(1,044,421
Less Allowances:			Allow for AFC stock -4-	1,044,421	1,044,42
Doubtful Accounts -2-	(123,794)	(123,794)	Due to School Fund -4-	-	-
Net Receivables	11,999,125	12,040,523			
		, ,	Total Due to Other Funds	-	-
Outstanding Loan Warrants	76,691	9,316			
Repossessed Inventory	29,000	29,000			
			Long Term Liabilities		
Total Current Assets	17,787,709	17,657,255	Accrued Pension Adjustment	0	(
			Total Long Term Liabilities	0	(
Due from Other Funds			TOTAL LIABILITIES	262,403	162,027
Due from GF (Court System)	-	-		·	·
Due from Mental Health	<u> </u>				
Total Due from Other Funds	-	-	FUND EQUITY		
Other Assets			Fund Equity, Beginning -5-	20,065,643	20,065,643
Investments: -3-			Current Year Earnings (Loss)	1,777,028	1,746,949
Alaska Farmers Coop	2,787,153	2,787,153	<u> </u>		
Mat Maid	871,227	871,227			
Repossessed Property	1,299,075	1,299,075	TOTAL FUND EQUITY	21,842,671	21,812,592
Less Accum. Deprec	(640,091)	(640,091)			, ,,
Other Assets	0	0			
Net Other Assets	4,317,364	4,317,364	TOTAL LIADULTIFO 6		
TOTAL ASSETS	\$22,105,073	\$21,974,619	TOTAL LIABILITIES & FUND EQUITY	\$22,105,073	\$21,974,619

^{1.} Adjustments to Accrued Interest, Accrued Penalties, and Leases Receivable are posted only on June 30

^{2.} The Allowance for Doubtful Accounts applies only to the principal balance.

^{3.} Adjustments to record changes in Mat Maid's equity are posted on June 30.

Includes amounts due to other funds from: a) outstanding land sale contracts on repossessed property; and b) preferred stock issued to ARLF for ARLF and General Fund loans.

After close of FY09, equity account adjusted by Department of Administration for compensated absences.

AGRICULTURAL REVOLVING LOAN FUND

Statement of Revenues, Expenses, and Changes in Fund Equity For Month ended January 31, 2010

		January	Y	Fiscal ear to Date
Operating Revenues				
Interest Income	\$	45,094		345,782
Services (legal, clerical, loan fees, sale products)		150		650
Late Payment Penalties		135		3,229
Rents, including leasehold credits		1,400		17,926
CRP Revenue		-		-
Uncollectible Amounts Recovered		-		-
Recovery of Expenses		-		-
Fines & Forfeitures		-		-
Transfers in from Other Funds		-		-
Sale of Assets		-		-
Total Operating Revenues	\$	46,779	\$	367,588
Operating Expenses:				
Personal Services		13,374		86,154
Travel		871		2,489
Contractual Services		712		68,681
Commodities		2,211		2,830
Total Operating Expenses	\$	17,168	\$	160,154
Total Operating Expenses	Ψ	17,100	Ψ	100,134
Net Operating Income (Loss)	\$	29,611	\$	207,434
Non-Operating Income (Expenses):				
MMM&S Revenues		122,743		609,156
Mt. McKinley Meat & Sausage Plant		(122,275)		(696,312)
Mt. McKinley Meat & Sausage Plant Net Income (loss)	\$	468	\$	(87,156)
Income (Loss) Investment in Mat Maid		-		1,531,750
Income (Loss) Sale of Fixed Assets		-		125,000
Bad Debt Expense		-		-
Depreciation Expense		-		-
Total Non-Operating Income / (Expenses)	\$	468	\$	1,569,594
Current Period Earnings (Loss)	\$	30,079	\$	1,777,028
Fund Equity, June 30, 2009				20,065,643
Fund Equity, January 31, 2010				21,842,671

Mt McKinley Meat and Sausage AGRICULTURAL REVOLVING LOAN FUND Statement of Revenues and Expenses

For Month ended January 31, 2010

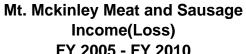
			Fiscal			
	_	January	Year-to-Date			
Revenues:						
Services		\$ 5,222	\$	87,432		
Sale of Products		113,575		498,458		
Freight	_	3,946		23,265		
Tota	I Revenues	\$ 122,743	\$	609,156		
Expenses:						
Personal Services		\$ 25,015	\$	161,297		
Travel		-		-		
Contractual Services		18,665		98,839		
Commodities	_	78,595		436,175		
Tota	al Expenses	\$ 122,275	\$	696,312		
Net Earnings / (Loss)	_	\$ 468	\$	(87,156)		

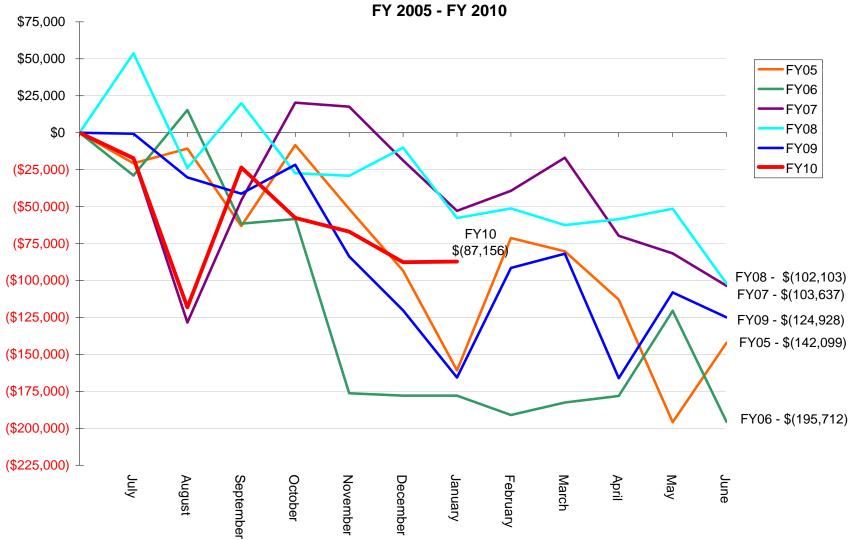
AGRICULTURAL REVOLVING LOAN FUND Loan Activity Report / Undistributed Warrants As of February 12, 2010 - FY 10

			Date	Note	Amount	Warrants		Available	Amount Distributed	Undistributed
Borrower	LO	Loan #	Approved	Date	Approved	Issued	#	Balance	to Borrower	Warrants
Brost	1	F-5180	7/9/2009	7/15/2009	530,000.00	462,922.08	2	67,077.92	462,922.08	0.00
Hoover	1	F-5182	7/9/2009	7/15/2009	319,000.00	319,000.00	3	0.00	319,000.00	0.00
Debenham	1	F-5181	7/9/2009	7/15/2009	630,000.00	630,000.00	3	0.00	630,000.00	0.00
Miller	1	S-5442	7/9/2009	7/15/2009	60,000.00	60,000.00	3	0.00	60,000.00	0.00
Miller	1	C-5254	7/9/2009	7/15/2009	75,000.00	75,000.00	3	0.00	75,000.00	0.00
Dubois	1	S-5441	7/9/2009		8,000.00			0.00		0.00
Amberg	1	F-5183	8/6/2009	8/15/2009	130,000.00	130,000.00	3	0.00	130,000.00	0.00
Amberg	1	C-5255	8/6/2009	8/15/2009	40,000.00			40,000.00		0.00
East	1	F-5184	8/6/2009	8/15/2009	135,000.00	135,000.00	13	0.00	135,000.00	0.00
Carlson	1	F-5185	1015/2009	11/1/2009	300,000.00	272,677.90	2	27,322.10	272,677.90	0.00
P&M Garden Services	1	F-5186	10/15/2009	11/20/2009	400,000.00	400,000.00	2	0.00	400,000.00	0.00
Sutton	1	F-5187	11/12/2009	11/30/2009	105,000.00	105,000.00	4	0.00	105,000.00	0.00
Simineo	1	F-5188	1/21/2010	2/1/2010	235,000.00	235,000.00	3	0.00	235,000.00	0.00
Roushar	1	F-5189	1/21/2010	2/1/2010	56,000.00	56,000.00	1	0.00	56,000.00	0.00
Agricultural Investors	1	F-5190	1/21/2010	2/15/2010	186,500.00			186,500.00		
								0.00		0.00
				TOTALS	\$3,209,500.00	\$2,880,599.98	42	\$320,900.02	\$2,880,599.98	\$0.00

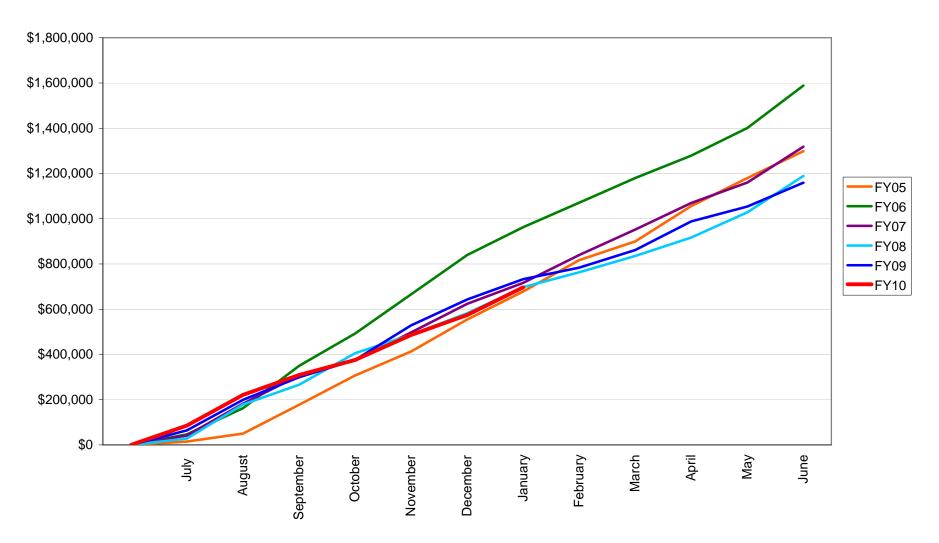
AGRICULTURAL REVOLVING LOAN FUND Loan Activity Report / Undistributed Warrants As of February 12, 2010 - FY 09

Borrower	LO	Loan #	Date Approved	Note Date	Amount Approved	Warrants Issued	#	Available Balance	Amount Distributed to Borrower	Undistributed Warrants
Looney	1	C-5246	10/9/2008	10/15/2008	16,800.00	16,800.00	1	0.00	16,800.00	0.00
Debenham & Rita, LLC.	1	F-5171	11/13/2008	12/1/2008	625,000.00	625,000.00	3	0.00	625,000.00	0.00
Scott	1	C-5248	11/13/2008	4/15/2009	36,000.00	36,000.00	4	0.00	36,000.00	0.00
Valley Dairy, Inc.	3	S-5432	11/13/2008	12/10/2008	200,000.00	200,000.00	12	0.00	200,000.00	0.00
Valley Dairy, Inc.	3	F-5172	11/13/2008	12/10/2008	430,000.00	430,000.00	19	0.00	430,000.00	0.00
AK Chip Co, LLC.	1	S- 5434	1/22/2009	3/1/2009	50,000.00	50,000.00	9	0.00	50,000.00	0.00
AK Chip Co, LLC.	1	P- 1004	1/22/2009	3/1/2009	250,000.00	250,000.00	7	0.00	250,000.00	0.00
Hawks Farm Garden, Inc	1	S-5433	2/26/2009	3/1/2009	50,000.00	25,230.00	2	0.00	25,230.00	0.00
Church Living Word, Inc.	1	C-5247	2/26/2009	3/1/2009	25,000.00	25,000.00	1	0.00	25,000.00	0.00
Byers	1	S-5435	2/26/2009	4/15/2009	50,000.00	43,191.95	3	6,808.05	43,191.95	0.00
Butte Farms, Inc.	1	C-5251	4/9/2009	4/15/2009	11,000.00	11,000.00	2	0.00	11,000.00	0.00
Butte Farms, Inc.	1	S-5437	4/9/2009	4/15/2009	95,000.00	95,000.00	1	0.00	95,000.00	0.00
Butte Farms, Inc.	1	P-1005	4/9/2009	10/1/2009	150,000.00					0.00
Gattis	1	C-5252	4/9/2009	4/20/2009	90,000.00	90,000.00	2	0.00	90,000.00	0.00
Gattis	1	F-5174	4/9/2009	4/20/2009	167,000.00	167,000.00	2	0.00	167,000.00	0.00
Gattis	1	F-5175	4/9/2009	4/20/2009	463,000.00	463,000.00	3	0.00	463,000.00	0.00
Gattis	1	S-5438	4/9/2009	4/20/2009	50,000.00	50,000.00	1	0.00	50,000.00	0.00
Gold Nugget Farms, Inc.	1	C-5249	4/9/2009	4/15/2009	30,000.00	30,000.00	1	0.00	30,000.00	0.00
Gold Nugget Farms, Inc.	1	S-5436	4/9/2009	4/15/2009	175,000.00	175,000.00	2	0.00	175,000.00	0.00
Gold Nugget Farms, Inc.	1	C-5250	4/9/2009	4/15/2009	16,000.00	16,000.00	1	0.00	16,000.00	0.00
Hawks Farm Garden, Inc	1	F-5173	4/9/2009	5/1/2009	155,000.00	155,000.00	3	0.00	155,000.00	0.00
Williams	1	F-5176	5/28/2009	6/15/2009	205,000.00	205,000.00	2	0.00	205,000.00	0.00
R&B Wrigley Partners	1	S-5439	5/28/2009	6/1/2009	40,000.00	40,000.00	1	0.00	40,000.00	0.00
Skidmore	1	F-5177	5/28/2009	6/15/2009	118,000.00	118,000.00	3	0.00	118,000.00	0.00
Skidmore	1	C-5253	5/28/2009	6/15/2009	9,000.00	9,000.00	2	0.00	9,000.00	0.00
Holland	1	F-5178	5/28/2009	6/15/2009	347,000.00	347,000.00	3	0.00	347,000.00	0.00
Hobbs	1	F-5179	5/28/2009	6/15/2009	510,000.00	510,000.00	5	0.00	510,000.00	0.00
Elsberry	3	S-5440	6/16/2009	6/25/2009	30,000.00	30,000.00	3	0.00	30,000.00	0.00
				TOTALS	\$4,393,800.00	\$4,212,221.95	98	\$6,808.05	\$4,212,221.95	\$0.00

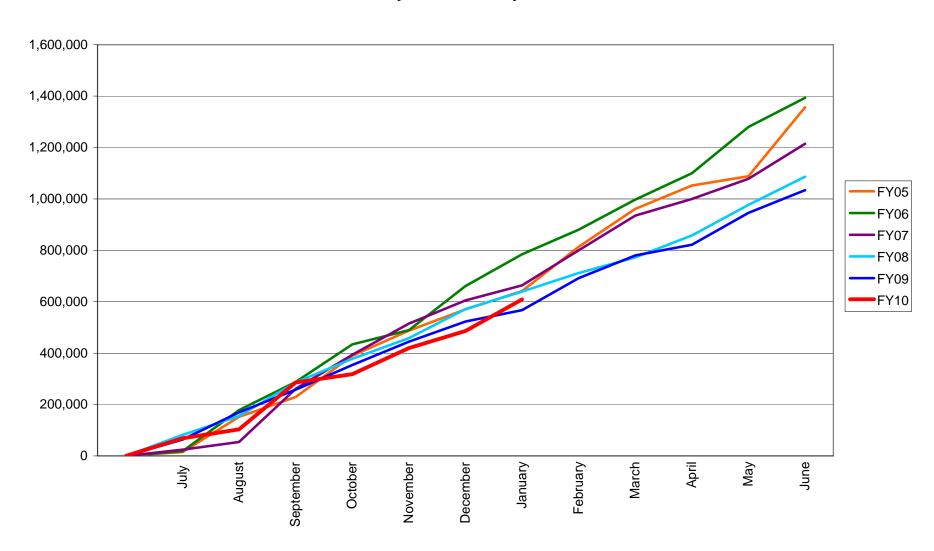




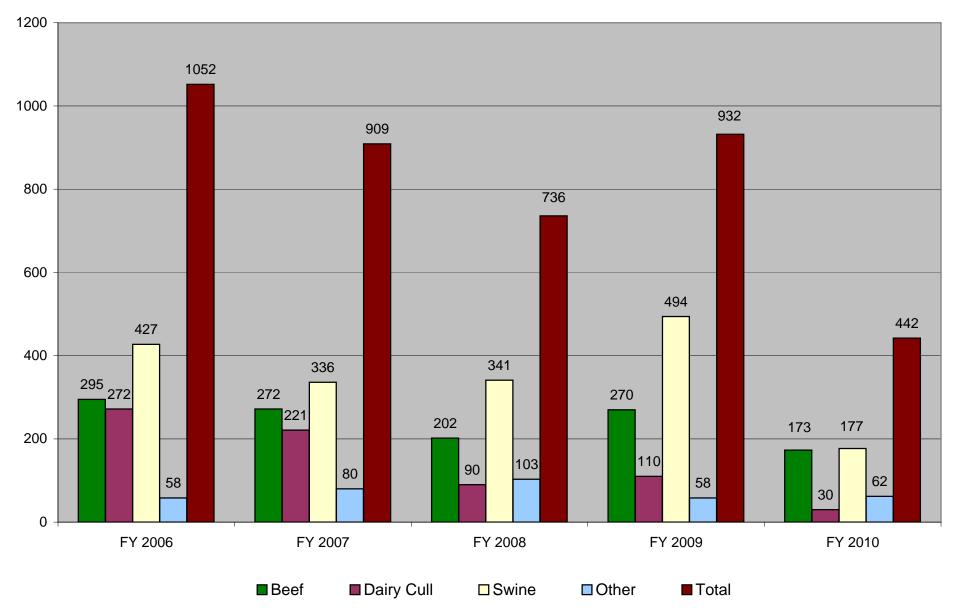
Mt McKinley Meat and Sausage Cummulative Expenses July 2004 - January 2010



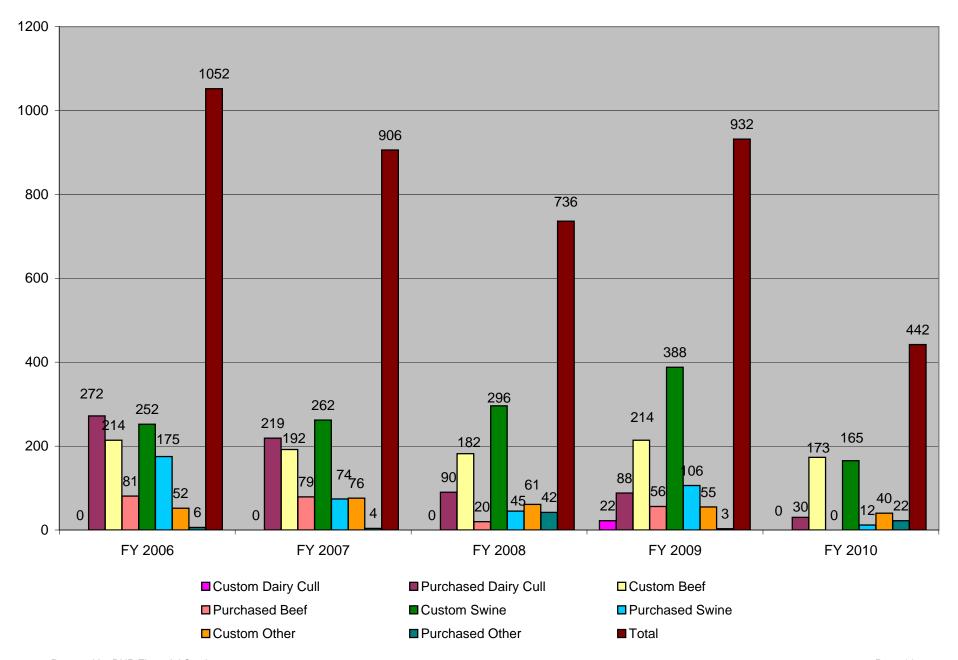
Mt Mckinley Meat and Sausage Revenue Trend July 2004 - January 2010



MMM&S Slaughter Statistics by Fiscal Year and Type As of January 31, 2010 - FY10



MMM&S Custom and Purchased Statistics by Fiscal Year As of January 01, 2010 - FY10



AGRICULTURAL REVOLVING LOAN FUND Real and Personal Property Inventory

January 31, 2009

Accum Liabilities

Lease Information

AMTA: Agriculture Marketing Transaction Act FS: Fee Simple RFP: Request for Proposal

Fair Market Value at Repossession

Date

Former Borrower/

Fair Market Value

Tornier Borrower/			Date		i ali iviai ket value a	it itcpossession		Accum	Liabilities		Lease IIII	Officialion					i ali ivia	KEL VAIUE	
Prospective New Owner	LO Locatio	n Acres	Placed in Service	Land	Buildings	Mach / Equip	Total Value	Dep. 6/30/2009	Amt Owed 6/30/04 To	Amount	Lessee	Lease #	Exp Date	Inspect Date	Remarks	YR Method	Land	Improve- ments	Total Value
Repossessed Inventory (account # 10626)				·															
UNENCUMBERED ASSETS																			
Thompson, Kenai Spur Hwy	3 Kenai	7	6/3/89	29,000.00			29,000.00							Jul-09	Future Disposal	05 Min Bid	\$19,500	NONE	\$19,500
Total Repossessed Inventory			-	29,000.00		_	29,000.00									_	19,500	_	19,500
Repossessed Property (Account #10860 and Accum Depr #10862)																			
UNENCUMBERED ASSETS																			
Feed Mill, Tract A-1 (10860)	3 Palmer	3	4/1/84	129,120.00	14,040.00	14,400.00	157,560.00							Jan-10	ARLF OTC #09-01	09 Min Bid	\$975,000		\$975,000
ASSETS with ASSOCIATED PERMITS																			
Mt. McKinley Meat	3 Palmer	4	12/1/86	42,000.00	595,592.00	5,363.00	642,955.00	415,380.00						Jan-10	No planned disposal	05 Appr		1,200,000	1,200,000
LONG TERM LEASES																			
Alaska Farm Coop	3 Delta	20	9/3/93	94,080.00			94,080.00			0.50 /Yr	AK Farm Coo	p LSE-021	6/30/18	Apr-09	FS; Hanson Rd/98% own	05 Est	\$30,000	\$777,680	\$807,680
Alaska Farm Coop	3 Delta	1	9/3/93	74,480.00			74,480.00			0.50 /Yr	AK Farm Coo	p LSE-022	6/30/18	Apr-09	FS; Delta/98% ownrshp	05 Est	40,000	36,000	76,000
Mertz Dairy, (Knopp)	3 Delta	102	7/24/91	15,150.00	304,850.00		320,000.00	219,026.00)	1,400.00 /Mc	Knopp	40005	6/1/11	Oct-09	Lse Exp 7/2010	09 Est	110,000	310,000	420,000
Sub-total Long Term Leases	1			\$183,710.00	\$304,850.00	\$0.00	\$488,560.00	\$219,026.00	\$0.00	,					·	<u> </u>	\$180,000	\$1,123,680	\$1,303,680
LAND OWNED BY OTHER STATE AGENCIES - REVENUE RIGHTS ONLY	,																		
Umnak Slaughter Fac	1 Umnak I	s 6,598	1/1/07		10,000.00		10,000.00	5,685.00		3,926.00 /Yr	BPR & ANM	20043	12/31/31		Land owned by DOT, Bldg owned by ARLF	05 Est		50,000.00	50,000.00
Total - Repossessed Property				354,830.00	924,482.00	19,763.00	1,299,075.00	640,091.00)		•						1,155,000	2,373,680	3,528,680
GRAND TOTAL			=	\$383,830.00	\$924,482.00	\$19,763.00	\$1,328,075.00	\$640,091.00	<u>)</u>								\$1,174,500	\$2,373,680	\$3,548,180

Prepared by DNR Financial Section Page 12

LEGEND
FCP: Farm Conservation Plan
CRP: Conservation Recovery Program

Subsidiary Ledger ARLF - Machinery, Equipment, and Building Inventory January 31, 2010

ASSETS with ASSOCIATED PERMITS, AGREEMENTS OR LEASES 10860

			Former	Date Acquired	Date Placed in	Booked FMV on Date Acquired		Accum Depr		
Item	LO	Qty	Owner	by ARLF	Service	Each Total		6/30/2009	Location	Remarks
Equipment, misc	3		Feed Mill, Tract A-1	01-Apr-84	01-Apr-84	14,400.00	14,400.00			Sale #09-01 OTC
Subtotal Mach & Equip							14,400.00			
Building	3	1	Feed Mill, Tract A-1	01-Apr-84	01-Apr-84	14,040.00	14,040.00			Sale #09-01 OTC
Subtotal Building							14,040.00			
Total Feed Mill, Tract A-1							<u>28,440.00</u>			

Mertz Dairy										
Subtotal Mach & Equip							0.00			
Building	3	1	Mertz	24-Jul-91	24-Jul-91	304,850.00	304,850.00	219,026.00		
Subtotal Building							304,850.00	219,026.00		
Total Mertz Dairy							304.850.00	219.026.00		
Total Wertz Dairy							304,030.00	219,020.00		
Mt McKinley Meats	1									
int mortiney meats										
Compressor	3	1	Mt. McKinley Meats	19-Aug-97	01-Oct-97	5,363.00	5,363.00	5,363.00		
Subtotal Mach & Equip		† - ·				5,555.55	5,363.00	5,363.00		
-							,	,		
Building	3	1	Mt. McKinley Meats	01-Dec-86	01-Dec-86	326,600.00	326,600.00	288,094.00		
Boiler upgrade	3	1	Mt. McKinley Meats	01-May-97	01-Oct-97	15,000.00	15,000.00	7,200.00		
Boiler upgrade	3	1	Mt. McKinley Meats	25-Aug-97	01-Oct-97	41,236.40	41,236.40	19,793.46		
Boiler upgrade	3	1	Mt. McKinley Meats	01-Nov-97	01-Feb-98	48,931.70	48,931.70	23,487.27		
Boiler upgrade	3	1	Mt. McKinley Meats	01-Feb-98	01-Feb-98	8,849.90	8,849.90	4,248.00		
Boiler upgrade	3	1	Mt. McKinley Meats	30-Jun-03	30-Jun-03	4,974.00	4,974.00	1,193.96		
Roof	3	1	Mt. McKinley Meats	30-Sep-98	01-Oct-98	150,000.00	150,000.00	66,000.00		
Subtotal Building							595,592.00	410,017.00		
Total Mt. McKinley Meats							600,955.00	415,380.00		
Total Wit. Micrailley Meats							000,933.00	413,300.00		
Umnak Slaughter Facility				I	1		1		1	
onniak olaugitter i aciity										
Building	1	1	Umnak Slghtr Fac.	01-Mar-95	01-Mar-95	10,000.00	10,000.00	5,685.00		
Subtotal Building						,	10,000.00	5,685.00		
•			l l		u.	l .		,	l .	
Total Umnak Slaughter Facility							10,000.00	<u>5,685.00</u>		

Total Accumulated Depreciation 640,091