AGRICULTURAL REVOLVING LOAN FUND

Notes to Financial Statements for February 2011 - FY11

Statement of Revenues, Expenses, and Changes in Fund Equity

- 1. \$46,365 was recorded as Interest Income. For comparison, January 2011 Interest Income was \$36,541. Total Interest Income for July 2011 through February 2011 is \$419,587.
- 2. \$31,443 was recorded as ARLF operating expenses of which \$14,906 was for Personal Services expense. Contractual Services included \$5,444 paid through RSA for legal services and \$8,814 paid through RSA for accounting support for December 2010 and January 2011.
- 3. Net Operating Income was \$19,194. \$21,181 was recorded as Mt. McKinley Meat and Sausage Plant loss for the period (Non-Operating Activity) thus resulting in \$1,987 loss for the month of February 2011.

Comparative Balance Sheet

- 1. \$4,815,983 was ARLF Cash balance. \$136,902 of loan warrants were outstanding.
- 2. \$12,023,013 was ARLF Loans Receivable account balance.

Mt. McKinley Meat and Sausage Plant Statement of Revenues and Expenses

- 1. \$74,150 was recorded as revenue for Sale of Products.
- 3. Fiscal Year-to-Date Loss is \$54,012.

AGRICULTURAL REVOLVING LOAN FUND

Statement of Revenues, Expenses, and Changes in Fund Equity For Month ended February 28, 2011

	February	Fiscal Year to Date
Operating Revenues		
Interest Income	\$ 46,365	\$ 419,587
Services (legal, clerical, loan fees, sale products)	200	300
Late Payment Penalties	146	8,109
Rents, including leasehold credits	3,926	15,126
CRP Revenue	-	-
Uncollectible Amounts Recovered	-	-
Recovery of Expenses	-	-
Fines & Forfeitures	-	-
Transfers in from Other Funds	-	-
Sale of Assets		-
Total Operating Revenues	50,637	443,122
Operating Expenses:		
Personal Services	14,906	103,988
Travel	652	4,268
Contractual Services	15,877	71,629
Commodities	8	842
Total Operating Expenses	31,443	180,727
Net Operating Income (Loss)	19,194	262,395
Non-Operating Income (Expenses):		
MMM&S Revenues	77,984	798,843
Mt. McKinley Meat & Sausage Plant	(99,165)	(852,855)
Mt. McKinley Meat & Sausage Plant Net Income (loss)	(21,181)	(54,012)
Income (Loss) Investment in Mat Maid	-	_
Income (Loss) Sale of Fixed Assets	-	_
Bad Debt Expense	-	-
Depreciation Expense		-
Total Non-Operating Income / (Expenses)	(21,181)	(54,012)
Current Period Earnings (Loss)	\$ (1,987)	\$ 208,383
Fund Equity, June 30, 2010		\$22,563,097
Fund Equity, February 28, 2011	:	\$22,771,480

AGRICULTURAL REVOLVING LOAN FUND Comparative Balance Sheet February 28, 2011

ASSETS	February 2011	January 2011	I IADII ITIES	February 2011	January 2011
ASSETS	2011	2011	<u>LIABILITIES</u>	2011	2011
Current Assets			Short Term Liabilities		
Cash	\$ 4,815,983	\$ 4,776,419	Warrants Outstanding	\$ 137,821	\$ 14,010
Receivables			Accounts Payable	2,702	3,010
ARLF Loans	12,023,013	12,076,340	Accrued Payables	126,623	126,623
Land Sale Contracts	1,482,686	1,484,308	Accrued Vacation Leave	29,422	29,422
Notes Receivable	70,149	70,149	Trust Account	306	306
Judgments	123,800	123,800			
Accrued Interest -1-	107,239	107,239	Total Short Term Liabilities	296,875	173,370
Accrued Penalties -1-	912	912			
Leases/Accounts Receiva -1-	-	-	Due to Other Funds		
Protection of Collateral	-	-	Due to General Fund -4	- (1,044,421)	(1,044,421)
Less Allowances:			Allow for AFC stock -4	- 1,044,421	1,044,421
Doubtful Accounts -2-	(123,781)	(123,781)	Due to School Fund -4		-
Net Receivables	13,684,019	13,738,968			
	, ,	, ,	Total Due to Other Funds	-	-
Outstanding Loan Warrants	136,902	0			
Repossessed Inventory	29,000	29,000			
			Long Term Liabilities		
Total Current Assets	18,665,904	18,544,388	Accrued Pension Adjustment		
			Total Long Term Liabilities	<u> </u>	-
Due from Other Funds			TOTAL LIABILITIES	296,875	173,370
Due from GF	-	-			
Due from Mental Health					
Total Due from Other Funds	-	-	FUND EQUITY		
Other Assets			Fund Equity, Beginning	22,563,097	22,563,097
Investments: -3-			Current Year Earnings (Loss)	208,383	210,371
Alaska Farmers Coop	2,787,153	2,787,153	3 , ,	· ·	· ·
Mat Maid	992,732	992,732			
Repossessed Property	1,299,075	1,299,075	TOTAL FUND EQUITY	22,771,480	22,773,468
Less Accum. Deprec Other Assets	(676,509)	(676,509)			
Net Other Assets	4,402,451	4,402,451			
TOTAL ASSETS	\$23,068,355	\$22,946,838	TOTAL LIABILITIES & FUND EQUITY	\$23,068,355	\$22,946,838

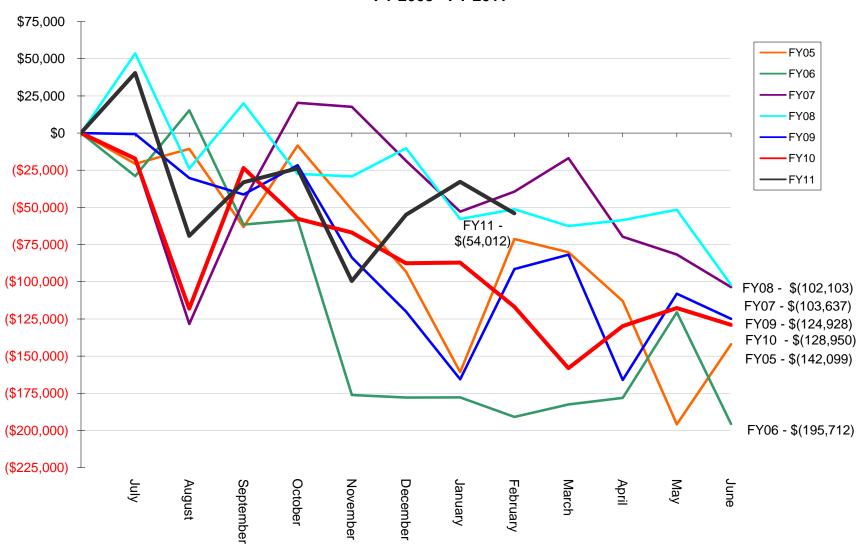
Footnotes:

- Adjustments to Accrued Interest, Accrued Penalties, and Leases Receivable are posted only on June 30.
- 2. The Allowance for Doubtful Accounts applies only to the principal balance.
- 3. Adjustments to record changes in Mat Maid's equity are posted only on June 30.
- Includes amounts due to other funds from: a) outstanding land sale contracts on repossessed property; and b) preferred stock issued to ARLF for ARLF and General Fund loans.

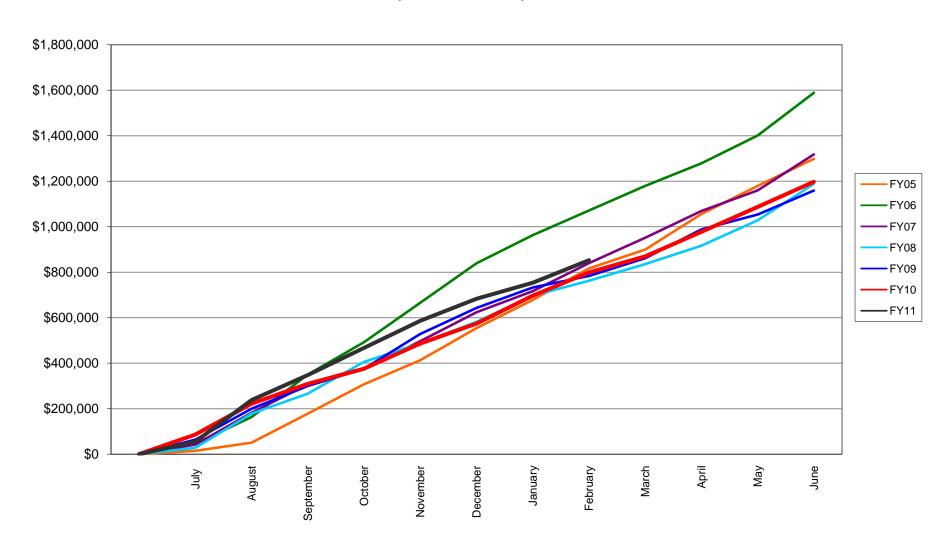
Mt McKinley Meat and Sausage AGRICULTURAL REVOLVING LOAN FUND Statement of Revenues and Expenses For Month ended February 28, 2011

				Fiscal			
		F	ebruary	Year-to-Date			
Revenues:							
Services		\$	3,108	\$ 86,297			
Sale of Products			74,150	706,773			
Freight			726	5,774			
	Total Revenues		77,984	798,843			
expenses:							
Personal Services			26,591	193,481			
Travel			-	-			
Contractual Services			13,392	84,231			
Commodities			59,182	575,144			
	Total Expenses		99,165	852,855			
Net Earnings / (Loss)		\$	(21,181)	\$ (54,012)			

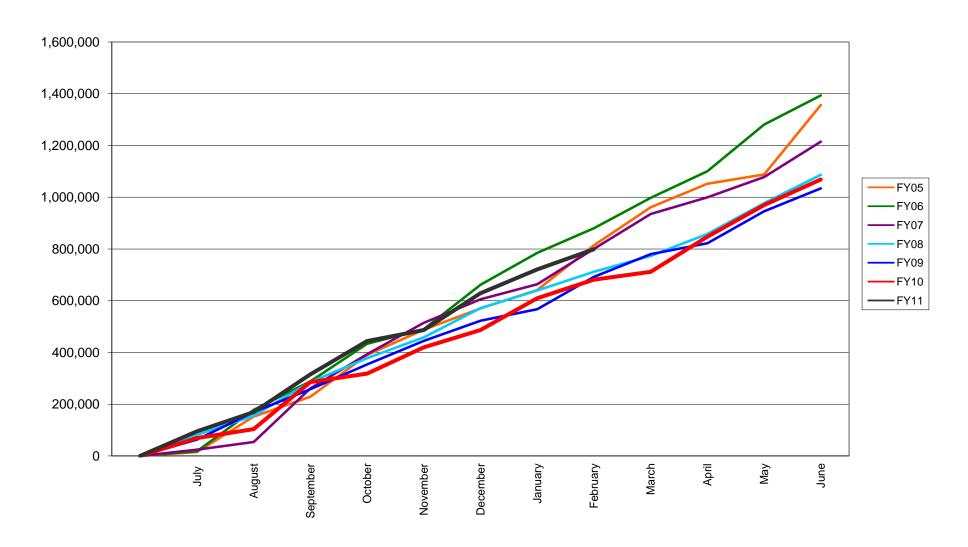
Mt. Mckinley Meat and Sausage Income(Loss) FY 2005 - FY 2011



Mt McKinley Meat and Sausage Cumulative Expenses July 2004 - February 2011



Mt Mckinley Meat and Sausage Revenue Trend July 2004 - February 2011



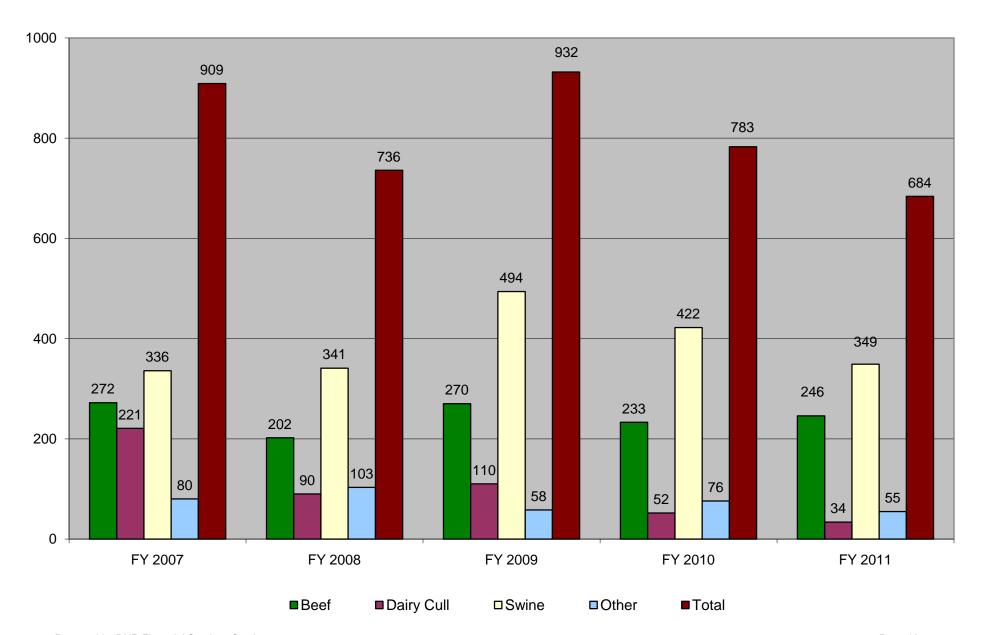
AGRICULTURAL REVOLVING LOAN FUND Loan Activity Report / Undistributed Warrants As of March 21, 2011 - FY 11

			Date	Note	Amount	Warrants		Available	Amount Distributed	Undistributed
Borrower	LO	Loan #	Approved	Date	Approved	Issued	#	Balance	to Borrower	Warrants
Wrigley Farms, LLC	1	C-5259	7/8/2010	9/15/2010	200,000.00	176,144.10	4	23,855.90	176,144.10	0.00
Trowbridge	1	F-5197	7/8/2010	7/15/2010	165,000.00	165,000.00	4	0.00	165,000.00	0.00
Longbrake	1	F-5198	7/8/2010	7/15/2010	639,750.00	639,750.00	4	0.00	639,750.00	0.00
Longbrake	1	F-5199	7/8/2010	7/15/2010	125,000.00	125,000.00	2	0.00	125,000.00	0.00
Longbrake	1	C-5258	7/8/2010	7/15/2010	55,000.00	55,000.00	2	0.00	55,000.00	0.00
Hecker	1	F-5200	8/25/2010	9/1/2010	411,000.00	411,000.00	8	0.00	411,000.00	0.00
Hawks Farm & Garden Center, Inc	1	S-5452	2/22/2011	2/28/2011	70,000.00	25,277.50	2	44,722.50	25,277.50	0.00
Skidmore	1	F-5201	2/22/2011	3/1/2011	45,000.00	21,281.75	3	23,718.25	21,281.75	0.00
Skidmore	1	C-5260	2/22/2011	3/1/2011	12,000.00	0.00		12,000.00	0.00	0.00
Alaska Chip Co., LLC	1	S-5453	2/22/2011	3/15/2011	40,000.00	17,645.22	3	22,354.78	225.40	17,419.82
								0.00		0.00
		l		TOTALS	\$1,762,750.00	\$1,636,098.57	32	\$126,651.43	\$1,618,678.75	\$17,419.82
						_	•			

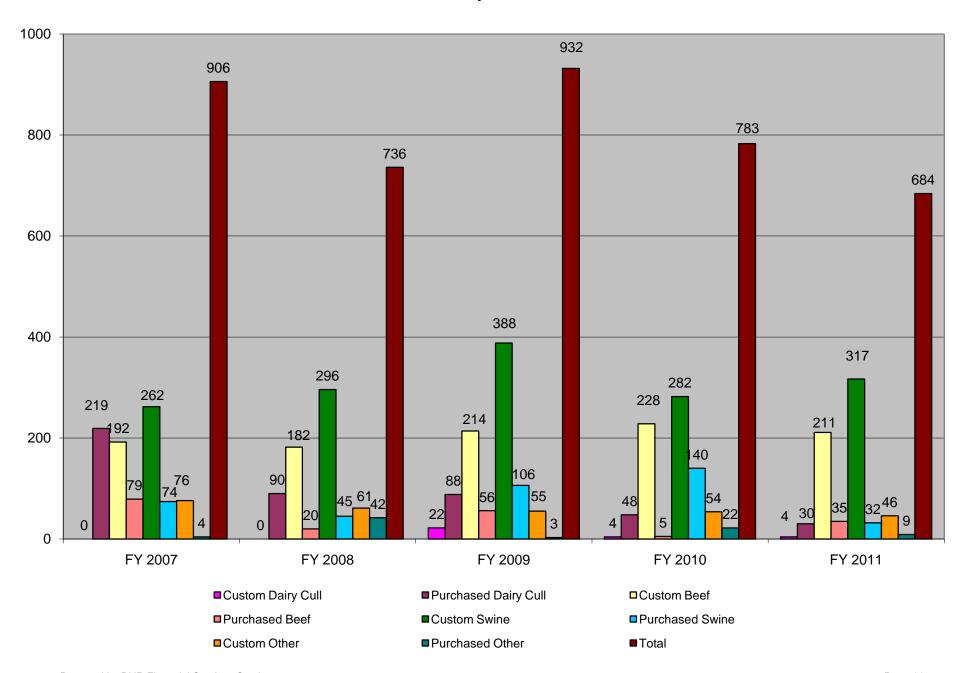
AGRICULTURAL REVOLVING LOAN FUND Loan Activity Report / Undistributed Warrants As of March 21, 2011 - FY 10

Borrower		Loan #	Date Approved	Note Date	Amount Approved	Warrants Issued	#	Available Balance	Amount Distributed to Borrower	Undistributed Warrants
Brost	1	F-5180	7/9/2009	7/15/2009	530,000.00	462,922.08	2	0.00	462,922.08	0.00
Hoover	1	F-5182	7/9/2009	7/15/2009	319,000.00	319,000.00	3	0.00	319,000.00	0.00
Debenham & Rita, LLC	1	F-5181	7/9/2009	7/15/2009	630,000.00	630,000.00	3	0.00	630,000.00	0.00
Miller	3	S-5442	7/9/2009	7/15/2009	60,000.00	60,000.00	3	0.00	60,000.00	0.00
Miller	3	C-5254	7/9/2009	7/15/2009	75,000.00	75,000.00	3	0.00	75,000.00	0.00
Dubois	1	S-5441	7/9/2009		8,000.00			0.00		0.00
Amberg	1	F-5183	8/6/2009	8/15/2009	130,000.00	130,000.00	3	0.00	130,000.00	0.00
Amberg	1	C-5255	8/6/2009	8/15/2009	40,000.00	40,000.00	1	0.00	40,000.00	0.00
East	1	F-5184	8/6/2009	8/15/2009	135,000.00	135,000.00	13	0.00	135,000.00	0.00
Carlson	1	F-5185	1015/2009	11/1/2009	300,000.00	300,000.00	6	0.00	300,000.00	0.00
P&M Garden, Inc.	1	F-5186	10/15/2009	11/20/2009	400,000.00	400,000.00	2	0.00	400,000.00	0.00
Sutton	1	F-5187	11/12/2009	11/30/2009	105,000.00	105,000.00	4	0.00	105,000.00	0.00
Simineo	1	F-5188	1/21/2010	2/1/2010	235,000.00	235,000.00	3	0.00	235,000.00	0.00
Roushar	1	F-5189	1/21/2010	2/1/2010	56,000.00	56,000.00	1	0.00	56,000.00	0.00
Ag Investors, LLC	1	F-5190	1/21/2010	2/15/2010	186,500.00	186,500.00	22	0.00	186,500.00	0.00
Miller	3	C-5257	1/21/2010	3/24/2010	150,000.00	150,000.00	5	0.00	150,000.00	0.00
Hoover	1	C-5256	3/4/2010	3/15/2010	55,650.00	55,650.00	9	0.00	55,650.00	0.00
Hawks, Inc.	1	S-5443	3/4/2010	3/15/2010	50,000.00	27,230.00	3	0.00	27,230.00	0.00
Warbelow-Tack	1	F-5191	3/4/2010	3/15/2010	113,000.00	113,000.00	4	0.00	113,000.00	0.00
The Plant Kingdom, Inc.	1	F-5192	3/4/2010	3/15/2010	125,000.00	125,000.00	3	0.00	125,000.00	0.00
East	1	F-5193	3/4/2010	3/15/2010	180,000.00	180,000.00	12	0.00	180,000.00	0.00
East	1	P-1006	3/4/2010	3/15/2010	27,500.00	27,500.00	1	0.00	27,500.00	0.00
Byers	3	S-5445	3/4/2010	3/4/2010	25,000.00	25,000.00	2	0.00	25,000.00	0.00
Valley Dairy, Inc.	3	S-5444	3/4/2010	3/15/2010	200,000.00	200,000.00	6	0.00	200,000.00	0.00
Ag Investors, LLC	3	S-5446	3/4/2010	3/10/2010	50,000.00	50,000.00	1	0.00	50,000.00	0.00
Miller	3	F-5194	4/5/2010	4/20/2010	240,000.00	232,123.63	11	7,876.37	232,123.63	0.00
Wrigley Farms, Inc.	1	S-5447	4/5/2010	5/1/2010	40,000.00	40,000.00	1	0.00	40,000.00	0.00
Van Wyhe	1	F-5196	4/5/2010	4/15/2010	350,000.00	350,000.00	3	0.00	350,000.00	0.00
Wrigley Farms, Inc.	1	F-5195	4/5/2010	4/15/2010	460,000.00	460,000.00	4	0.00	460,000.00	0.00
Alaska Chip Co., LLC	1	S-5448	4/5/2010	4/15/2010	60,000.00	42,764.06	6	17,235.94	42,764.06	0.00
Brost	1	S-5451	5/15/2010	5/3/2010	105,000.00	70,219.98	3	0.00	70,219.98	0.00
Gold Nugget Farms, Inc.	1	S-5449	5/10/2010	5/3/2010	175,000.00	175,000.00	2	0.00	175,000.00	0.00
Butte Farms, Inc.	1	S-5450	5/1/2010	5/3/2010	95,000.00	95,000.00	1	0.00	95,000.00	0.00
								0.00		0.00
		<u>I</u>		TOTALS	\$5,710,650.00	\$5,552,909.75	146	\$25,112.31	\$5,552,909.75	\$0.00

MMM&S Slaughter Statistics by Fiscal Year and Type As of February 28, 2011 - FY11



MMM&S Custom and Purchased Statistics by Fiscal Year As of February 28, 2011 - FY11



AGRICULTURAL REVOLVING LOAN FUND **Real and Personal Property Inventory** 28-Feb-11

Former Borrower/	Date Fair Market Value at R							Accum	Liabilities		Lease	Information						Fair Market Value		
Prospective New Owner	LO Locatio		Placed	Land	Buildings	Mach / Equip	Total Value	Dep. 6/30/2010	Amt Owed 6/30/04 To	A			Exp Date	Inspect Date	Remarks	YR	Method	Land	Improve-	Total Value
New Owner	LO Locatio	n Acres	in Service	Land	Buildings	Equip	value	6/30/2010	6/30/04 10	Amount	Lessee	Lease #	Date	Date	Kemarks	ΥK	wethod	Land	ments	value
Repossessed Inventory (account #	[‡] 10626)																			
UNENCUMBERED ASSETS																				
Thompson, Kenai Spur Hwy	3 Kenai	7	6/3/89	29,000.00			29,000.00							Jul-10	ARLF Sale OTC #11-01	11	Sale price	\$14,000	NONE	\$14,000
Total Repossessed Inventory				29,000.00		=	29,000.00										=	14,000		14,000
Repossessed Property (Account #	10860 and	Accum D	epr # 1086	2)																
UNENCUMBERED ASSETS																				
Feed Mill, Tract A-1 (10860)	3 Palmer	3	4/1/84	129,120.00	14,040.00	14,400.00	157,560.00							Dec-10	ARLF OTC #09-01	09	Min Bid	\$975,000		\$975,000
ASSETS with ASSOCIATED PER	RMITS																			
Mt. McKinley Meat	3 Palmer	4	12/1/86	42,000.00	595,592.00	5,363.00	642,955.00	439,203.00						Dec-10	No planned disposal	05	Appr		1,200,000	1,200,000
LONG TERM LEASES																				
Alaska Farm Coop	3 Delta	20	9/3/93	94,080.00			94,080.00			0.50	Yr AK Farm	(LSE-021	6/30/18	Apr-09	FS; Hanson Rd/98% ov	vr 05	Est	\$30,000	\$777,680	\$807,680
Alaska Farm Coop	3 Delta	1	9/3/93	74,480.00			74,480.00			0.50	/Yr AK Farm	(LSE-022	6/30/18	Apr-09	FS; Delta/98% ownrshp	05	Est	40,000	36,000	76,000
																\vdash				
Mertz Dairy, (Knopp)	3 Delta	102	7/24/91	15,150.00	304,850.00		320,000.00	231,220.00		1,400.00	/Ma Knopp	40005	6/1/11	Oct-09		09	Est	110,000	310,000	420,000
3.1	Long Term L				\$304,850.00	\$0.00			\$0.00	.,.50.00		.3000	2/	23000	4	30			\$1,123,680	
LAND OWNED BY OTHER STAT	•		NUE RIGH		ψου,ουο.ου	ψ0.00	ψ-100,000.00	Ψ201,220.00	ψ0.00									ψ100,000	Ψ1,123,000	ψ1,000,000
I III OMED DI OMENOTA	ACCINOIL														Land owned by DOT,					
Umnak Slaughter Fac	1 Umnak	ls 6,598	1/1/07		10,000.00		10,000.00	6,085.00		3,926.00	/Yr BPR & A	N 20043	12/31/31	Jul-99	Bldg owned by ARLF	05	Est		50,000.00	50,000.00
Total - Repossessed Property				354,830.00	924,482.00	19,763.00	1,299,075.00	676,509.00										1,155,000	2,373,680	3,528,680

\$383,830.00 \$924,482.00 \$19,763.00 \$1,328,075.00 \$676,509.00

 LEGEND
 AMTA:
 Agriculture Marketing Transaction Act

 FCP:
 Farm Conservation Plan
 FS:
 Fee Simple

 CRP:
 Conservation Recovery Program
 RFP:
 Request for Proposal

GRAND TOTAL

\$1,169,000 \$2,373,680 \$3,542,680

Subsidiary Ledger ARLF - Machinery, Equipment, and Building Inventory February 28, 2011

ASSETS with ASSOCIATED PERMITS, AGREEMENTS OR LEASES 10860

			Former	Date Acquired	Date Placed in	Booked on Date A	Accum Depr			
Item	LO	Qty	Owner	by ARLF	Service	Each	Total	6/30/2010	Location	Remarks
Equipment, misc	3		Feed Mill, Tract A-1	01-Apr-84	01-Apr-84	14,400.00	14,400.00			Sale #09-01 OTC
Subtotal Mach & Equip							14,400.00			
Building	3	1	Feed Mill, Tract A-1	01-Apr-84	01-Apr-84	14,040.00	14,040.00			Sale #09-01 OTC
Subtotal Building							14,040.00			
Total Feed Mill, Tract A-1	·						<u>28,440.00</u>		•	

Manta Daim.									
Mertz Dairy									
Subtotal Mach & Equip							0.00		
						00405000		004 000 00	
Building	3	1	Mertz	24-Jul-91	24-Jul-91	304,850.00	304,850.00	231,220.00	
Subtotal Building							304,850.00	231,220.00	
Total Mertz Dairy							304,850.00	231,220.00	
Mt McKinley Meats									
Compressor	3	1	Mt. McKinley Meats	19-Aug-97	01-Oct-97	5,363.00	5,363.00	5.363.00	
Subtotal Mach & Equip						.,	5,363.00	5,363.00	
4.7							,	,	
Building	3	1	Mt. McKinley Meats	01-Dec-86	01-Dec-86	326,600.00	326,600.00	301,158.00	
Boiler upgrade	3	1	Mt. McKinley Meats	01-May-97	01-Oct-97	15,000.00	15,000.00	7,800.00	
Boiler upgrade	3	1	Mt. McKinley Meats	25-Aug-97	01-Oct-97	41,236.40	41,236.40	21,442.91	
Boiler upgrade	3	1	Mt. McKinley Meats	01-Nov-97	01-Feb-98	48,931.70	48,931.70	25,444.54	
Boiler upgrade	3	1	Mt. McKinley Meats	01-Feb-98	01-Feb-98	8,849.90	8,849.90	4,601.99	
Boiler upgrade	3	1	Mt. McKinley Meats	30-Jun-03	30-Jun-03	4,974.00	4,974.00	1,392.92	
Roof	3	1	Mt. McKinley Meats	30-Sep-98	01-Oct-98	150,000.00	150,000.00	72,000.00	
Subtotal Building							595,592.00	433,840.00	
Total Mt. McKinley Meats							600,955.00	439,203.00	
•									
Umnak Slaughter Facility									
Building	1	1	Umnak Slghtr Fac.	01-Mar-95	01-Mar-95	10,000.00	10,000.00	6,085.00	
Subtotal Building			Ü			·	10,000.00	6,085.00	
Total Umnak Slaughter Facility							10.000.00	6.085.00	

Total Accumulated Depreciation 676,509 rounded