AGRICULTURAL REVOLVING LOAN FUND

Notes to Financial Statements for March, 2010 - FY10

Comparative Balance Sheet

1. \$73,968.27 was recorded in the Trust Account as an insurance claim payment for a borrower.

Statement of Revenues, Expenses, and Changes in Fund Equity

- 1. \$44,768 was recorded as Interest Income. For comparison, Fiscal Year 2009 March Interest Income was \$35,600.
- 2. \$14,611 was recorded as Personal Services expense.
- 3. \$13,853 was recorded as Contractual Services expense with \$12,322 being ARLF legal services paid through RSA.
- 4. Net Operating Income was \$15,178. \$41,294 was recorded as Mt. McKinley Meat and Sausage Plant loss (Non-Operating Activity) thus resulting in \$26,116 Current Period Loss.

Mt. McKinley Meat and Sausage Statement of Revenues and Expenses

- 1. \$23,093 was recorded as revenue for Sale of Products, a decrease compared with \$68,910 recorded sales for February 2010.
- 2. Total March Revenue of \$29,891 was the lowest for FY10. For comparison, \$42,158 was the lowest revenue for FY09 and was recorded in April 2009.
- 3. Fiscal Year-to-date Loss is \$158,154.

AGRICULTURAL REVOLVING LOAN FUND Comparative Balance Sheet March 31, 2010

		March		February			March	February
<u>ASSETS</u>	_	2010	_	2010	<u>LIABILITIES</u>	_	2010	2010
Current Assets					Short Term Liabilities			
Cash	\$	5,394,588	\$	5,624,398	Warrants Outstanding		18,719	141,420
Receivables					Accounts Payable		2,391	72
ARLF Loans		10,600,476		10,345,448	Accrued Payables		105,462	105,462
Land Sale Contracts		1,514,356		1,517,451	Accrued Vacation Leave		35,585	35,585
Notes Receivable		79,802		79,802	Trust Account	_	74,774	500
Judgments		123,800		123,800				
Accrued Interest	-1-	87,394		87,394	Total Short Term Liabilities		236,931	283,039
Accrued Penalties	-1-	789		789				
Leases/Accounts Receivabl	-1-	-		-	Due to Other Funds			
Protection of Collateral		-		-	Due to General Fund	-4-	(1,044,421)	(1,044,42
Less Allowances:					Allow for AFC stock	-4-	1,044,421	1,044,42
Doubtful Accounts	-2-	(123,794)		(123,794)	Due to School Fund	-4-	-	-
Net Receivables		12,282,822		12,030,890		-		
					Total Due to Other Funds		-	-
Outstanding Loan Warrants		18,000		112,346				
Repossessed Inventory		29,000		29,000				
,				· · · · · · · · · · · · · · · · · · ·	Long Term Liabilities			
Total Current Assets		17,724,411		17,796,634	Accrued Pension Adjustment		0	(
					Total Long Term Liabilities	_	0	
Due from Other Funds					TOTAL LIABILITIES	_	236,931	283,039
Due from GF (Court System)		-		-				
Due from Mental Health				-				
Total Due from Other Funds		-		-	FUND EQUITY			
Other Assets					Fund Equity, Beginning	-5-	20,065,643	20,065,643
nvestments:	-3-				Current Year Earnings (Loss)		1,739,201	1,765,31
Alaska Farmers Coop		2,787,153		2,787,153	J . ,	_		
Mat Maid		871,227		871,227				
Repossessed Property		1,299,075		1,299,075	TOTAL FUND EQUITY		21,804,844	21,830,959
Less Accum. Deprec		(640,091)		(640,091)		-		,
Other Assets		0		0				
Net Other Assets		4,317,364		4,317,364				
TOTAL ASSETS		\$22,041,775	9	522,113,998	TOTAL LIABILITIES & FUND EQUITY		\$22,041,775	\$22,113,998

Footnotes:

- 1. Adjustments to Accrued Interest, Accrued Penalties, and Leases Receivable are posted only on June 30.
- 2. The Allowance for Doubtful Accounts applies only to the principal balance.
- 3. Adjustments to record changes in Mat Maid's equity are posted only on June 30.
- Includes amounts due to other funds from: a) outstanding land sale contracts on repossessed property; and b) preferred stock issued to ARLF for ARLF and General Fund loans.
- 5. After close of FY09, equity account adjusted by Department of Administration for compensated absences.

AGRICULTURAL REVOLVING LOAN FUND

Statement of Revenues, Expenses, and Changes in Fund Equity For Month ended March 31, 2010

		March	Y	Fiscal ear to Date
Operating Revenues				
Interest Income	\$	44,768		432,030
Services (legal, clerical, loan fees, sale products)		300		1,350
Late Payment Penalties		-		3,350
Rents, including leasehold credits		1,400		20,726
CRP Revenue		-		-
Uncollectible Amounts Recovered		-		-
Recovery of Expenses		-		-
Fines & Forfeitures		-		-
Transfers in from Other Funds		-		-
Sale of Assets		-		-
Total Operating Revenues	\$	46,468	\$	457,456
Operating Expenses:				
Personal Services		14,611		114,373
Travel		1,348		3,837
Contractual Services		13,853		94,057
Commodities		1,478		4,583
Total Operating Expenses	\$	31,290	\$	216,851
Net Operating Income (Loss)	\$	15,178	\$	240,605
Non-Operating Income (Expenses):				
MMM&S Revenues		29,891		711,232
Mt. McKinley Meat & Sausage Plant		(71,185)		(869,386)
Mt. McKinley Meat & Sausage Plant Net Income (loss)	\$	(41,294)	\$	(158,154)
Income (Loss) Investment in Mat Maid	Ψ	(41,2/4)	Ψ	1,531,750
Income (Loss) Sale of Fixed Assets		_		125,000
Bad Debt Expense		_		123,000
Depreciation Expense		-		-
Total Non-Operating Income / (Expenses)	\$	(41,294)	\$	1,498,596
Current Period Earnings (Loss)	\$	(26,116)	4	1,739,201
Fund Equity, June 30, 2009	Ψ_	(20,110)	Ψ	20,065,643
Fund Equity, March 31, 2010		=		21,804,844

Mt McKinley Meat and Sausage AGRICULTURAL REVOLVING LOAN FUND

Statement of Revenues and Expenses

For Month ended March 31, 2010

			Fiscal				
		March	Year-to-Date				
Revenues:							
Services	\$	6,256	\$	95,965			
Sale of Products		23,093		590,462			
Freight		541		24,805			
Total Rev	venues \$	29,891	\$	711,232			
Expenses:							
Personal Services	\$	24,640	\$	210,951			
Travel		-		-			
Contractual Services		10,485		120,927			
Commodities		36,060		537,508			
Total Exp	penses \$	71,185	\$	869,386			
Net Earnings / (Loss)	\$	(41,294)	\$	(158,154)			

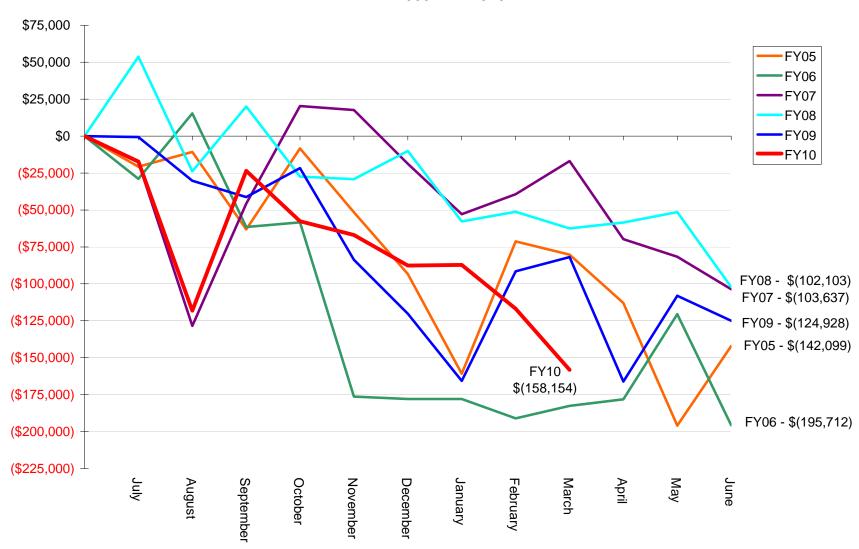
AGRICULTURAL REVOLVING LOAN FUND Loan Activity Report / Undistributed Warrants As of April 20, 2010 - FY 10

Borrower	LO	Loan #	Date Approved	Note Date	Amount Approved	Warrants Issued	#	Available Balance	Amount Distributed to Borrower	Undistributed Warrants
Brost	1	F-5180	7/9/2009	7/15/2009	530,000.00	462,922.08	2	67,077.92	462,922.08	0.00
Hoover	1	F-5182	7/9/2009	7/15/2009	319,000.00	319,000.00	3	0.00	319,000.00	0.00
Debenham	1	F-5181	7/9/2009	7/15/2009	630,000.00	630,000.00	3	0.00	630,000.00	0.00
Miller	3	S-5442	7/9/2009	7/15/2009	60,000.00	60,000.00	3	0.00	60,000.00	0.00
Miller	3	C-5254	7/9/2009	7/15/2009	75,000.00	75,000.00	3	0.00	75,000.00	0.00
Dubois	1	S-5441	7/9/2009		8,000.00			0.00		0.00
Amberg	1	F-5183	8/6/2009	8/15/2009	130,000.00	130,000.00	3	0.00	130,000.00	0.00
Amberg	1	C-5255	8/6/2009	8/15/2009	40,000.00			40,000.00		0.00
East	1	F-5184	8/6/2009	8/15/2009	135,000.00	135,000.00	13	0.00	135,000.00	0.00
Carlson	1	F-5185	1015/2009	11/1/2009	300,000.00	280,177.90	3	19,822.10	280,177.90	0.00
P&M Garden Services	1	F-5186	10/15/2009	11/20/2009	400,000.00	400,000.00	2	0.00	400,000.00	0.00
Sutton	1	F-5187	11/12/2009	11/30/2009	105,000.00	105,000.00	4	0.00	105,000.00	0.00
Simineo	1	F-5188	1/21/2010	2/1/2010	235,000.00	235,000.00	3	0.00	235,000.00	0.00
Roushar	1	F-5189	1/21/2010	2/1/2010	56,000.00	56,000.00	1	0.00	56,000.00	0.00
Agricultural Investors	1	F-5190	1/21/2010	2/15/2010	186,500.00	186,500.00	22	0.00	186,500.00	0.00
Miller	3	C-5257	1/21/2010	3/24/2010	150,000.00	147,684.11	4	2,315.89	76,849.47	70,834.64
Hoover	1	C-5256	3/4/2010	3/15/2010	55,650.00	12,324.80	3	43,325.20	12,324.80	0.00
Hawks	1	S-5443	3/4/2010	3/15/2010	50,000.00	27,230.00	3	22,770.00	12,230.00	15,000.00
Warbelow-Tack	1	F-5191	3/4/2010	3/15/2010	113,000.00	113,000.00	4	0.00	113,000.00	0.00
The Plant Kingdom	1	F-5192	3/4/2010	3/15/2010	125,000.00	30,657.00	2	94,343.00	30,657.00	0.00
East	1	F-5193	3/4/2010	3/15/2010	180,000.00	165,095.32	6	14,904.68	165,095.32	0.00
East	1	P-1006	3/4/2010	3/15/2010	27,500.00	27,500.00	1	0.00	27,500.00	0.00
Byers	3	S-5445	3/4/2010	3/4/2010	25,000.00	18,333.60	1	6,666.40	0.00	18,333.60
Valley Dairy	3	S-5444	3/4/2010	3/15/2010	200,000.00	200,000.00	6	0.00	200,000.00	0.00
Agricultural Investors	3	S-5446	3/4/2010	3/10/2010	50,000.00	50,000.00	1	0.00	50,000.00	0.00
Miller	3	F-5194	4/5/2010	4/20/2010	240,000.00	203,358.24	6	36,641.76	0.00	203,358.24
Wrigley Farms	1	S-5447	4/5/2010	5/1/2010	40,000.00	40,000.00	1	0.00	0.00	40,000.00
Van Wyhes	1	F-5196	4/5/2010	4/15/2010	350,000.00	350,000.00	3	0.00	0.00	350,000.00
Wrigley Farms	1	F-5195	4/5/2010	4/15/2010	460,000.00	460,000.00	4	0.00	460,000.00	0.00
Alaska Chip	1	S-5448	4/5/2010	4/15/2010	60,000.00	37,868.54	5	22,131.46	37,368.54	500.00
								0.00		0.00
								0.00		0.00
				TOTALS	\$5,335,650.00	\$4,957,651.59	115	\$369,998.41	\$4,259,625.11	\$698,026.48

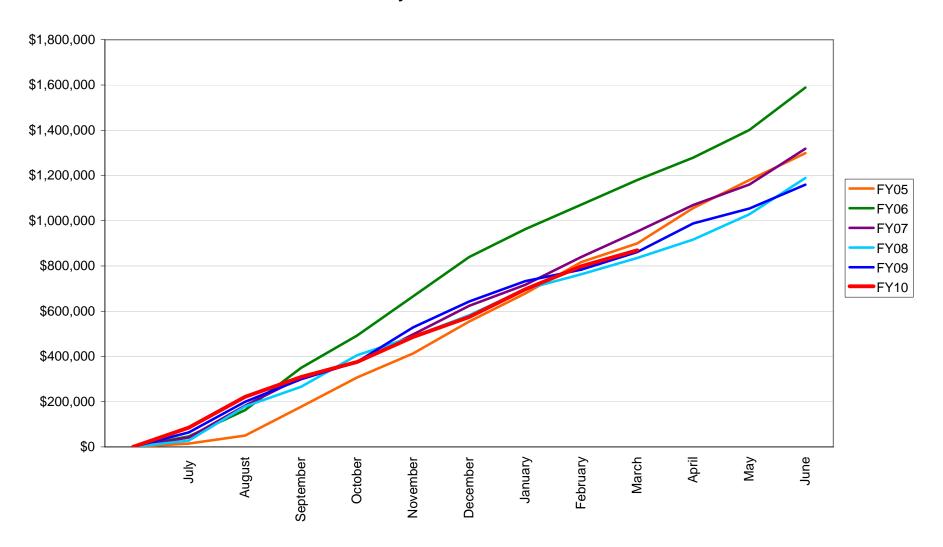
AGRICULTURAL REVOLVING LOAN FUND Loan Activity Report / Undistributed Warrants As of April 20, 2010 - FY 09

_			Date	Note	Amount	Warrants		Available	Amount Distributed	Undistributed
Borrower	LO	Loan #	Approved	Date	Approved	Issued	#	Balance	to Borrower	Warrants
Looney	1	C-5246	10/9/2008	10/15/2008	16,800.00	16,800.00	1	0.00	16,800.00	0.00
Debenham & Rita, LLC.	1	F-5171	11/13/2008	12/1/2008	625,000.00	625,000.00	3	0.00	625,000.00	0.00
Scott	1	C-5248	11/13/2008	4/15/2009	36,000.00	36,000.00	4	0.00	36,000.00	0.00
Valley Dairy, Inc.	3	S-5432	11/13/2008	12/10/2008	200,000.00	200,000.00	12	0.00	200,000.00	0.00
Valley Dairy, Inc.	3	F-5172	11/13/2008	12/10/2008	430,000.00	430,000.00	19	0.00	430,000.00	0.00
AK Chip Co, LLC.	1	S- 5434	1/22/2009	3/1/2009	50,000.00	50,000.00	9	0.00	50,000.00	0.00
AK Chip Co, LLC.	1	P- 1004	1/22/2009	3/1/2009	250,000.00	250,000.00	7	0.00	250,000.00	0.00
Hawks Farm Garden, Inc	1	S-5433	2/26/2009	3/1/2009	50,000.00	25,230.00	2	0.00	25,230.00	0.00
Church Living Word, Inc.	1	C-5247	2/26/2009	3/1/2009	25,000.00	25,000.00	1	0.00	25,000.00	0.00
Byers	1	S-5435	2/26/2009	4/15/2009	50,000.00	43,191.95	3	0.00	43,191.95	0.00
Butte Farms, Inc.	1	C-5251	4/9/2009	4/15/2009	11,000.00	11,000.00	2	0.00	11,000.00	0.00
Butte Farms, Inc.	1	S-5437	4/9/2009	4/15/2009	95,000.00	95,000.00	1	0.00	95,000.00	0.00
Butte Farms, Inc.	1	P-1005	4/9/2009	10/1/2009	150,000.00					0.00
Gattis	1	C-5252	4/9/2009	4/20/2009	90,000.00	90,000.00	2	0.00	90,000.00	0.00
Gattis	1	F-5174	4/9/2009	4/20/2009	167,000.00	167,000.00	2	0.00	167,000.00	0.00
Gattis	1	F-5175	4/9/2009	4/20/2009	463,000.00	463,000.00	3	0.00	463,000.00	0.00
Gattis	1	S-5438	4/9/2009	4/20/2009	50,000.00	50,000.00	1	0.00	50,000.00	0.00
Gold Nugget Farms, Inc.	1	C-5249	4/9/2009	4/15/2009	30,000.00	30,000.00	1	0.00	30,000.00	0.00
Gold Nugget Farms, Inc.	1	S-5436	4/9/2009	4/15/2009	175,000.00	175,000.00	2	0.00	175,000.00	0.00
Gold Nugget Farms, Inc.	1	C-5250	4/9/2009	4/15/2009	16,000.00	16,000.00	1	0.00	16,000.00	0.00
Hawks Farm Garden, Inc	1	F-5173	4/9/2009	5/1/2009	155,000.00	155,000.00	3	0.00	155,000.00	0.00
Williams	1	F-5176	5/28/2009	6/15/2009	205,000.00	205,000.00	2	0.00	205,000.00	0.00
R&B Wrigley Partners	1	S-5439	5/28/2009	6/1/2009	40,000.00	40,000.00	1	0.00	40,000.00	0.00
Skidmore	1	F-5177	5/28/2009	6/15/2009	118,000.00	118,000.00	3	0.00	118,000.00	0.00
Skidmore	1	C-5253	5/28/2009	6/15/2009	9,000.00	9,000.00	2	0.00	9,000.00	0.00
Holland	1	F-5178	5/28/2009	6/15/2009	347,000.00	347,000.00	3	0.00	347,000.00	0.00
Hobbs	1	F-5179	5/28/2009	6/15/2009	510,000.00	510,000.00	5	0.00	510,000.00	0.00
Elsberry	3	S-5440	6/16/2009	6/25/2009	30,000.00	30,000.00	3	0.00	30,000.00	0.00
				TOTALS	\$4,393,800.00	\$4,212,221.95	98	\$0.00	\$4,212,221.95	\$0.00

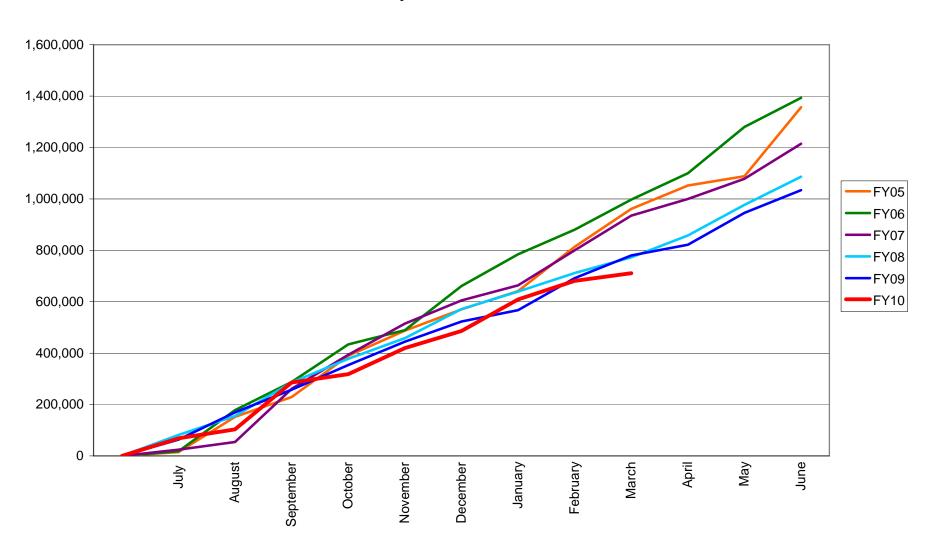
Mt. Mckinley Meat and Sausage Income(Loss) FY 2005 - FY 2010



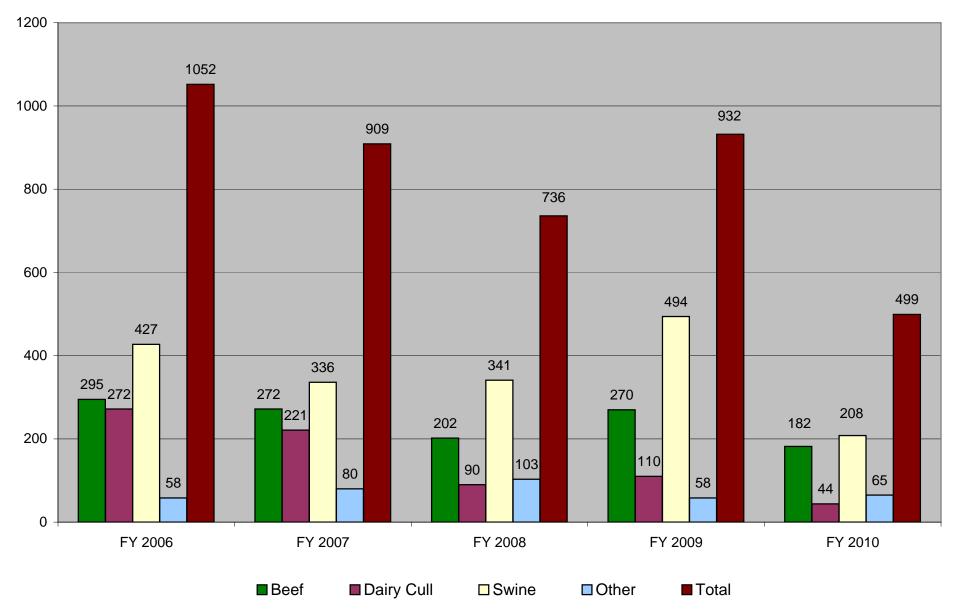
Mt McKinley Meat and Sausage Cummulative Expenses July 2004 - March 2010



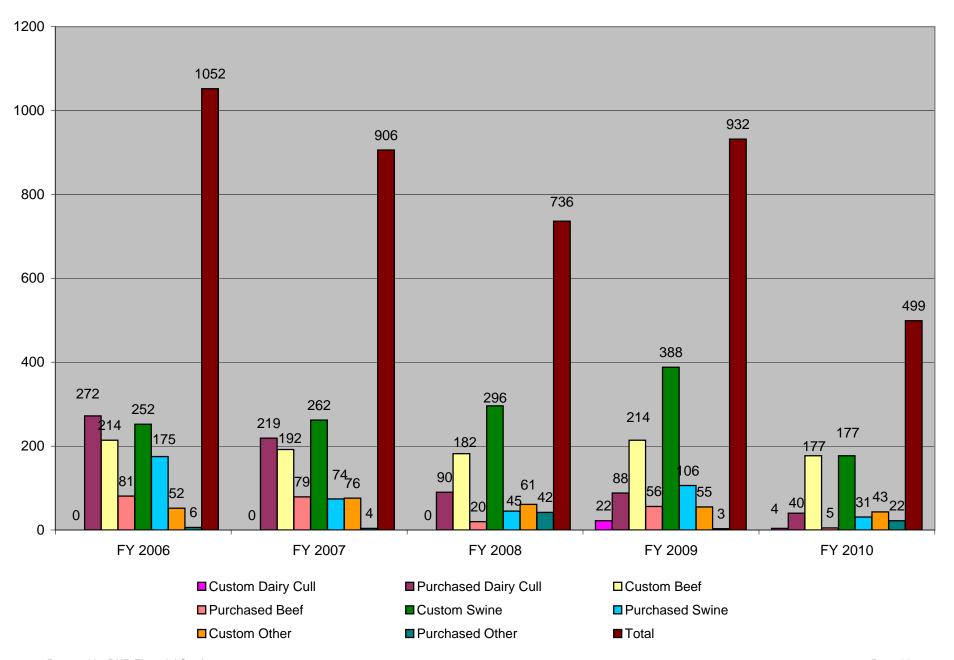
Mt Mckinley Meat and Sausage Revenue Trend July 2004 - March 2010



MMM&S Slaughter Statistics by Fiscal Year and Type As of March 31, 2010 - FY10



MMM&S Custom and Purchased Statistics by Fiscal Year As of March 31, 2010 - FY10



AGRICULTURAL REVOLVING LOAN FUND Real and Personal Property Inventory March 31, 2010

Former Borrower/				Date		Fair Market Value a	t Repossession		Accum	Liabilities	es		Lease In	formation					Fair M	arket Value	
Prospective				Placed	Land	Dellalisas	Mach /	Total	Dep. 6/30/2009		wed	A			Exp	Inspect Date		VD Mari		Improve-	Total
New Owner	LO	Location	Acres in	Service	Land	Buildings	Equip	Value	6/30/2009	6/30/04	То	Amount	Lessee	Lease #	Date	Date	Remarks	YR Metho	d Land	ments	Value
Repossessed Inventory (account # 10626)																					
UNENCUMBERED ASSETS																					
Thompson, Kenai Spur Hwy	3 k	Kenai	7	6/3/89	29,000.00			29,000.00								Jul-09	Future Disposal	05 Min Bi	d \$19,500	NONE	\$19,50
Total Repossessed Inventory				_	29,000.00			29,000.00											19,500		19,50
Repossessed Property (Account # 10860 and Accum Depr # 10862)																					
UNENCUMBERED ASSETS																					
Feed Mill, Tract A-1 (10860)	3 F	Palmer	3	4/1/84	129,120.00	14,040.00	14,400.00	157,560.00								Feb-10	ARLF OTC #09-01	09 Min Bi	d \$975,000		\$975,0
ASSETS with ASSOCIATED PERMITS																					
Mt. McKinley Meat	3 F	Palmer	4 1	12/1/86	42,000.00	595,592.00	5,363.00	642,955.00	415,380.00							Feb-10	No planned disposal	05 Appr		1,200,000	1,200,00
LONG TERM LEASES																					
Alaska Farm Coop	3 [Delta	20	9/3/93	94,080.00			94,080.00				0.50 /Yr	AK Farm Coo	p LSE-021	6/30/18	Apr-09	FS; Hanson Rd/98% ownrs	05 Est	\$30,000	\$777,680	\$807,68
Alaska Farm Coop	3 [Delta	1	9/3/93	74,480.00			74,480.00				0.50 /Yr	AK Farm Coo	p LSE-022	6/30/18	Apr-09	FS; Delta/98% ownrshp	05 Est	40,000	36,000	76,00
																					
																					-
Mertz Dairy, (Knopp)	3 [Delta	102 7	7/24/91	15,150.00	304,850.00		320,000.00	219,026.00			1,400.00 /Mo	Knopp	40005	6/1/11	Oct-09	Lse Exp 7/2010	09 Est	110,000	310,000	420,00
Sub-total Long Term Leases					\$183,710.00	\$304,850.00	\$0.00	\$488,560.00	\$219,026.00	\$0.00									\$180,000	\$1,123,680	\$1,303,68
LAND OWNED BY OTHER STATE AGENCIES - REVENUE RIGHTS ONLY								1		ı			1				Ţ	1			
Umnak Slaughter Fac	1 (Jmnak Is	6,598	1/1/07		10,000.00		10,000.00	5,685.00			3,926.00 /Yr	BPR & ANM	20043	12/31/31	Jul-99	Land owned by DOT, Bldg owned by ARLF	05 Est		50,000.00	50,000.0
Total - Repossessed Property					354,830.00	924,482.00	19,763.00	1,299,075.00	640,091.00										1,155,000	2,373,680	3,528,68
				_		****				_									 .		
GRAND TOTAL					\$383,830.00	\$924,482.00	\$19,763.00	\$1,328,075.00	\$640,091.00										\$1,174,500	\$2,373,680	\$3,548,18

LEGEND AMTA: Agriculture Marketing Transaction Act
FCP: Farm Conservation Plan FS: Fee Simple
CRP: Conservation Recovery Program RFP: Request for Proposal

Subsidiary Ledger ARLF - Machinery, Equipment, and Building Inventory February 28, 2010

ASSETS with ASSOCIATED PERMITS, AGREEMENTS OR LEASES 10860

			Former	Date Acquired	Date Placed in	Booked FMV on Date Acquired		Accum Depr		
Item	LO	Qty	Owner	by ARLF	Service	Each	Total	6/30/2009	Location	Remarks
Equipment, misc	3		Feed Mill, Tract A-1	01-Apr-84	01-Apr-84	14,400.00	14,400.00			Sale #09-01 OTC
Subtotal Mach & Equip							14,400.00			
Building	ε	1	Feed Mill, Tract A-1	01-Apr-84	01-Apr-84	14,040.00	14,040.00			Sale #09-01 OTC
Subtotal Building							14,040.00			
Total Feed Mill, Tract A-1							<u>28,440.00</u>			

Mertz Dairy									
Subtotal Mach & Equip							0.00		
Subtotal Macri & Equip				-			0.00		
Building	3	1	Mertz	24-Jul-91	24-Jul-91	304,850.00	304,850.00	219,026.00	
Subtotal Building	_		mone	2.00.0.	2100.01	001,000.00	304,850.00	219,026.00	
				1	-		· · · · · · · · · · · · · · · · · · ·		
Total Mertz Dairy							<u>304,850.00</u>	<u>219,026.00</u>	
Mt McKinley Meats									
	_		M. M. IC. I. M			5 000 00	5 000 00	5 000 00	
Compressor	3	1	Mt. McKinley Meats	19-Aug-97	01-Oct-97	5,363.00	5,363.00	5,363.00	
Subtotal Mach & Equip							5,363.00	5,363.00	
Building	3	1	Mt. McKinley Meats	01-Dec-86	01-Dec-86	326,600.00	326,600.00	288,094.00	
Boiler upgrade	3	1	Mt. McKinley Meats	01-May-97	01-Oct-97	15,000.00	15,000.00	7.200.00	
Boiler upgrade	3	1	Mt. McKinley Meats	25-Aug-97	01-Oct-97	41,236.40	41,236.40	19,793.46	
Boiler upgrade	3	1	Mt. McKinley Meats	01-Nov-97	01-Feb-98	48,931.70	48,931.70	23,487.27	
Boiler upgrade	3	1	Mt. McKinley Meats	01-Feb-98	01-Feb-98	8,849.90	8,849.90	4,248.00	
Boiler upgrade	3	1	Mt. McKinley Meats	30-Jun-03	30-Jun-03	4,974.00	4,974.00	1,193.96	
Roof	3	1	Mt. McKinley Meats	30-Sep-98	01-Oct-98	150,000.00	150,000.00	66,000.00	
Subtotal Building							595,592.00	410,017.00	
Total Mt. McKinley Meats							600,955.00	415,380.00	
Total Wit. McKilley Meats							000,933.00	413,380.00	
Umnak Slaughter Facility				1	1	1			
Building	1	1	Umnak Slghtr Fac.	01-Mar-95	01-Mar-95	10,000.00	10,000.00	5,685.00	
Subtotal Building			Ĭ			·	10,000.00	5,685.00	
Total Umnak Slaughter Facility		·					10.000.00	5.685.00	•

Total Accumulated Depreciation 640,091