AGRICULTURAL REVOLVING LOAN FUND

Notes to Financial Statements for April, 2012 - FY12

Statement of Revenues, Expenses, and Changes in Fund Equity

1. \$40,115 was recorded as Interest Income. Total Interest Income for July 2011 through April 2012 is \$509,291.

2. \$(42,790) was recorded as ARLF operating expenses. Contractual Services included \$9,007 paid through RSA for legal services and \$9,525 paid for February/March 2012 accounting support.

3. Net Operating Income was \$1,306. Mt. McKinley Meat and Sausage Plant Loss for the period (Non-Operating Activity) was recorded at \$(21,763).

Comparative Balance Sheet

1. \$5,639,536 was ARLF Cash balance on April 30, 2012. For comparison, ARLF Cash balance on April 30, 2011 was \$4,795,263.

2. \$12,457,382 was ARLF Loans Receivable account balance. For comparison, ARLF Loans Receivable balance on April 30, 2011 was \$12,141,051.

Mt. McKinley Meat and Sausage Plant Statement of Revenues and Expenses

1. \$61,517 was recorded as Total Revenues for the month.

2. \$(83,280) was recorded as Total Expenses for the month.

3. Fiscal Year-to-Date Loss is \$(90,820).

Loan Activity/Cash outflows

1. \$2,025,546 is the total amount of loans approved since the beginning of the fiscal year through June 1, 2012.

AGRICULTURAL REVOLVING LOAN FUND Statement of Revenues, Expenses, and Changes in Fund Equity For Month ended April 30, 2012

| | April | Fiscal Year to Date |
|--|-------------|------------------------|
| Operating Revenues | • | |
| Interest Income | \$ 40,115 | \$ 509,291 |
| Services (legal, clerical, loan fees, sale products) | 150 | 1,000 |
| Late Payment Penalties | 2,431 | 9,900 |
| Rents, including leasehold credits | 1,400 | 17,926 |
| CRP Revenue | - | _ |
| Uncollectible Amounts Recovered | _ | _ |
| Recovery of Expenses | _ | 35 |
| Fines & Forfeitures | _ | - |
| Transfers in from Other Funds | _ | _ |
| Sale of Assets | _ | _ |
| Sale of Assets | | |
| Total Operating Revenues | 44,097 | 538,151 |
| Operating Expenses: | | |
| Personal Services | 22,038 | 169,611 |
| Travel | 704 | 5,145 |
| Contractual Services | 19,402 | 119,731 |
| Commodities | 646 | 4,230 |
| Total Operating Expenses | 42,790 | 298,718 |
| Net Operating Income (Loss) | 1,306 | 239,434 |
| Non-Operating Income (Expenses): | | |
| MMM&S Revenues | 61,517 | 1,114,094 |
| Mt. McKinley Meat & Sausage Plant | (83,280) | |
| Mt. McKinley Meat & Sausage Plant Net Income (loss) | (21,763) | (90,820) |
| Income (Loss) Investment in Mat Maid | (3,756) | (3,756) |
| Income (Loss) Sale of Fixed Assets | - | - |
| Bad Debt Expense | - | - |
| Depreciation Expense | - | - |
| Total Non-Operating Income / (Expenses) | (25,519) | (94,575) |
| Current Period Earnings (Loss) | \$ (24,213) | \$ 144,858 |
| Fund Equity, June 30, 2011 | | \$22,726,980 |
| Fund Equity, April 30, 2012 | | \$22,871,838 |

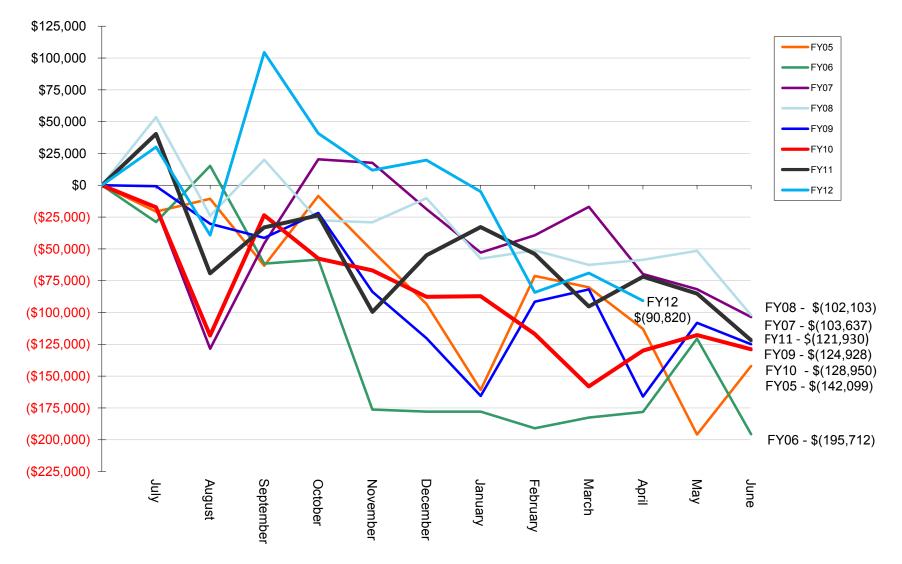
AGRICULTURAL REVOLVING LOAN FUND **Comparative Balance Sheet** April 30, 2012

| | April | March | | April | March |
|------------------------------------|--------------|--------------|------------------------------------|---------------|--------------|
| <u>ASSETS</u> | 2012 | 2012 | LIABILITIES | 2012 | 2012 |
| Current Assets | | | Short Term Liabilities | | |
| Cash | \$ 5,639,536 | \$ 5,220,627 | Warrants Outstanding | \$ 255,381 | \$ 89,808 |
| Receivables | | | Accounts Payable | 3,311 | 3,023 |
| ARLF Loans | 12,457,382 | 12,294,392 | Accrued Payables | 152,428 | 152,428 |
| Land Sale Contracts | 1,360,155 | 1,346,333 | Accrued Vacation Leave | 30,705 | 30,705 |
| Notes Receivable | 59,559 | 59,559 | Trust Account | | - |
| Judgments | 123,800 | 123,800 | | | |
| Accrued Interest -1- | 108,895 | 108,895 | Total Short Term Liabilities | 441,825 | 275,965 |
| Accrued Penalties -1- | 942 | 942 | | | |
| Leases/Accounts Receiva -1- | - | - | Due to Other Funds | | |
| Protection of Collateral | - | - | Due to General Fund -4 | - (1,044,421) | (1,044,421) |
| Less Allowances: | | | Allow for AFC stock -4 | - 1,044,421 | 1,044,421 |
| Doubtful Accounts -2- | (123,815) | (123,815) | Due to School Fund -4 | | - |
| Net Receivables | 13,986,918 | 13,810,106 | | | - |
| | , , | , , | Total Due to Other Funds | - | - |
| Outstanding Loan Warrants | 209,908 | 23,622 | | | |
| Repossessed Inventory | 29,000 | 29,000 | | | |
| | | · | Long Term Liabilities | | |
| Total Current Assets | 19,865,362 | 19,083,356 | Accrued Pension Adjustment | - | - |
| | | | Total Long Term Liabilities | - | - |
| Due from Other Funds | | | TOTAL LIABILITIES | 441,825 | 275,965 |
| Due from GF | - | - | | | |
| Due from Mental Health | | | | | |
| Total Due from Other Funds | - | - | FUND EQUITY | | |
| Other Assets | | | Fund Equity, Beginning | 22,726,980 | 22,726,980 |
| Investments: -3- | | | Current Year Earnings (Loss) | 144,858 | 169,071 |
| Alaska Farmers Coop | 2,787,153 | 2,787,153 | 0 () | | |
| Mat Maid | 75,000 | 715,359 | | | |
| Repossessed Property | 1,299,075 | 1,299,075 | TOTAL FUND EQUITY | 22,871,838 | 22,896,051 |
| Less Accum. Deprec Other Assets | (712,927) | (712,927) | | | |
| Net Other Assets | 3,448,301 | 4,088,660 | | | |
| TOTAL ASSETS | \$23,313,663 | \$23,172,016 | TOTAL LIABILITIES & FUND EQUITY | \$23,313,663 | \$23,172,016 |

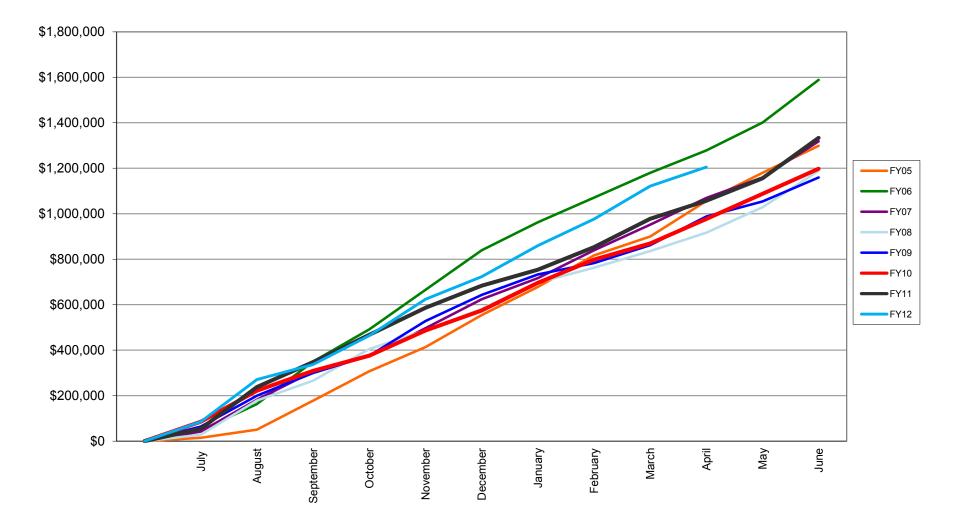
- *Footnotes:* 1. Adjustments to Accrued Interest, Accrued Penalties, and Leases Receivable are posted only on June 30.2. The Allowance for Doubtful Accounts applies only to the principal
 - balance.
- 3. Adjustments to record changes in Mat Maid's equity are posted only on June 30.
- 4. Includes amounts due to other funds from: a) outstanding land sale contracts on repossessed property; and b) preferred stock issued to ARLF for ARLF and General Fund loans.

| Statement of | L RE\ Reve | /OLVINC | DLVING LOAN FUND ues and Expenses I April 30, 2012 Fiscal April Year-to-Date | | | | | | | | | | |
|-----------------------------|---------------|----------|--|-------------|----|--------------|--|--|--|--|--|--|--|
| | | | | | | | | | | | | | |
| D | | | | April | Ye | ar-to-Date | | | | | | | |
| Revenues: Services | | | \$ | 3,606 | \$ | | | | | | | | |
| Sale of Products | | | | 57,379 | | 1,005,591 | | | | | | | |
| Freight | | • | | 533 | | 8,317 | | | | | | | |
| | Total | Revenues | | 61,517 | | 1,114,094 | | | | | | | |
| Expenses: | | | | | | | | | | | | | |
| Personal Services Travel | | | | 25,498 - | | 248,147 - | | | | | | | |
| Contractual Services | | | | 10,479 | | 119,540 | | | | | | | |
| Commodities | | | | 47,303 | | 837,226 | | | | | | | |
| | Total | Expenses | | 83,280 | | 1,204,913 | | | | | | | |
| Net Earnings / (Loss) | | | \$ | (21,763) | \$ | (90,820) | | | | | | | |

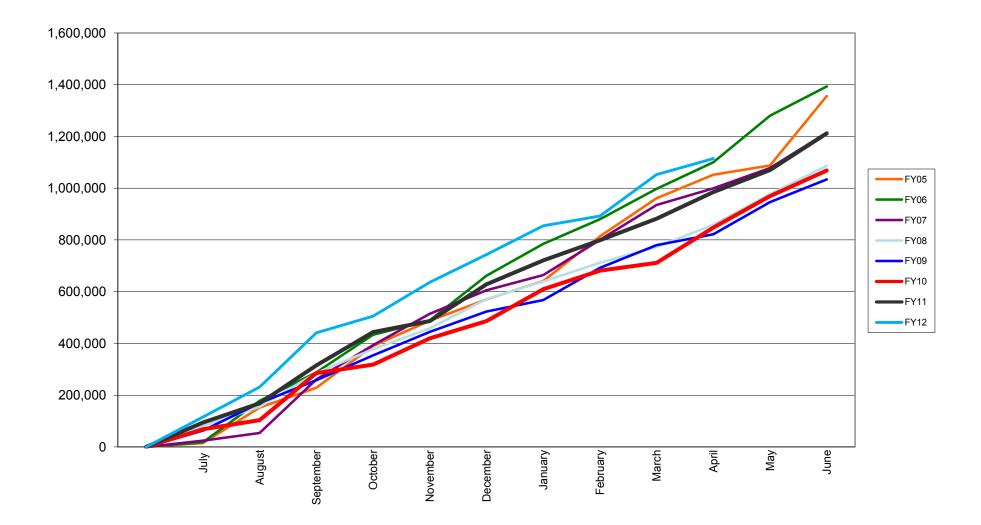
Mt. Mckinley Meat and Sausage Income(Loss) FY 2005 - FY 2012



Mt McKinley Meat and Sausage Cumulative Expenses July 2004 - April 2012



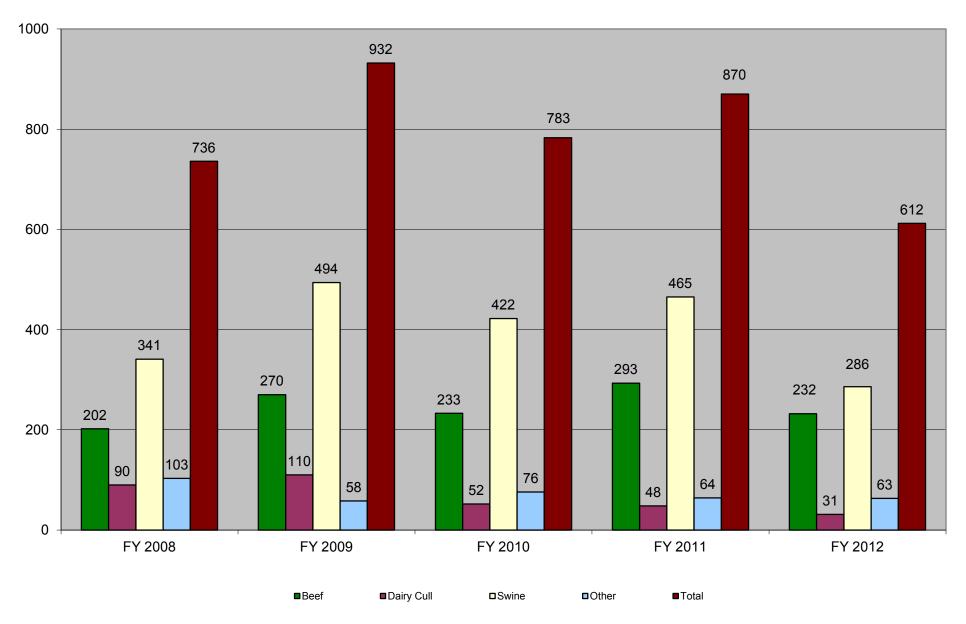
Mt Mckinley Meat and Sausage Revenue Trend July 2004 - April 2012



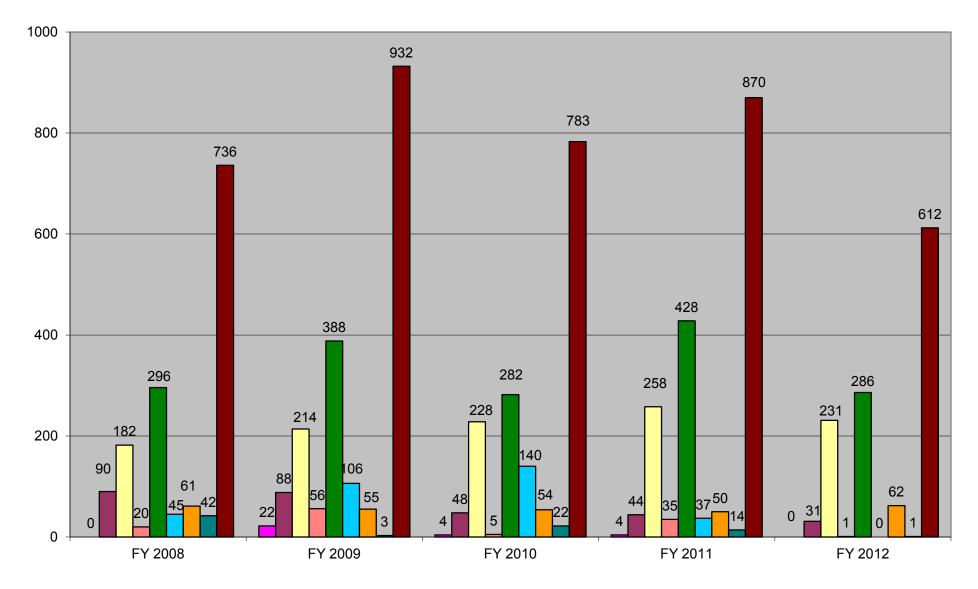
AGRICULTURAL REVOLVING LOAN FUND Loan Activity Report / Undistributed Warrants As of June 01, 2012 - FY 12

| | | | Date | Note | Amount | Warrants | | Available | Amount Distributed | Undistributed |
|----------------------|----|--------|-----------|------------|----------------|----------------|----|--------------|-----------------------|---------------|
| Borrower | LO | Loan # | Approved | Date | Approved | Issued | # | Balance | to Borrower | Warrants |
| | _ | | | | | | | | | |
| Church of the Living | | | | | | | | | | |
| Word, Inc. | 1 | F-5202 | 6/22/2011 | 7/1/2011 | 75,000.00 | 75,000.00 | 2 | 0.00 | 75,000.00 | 0.00 |
| Wrigley Farms, LLC | 1 | P-1007 | 8/4/2011 | 8/15/2011 | 175,000.00 | 175,000.00 | 5 | 0.00 | 175,000.00 | 0.00 |
| Brost | 1 | C-5265 | 8/24/2011 | 9/1/2011 | 18,000.00 | 18,000.00 | 2 | 0.00 | 18,000.00 | 0.00 |
| Havemeister | 1 | S-5460 | 8/24/2011 | 10/21/2011 | 100,000.00 | 13,400.00 | 1 | 86,600.00 | 13,400.00 | 0.00 |
| Havemeister | 1 | F-5205 | 8/24/2011 | 10/21/2011 | 400,000.00 | 400,000.00 | 5 | 0.00 | 400,000.00 | 0.00 |
| Roushar | 1 | C-5264 | 10/3/2011 | 10/15/2011 | 20,000.00 | 20,000.00 | 1 | 0.00 | 20,000.00 | 0.00 |
| Meurer | 1 | F-5203 | 10/3/2011 | 10/15/2011 | 164,800.00 | 164,800.00 | 1 | 0.00 | 164,800.00 | 0.00 |
| Amberg | 1 | F-5204 | 10/3/2011 | 10/15/2011 | 80,000.00 | 30,451.60 | 2 | 49,548.40 | 30,451.60 | 0.00 |
| Alaska Chip Co., LLC | 1 | S-5461 | 1/30/2012 | 2/29/2012 | 50,000.00 | 50,000.00 | 7 | 0.00 | 44,054.67 | 5,945.33 |
| Havemeister | 1 | F-5207 | 3/21/2012 | 3/22/2012 | 200,000.00 | 176,891.20 | 3 | 23,108.80 | 176,891.20 | 0.00 |
| Hawks Farm & Garden | | | | | | | | | | |
| Center, Inc | 1 | S-5463 | 3/21/2012 | 4/15/2012 | 50,000.00 | 25,305.75 | 2 | 24,694.25 | 25,305.75 | 0.00 |
| Veach | 1 | F-5206 | 3/21/2012 | 4/15/2012 | 77,745.63 | 75,943.32 | 2 | 1,802.31 | 75,943.32 | 0.00 |
| Williams | 1 | S-5462 | 3/21/2012 | 4/15/2012 | 60,000.00 | 60,000.00 | 2 | 0.00 | 60,000.00 | 0.00 |
| Butte Farms | 1 | S-5465 | 4/27/2012 | 5/1/2012 | 145,000.00 | 145,000.00 | 2 | 0.00 | 391.00 | 144,609.00 |
| Butte Farms | 1 | F-5209 | 4/27/2012 | 5/1/2012 | 40,000.00 | 40,000.00 | 2 | 0.00 | 257.75 | 39,742.25 |
| Wrigley Farms | 1 | S-5467 | 4/27/2012 | 5/2/2012 | 75,000.00 | | | 75,000.00 | | 0.00 |
| Gold Nugget Farms | 1 | S-5464 | 4/27/2012 | 5/15/2012 | 175,000.00 | | | 175,000.00 | | 0.00 |
| Brost | 1 | S-5466 | 4/27/2012 | 5/1/2012 | 120,000.00 | 250.00 | 1 | 119,750.00 | 250.00 | 0.00 |
| | _ | | | | | | | | | |
| | | | | | | | | 0.00 | | 0.00 |
| | | 1 | 1 | TOTALS | \$2,025,545.63 | \$1,470,041.87 | 40 | \$555,503.76 | \$1,279,745.29 | \$190,296.58 |
| | | | | | | | | • | | |

MMM&S Slaughter Statistics by Fiscal Year and Type As of April 30, 2012 - FY12



MMM&S Custom and Purchased Statistics by Fiscal Year As of April 30, 2012 - FY12



Custom Dairy Cull Durchased Dairy Cull Custom Beef Durchased Beef Custom Swine Durchased Swine Custom Other Durchased Other Total

AGRICULTURAL REVOLVING LOAN FUND Real and Personal Property Inventory 30-Apr-12

| Former Borrower/ | | | | Date | Fa | ir Market Value a | at Repossessi | ion | Accum | Liabi | lities | | Lease I | nformation | 1 | | | | | Fair Marke | et Value | |
|--------------------------------|--------|----------|--------|----------------------|--------------|-------------------|-----------------|----------------|-------------------|----------------|------------|--------------|----------|------------|-------------|-----------------|-----------------------|-------|------------|-------------|-------------------|----------------|
| Prospective New Owner | | | | Placed in Service | Land | Buildings | Mach / Equip | Total Value | Dep. 6/30/2011 | Amt 6/30/11 | Owed To | Amount | Lessee | Lease # | Exp Date | Inspect Date | Remarks | VD | Method | Land | Improve- ments | Total Value |
| Repossessed Inventory (account | | | Acres | III Service | Lanu | Bunungs | Equip | value | 0/30/2011 | 0/30/11 | 10 | Amount | Lessee | Lease # | Date | Date | Remarks | IK | Wethou | Lanu | ments | value |
| UNENCUMBERED ASSETS | | | | | | | | | | | | | | | | | | | | | | |
| UNENCOMBERED ASSETS | | | | 1 | - | | П | | | | | | r | 1 | | r | | | | r | | |
| Thompson, Kenai Spur Hwy | 3 | Kenai | 7 | 6/3/89 | 29,000.00 | | | 29,000.00 | | | | | | | | Jul-10 | ARLF Sale OTC #11-01 | 11 | Sale price | \$14,000 | NONE | \$14,00 |
| Total Repossessed Inventory | | | | | 29,000.00 | | = | 29,000.00 | | | | | | | | | | | - | 14,000 | - | 14,00 |
| Repossessed Property (Account | # 1086 | 0 and Ac | cum De | epr # 1086 | 2) | | | | | | | | | | | | | | | | | |
| UNENCUMBERED ASSETS | | | | | | | | | | | | | | | | | | | | | | |
| Feed Mill, Tract A-1 (10860) | 3 | Palmer | 3 | 4/1/84 | 129,120.00 | 14,040.00 | 14,400.00 | 157,560.00 | | | | | | | | Dec-10 | ARLF OTC #09-01 | 09 | Min Bid | \$975,000 | | \$975,00 |
| ASSETS with ASSOCIATED PE | RMIT | 8 | | | | | | | | | | | | | | | | | | | | |
| Mt. McKinley Meat | 3 | Palmer | 4 | 12/1/86 | 42,000.00 | 595,592.00 | 5,363.00 | 642,955.00 | 463,027.00 | | | | | | | Dec-10 | No planned disposal | 05 | Appr | | 1,200,000 | 1,200,00 |
| LONG TERM LEASES | | | | | | | | | | | | | | | | | | | | | | |
| Alaska Farm Coop | 3 | Delta | 20 | 9/3/93 | 94,080.00 | | | 94,080.00 | | | | 0.50 /Yr | AK Farm | LSE-021 | 6/30/18 | Apr-09 | FS; Hanson Rd/98% ow | /r 05 | Est | \$30,000 | \$777,680 | \$807,68 |
| Alaska Farm Coop | 3 | Delta | 1 | 9/3/93 | 74,480.00 | | | 74,480.00 | | | | 0.50 /Yr | AK Farm | LSE-022 | 6/30/18 | Apr-09 | FS; Delta/98% ownrshp | 05 | Est | 40,000 | 36,000 | 76,00 |
| | | | | | | | | | | | | | | | | | | | | | | |
| | | | | | | | | | | | | | | | | | | | | | | |
| | | | | | | | | | | | | | | | | | | | | | | |
| | | | | | | | | | | | | | | | | | | | | | | |
| | | | | | | | | | | | | | | | | | | | | | | |
| Mertz Dairy, (Knopp) | 1 | Delta | 102 | 7/24/91 | 15,150.00 | 304,850.00 | | 320,000.00 | 243,414.00 | | | 1,400.00 /Mc | Knopp | 40005 | 6/1/11 | Oct-09 | _ | 09 | Est | 110,000 | 310,000 | 420,00 |
| Sub-tota | Long | Term Lea | ases | | \$183,710.00 | \$304,850.00 | \$0.00 | \$488,560.00 | \$243,414.00 | \$0.00 |) | | | | | | | | | \$180,000 | \$1,123,680 | \$1,303,68 |
| LAND OWNED BY OTHER STA | TE AG | ENCIES - | REVE | NUE RIGH | TS ONLY | | | | | _ | | | | | | | | | | | | |
| | | | | | | | | | | | | | | | | | Land owned by DOT, | | | | | |
| Umnak Slaughter Fac | 1 | Umnak Is | 6,598 | 1/1/07 | | 10,000.00 | | 10,000.00 | 6,485.00 | | | 3,926.00 /Yr | BPR & Al | 20043 | 12/31/31 | Jul-99 | Bldg owned by ARLF | 05 | Est | | 50,000.00 | 50,000.0 |
| Total - Repossessed Property | | | | | 354,830.00 | 924,482.00 | 19,763.00 | 1,299,075.00 | 712,927.00 | rounde | t | | | | | | | | | 1,155,000 | 2,373,680 | 3,528,68 |
| | | | | | | | | | | | | | | | | | | | | | | |
| GRAND TOTAL | | | | | \$383,830.00 | \$924,482.00 | \$19,763.00 | \$1,328,075.00 | \$712,927.00 | | | | | | | | | | | \$1,169,000 | \$2,373,680 | \$3,542,68 |
| | | | | | | | | | | | | | | | | | | | | | | |

| LEG | END | AMTA | Agriculture Marketing Transaction Act |
|------|-------------------------------|------|---------------------------------------|
| FCP: | Farm Conservation Plan | FS: | Fee Simple |
| CRP: | Conservation Recovery Program | RFP: | Request for Proposal |

Subsidiary Ledger ARLF - Machinery, Equipment, and Building Inventory April 30, 2012

ASSETS with ASSOCIATED PERMITS, AGREEMENTS OR LEASES 10860

| | | | Former | Date Acquired | Date Placed in | Bookee on Date A | | Accum Depr | | |
|----------------------------|----|-----|----------------------|------------------|-------------------|---------------------|------------------|---------------|----------|---------|
| Item | LO | Qty | Owner | by ARLF | Service | Each | Total | 6/30/2011 | Location | Remarks |
| Equipment, misc | 3 | | Feed Mill, Tract A-1 | 01-Apr-84 | 01-Apr-84 | 14,400.00 | 14,400.00 | | | |
| Subtotal Mach & Equip | | | | | | | 14,400.00 | | | |
| Building | 3 | 1 | Feed Mill, Tract A-1 | 01-Apr-84 | 01-Apr-84 | 14,040.00 | 14,040.00 | | | |
| Subtotal Building | | | | | | | 14,040.00 | | | |
| Total Feed Mill, Tract A-1 | | | | | | | <u>28,440.00</u> | | | |

| lertz Dairy | | | | | | | | | |
|--------------------------------|---|---|----------------------|------------|-----------|------------|-------------------|-------------------|---|
| Milk tank. 1000 | 1 | 1 | Mertz | 01-Nov-92 | | 1.000.00 | 1.000.00 | | |
| Subtotal Mach & Equip | | 1 | | 01-1100-32 | | 1,000.00 | 1,000.00 | | |
| Gubtotal mach a Equip | | | | | | | 1,000.00 | | |
| Building | 1 | 1 | Mertz | 24-Jul-91 | 24-Jul-91 | 304,850.00 | 304,850.00 | 243,414.00 | |
| Subtotal Building | | | | | | ,, | 304,850.00 | 243,414.00 | |
| Total Mertz Dairy | | | | | | | 305,850.00 | 243,414.00 | |
| • | | | | | | | | | |
| Mt McKinley Meats | | | | | | | | | |
| - | | | | | | | | | |
| Compressor | 3 | 1 | Mt. McKinley Meats | 19-Aug-97 | 01-Oct-97 | 5,363.00 | 5,363.00 | 5,363.00 | |
| Subtotal Mach & Equip | | | | | | | 5,363.00 | 5,363.00 | |
| | | | | | | | | | |
| Building | 3 | 1 | Mt. McKinley Meats | 01-Dec-86 | 01-Dec-86 | 326,600.00 | 326,600.00 | 314,222.00 | |
| Boiler upgrade | 3 | 1 | Mt. McKinley Meats | 01-May-97 | 01-Oct-97 | 15,000.00 | 15,000.00 | 8,400.00 | |
| Boiler upgrade | 3 | 1 | Mt. McKinley Meats | 25-Aug-97 | 01-Oct-97 | 41,236.40 | 41,236.40 | 23,092.37 | |
| Boiler upgrade | 3 | 1 | Mt. McKinley Meats | 01-Nov-97 | 01-Feb-98 | 48,931.70 | 48,931.70 | 27,401.80 | |
| Boiler upgrade | 3 | 1 | Mt. McKinley Meats | 01-Feb-98 | 01-Feb-98 | 8,849.90 | 8,849.90 | 4,955.99 | |
| Boiler upgrade | 3 | 1 | Mt. McKinley Meats | 30-Jun-03 | 30-Jun-03 | 4,974.00 | 4,974.00 | 1,591.88 | |
| Roof | 3 | 1 | Mt. McKinley Meats | 30-Sep-98 | 01-Oct-98 | 150,000.00 | 150,000.00 | 78,000.00 | |
| Subtotal Building | | | | | | , | 595,592.00 | 457,664.04 | |
| Total Mt. McKinley Meats | | | | | | | <u>600,955.00</u> | <u>463,027.04</u> | |
| | | | | | | | | | |
| Imnak Slaughter Facility | | | | | | | | | |
| Building | 1 | 1 | Umnak Sightr Fac. | 01-Mar-95 | 01-Mar-95 | 10,000.00 | 10,000.00 | 6,485.00 | |
| Subtotal Building | | | ettinak olgita 1 do. | | 51 110 00 | 10,000.00 | 10,000.00 | 6,485.00 | |
| Total Umnak Slaughter Facility | | | | | | | 10.000.00 | 6.485.00 | • |

Total Accumulated Depreciation

rounded to

712,927