AGRICULTURAL REVOLVING LOAN FUND

Notes to Financial Statements for May, 2011 - FY11

Statement of Revenues, Expenses, and Changes in Fund Equity

1. \$40,799 was recorded as Interest Income. For comparison, April 2011 Interest Income was \$46,619. Total Interest Income for July 2010 through May 2011 is \$564,483.

2. \$40,868 was recorded as ARLF operating expenses. Contractual Services included \$3,051 paid through RSA for legal services and \$20,500 paid to Resource Data, Inc. for technical writing services to create/update the Policy and Procedure Manual for ARLF.

3. Net Operating Income was \$13,540. Mt. McKinley Meat and Sausage Plant Loss for the period (Non-Operating Activity) was recorded at (\$13,290).

Comparative Balance Sheet

1. \$4,602,486 was ARLF Cash balance on May 31, 2011. For comparison, ARLF Cash balance on May 31, 2010 was \$4,211,104.

2. \$12,334,256 was ARLF Loans Receivable account balance. For comparison, ARLF Loans Receivable balance on May 31, 2010 was \$11,863,080.

Mt. McKinley Meat and Sausage Plant Statement of Revenues and Expenses

1. \$85,427 was recorded as Total Revenues for the month.

2. \$98,717 was recorded as Total Expenses for the month.

3. Fiscal Year-to-Date Loss is (\$85,168).

Loan Activity/Cash outflows

1. \$2,460,750 is the total amount of loans approved since the beginning of the fiscal year through June 13, 2011. The actual cash outflow does not include ARLF loan refinances in the amount of \$348,754.

AGRICULTURAL REVOLVING LOAN FUND Statement of Revenues, Expenses, and Changes in Fund Equity For Month ended May 31, 2011

	May	Fiscal Year to Date
Operating Revenues		
Interest Income	\$ 40,799	\$ 564,483
Services (legal, clerical, loan fees, sale products)	12,237	12,787
Late Payment Penalties	(28)	11,923
Rents, including leasehold credits	1,400	19,326
CRP Revenue	1,400	17,520
Uncollectible Amounts Recovered	_	_
Recovery of Expenses	-	-
Fines & Forfeitures	-	-
	-	-
Transfers in from Other Funds	-	-
Sale of Assets	-	-
Total Operating Revenues	54,408	608,520
Operating Expenses:		
Personal Services	14,279	145,641
Travel	1,024	7,051
Contractual Services	25,098	122,738
Commodities	467	1,359
Total Operating Expenses	40,868	276,788
Net Operating Income (Loss)	13,540	331,732
Non-Operating Income (Expenses):		
MMM&S Revenues	85,427	1,070,330
Mt. McKinley Meat & Sausage Plant	(98,717)	(1,155,498)
Mt. McKinley Meat & Sausage Plant Net Income (loss)	(13,290)	(85,168)
Income (Loss) Investment in Mat Maid	(10,270)	(00,100)
Income (Loss) Sale of Fixed Assets	_	_
	-	-
Bad Debt Expense	-	-
Depreciation Expense	-	-
Total Non-Operating Income / (Expenses)	(13,290)	(85,168)
Current Period Earnings (Loss)	\$ 249	\$ 246,564
Fund Equity, June 30, 2010		\$22,563,097
Fund Equity, May 31, 2011	=	\$22,809,661

AGRICULTURAL REVOLVING LOAN FUND Comparative Balance Sheet May 31, 2011

		Мау	April			Мау		April
<u>ASSETS</u>	_	2011	2011	<u>LIABILITIES</u>		2011		2011
Current Assets				Short Term Liabilities				
Cash		\$ 4,602,486	\$ 4,795,263	Warrants Outstanding	\$	5 71,021	\$	104,039
Receivables				Accounts Payable		48		-
ARLF Loans		12,334,256	12,141,051	Accrued Payables		126,623		126,623
Land Sale Contracts		1,443,662	1,445,227	Accrued Vacation Leave		29,422		29,422
Notes Receivable		70,149	70,149	Trust Account		306		306
Judgments		123,800	123,800					
Accrued Interest	-1-	107,239	107,239	Total Short Term Liabilities		227,420		260,390
Accrued Penalties	-1-	912	912					
Leases/Accounts Receivable	-1-	-	-	Due to Other Funds				
Protection of Collateral		-	-	Due to General Fund	-4-	(1,044,421)		(1,044,421)
Less Allowances:				Allow for AFC stock	-4-	1,044,421		1,044,421
Doubtful Accounts	-2-	(123,781)	(123,781)	Due to School Fund	-4-	-		-
Net Receivables	_	13,956,237	13,764,597		_			
				Total Due to Other Funds		-		-
Outstanding Loan Warrants		46,907	78,490					
Repossessed Inventory	_	29,000	29,000					
				Long Term Liabilities				
Total Current Assets		18,634,630	18,667,350	Accrued Pension Adjustment		-		-
				Total Long Term Liabilities		-		-
Due from Other Funds				TOTAL LIABILITIES		227,420		260,390
Due from GF		-	-					
Due from Mental Health	-							
Total Due from Other Funds		-	-	FUND EQUITY				
Other Assets				Fund Equity, Beginning		22,563,097		22,563,097
Investments:	-3-			Current Year Earnings (Loss)		246,564		246,314
Alaska Farmers Coop		2,787,153	2,787,153					
Mat Maid		992,732	992,732					
Repossessed Property		1,299,075	1,299,075	TOTAL FUND EQUITY	_	22,809,661		22,809,411
Less Accum. Deprec Other Assets		(676,509)	(676,509)					
Net Other Assets	_	4,402,451	4,402,451					
TOTAL ASSETS		\$ 23,037,081	\$ 23,069,801	TOTAL LIABILITIES & FUND EQUITY	¢	23,037,081	¢	23,069,801

Footnotes:

1. Adjustments to Accrued Interest, Accrued Penalties, and Leases Receivable are posted only on June 30.

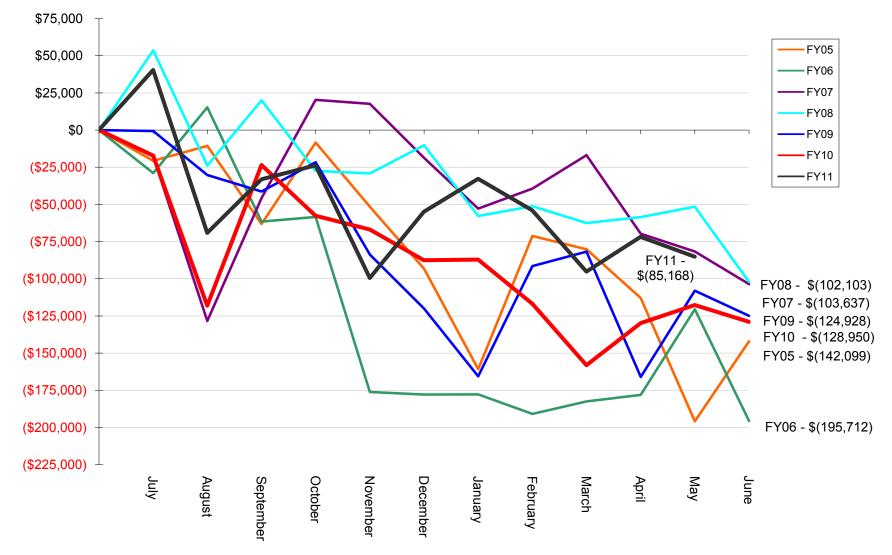
2. The Allowance for Doubtful Accounts applies only to the principal balance.

 Includes amounts due to other funds from: a) outstanding land sale contracts on repossessed property; and b) preferred stock issued to ARLF for ARLF and General Fund loans.

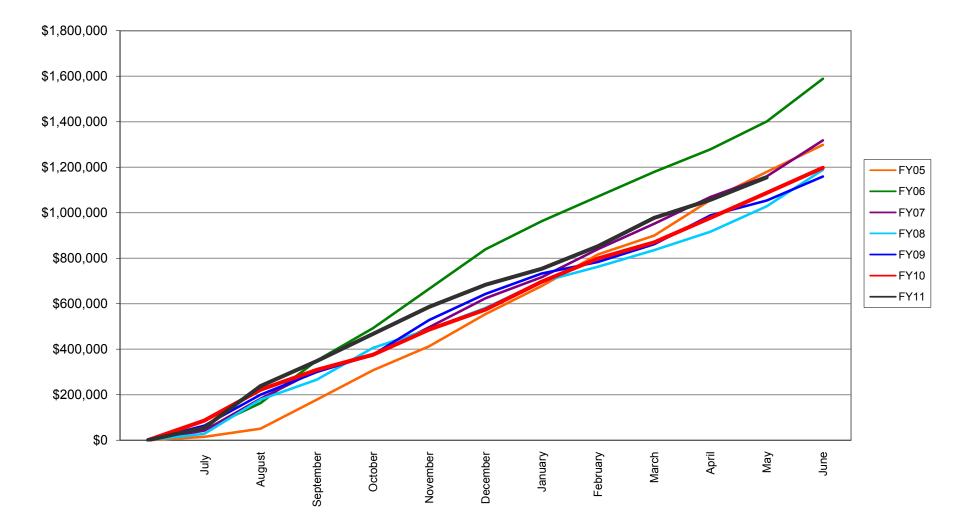
^{3.} Adjustments to record changes in Mat Maid's equity are posted only on June 30.

Mt McKinle AGRICULTURAI Statement of For Mon	L RE\ Reve	/OLVING	d E	OAN FUI xpenses)
						Fiscal
D				Мау	Ye	ear-to-Date
Revenues: Services			\$	4,642	¢	100,554
Sale of Products			Ψ	79,727		961,473
Freight				1,058		8,304
	Total	Revenues		85,427		1,070,330
Expenses:						
Personal Services Travel				26,173 -		269,867
Contractual Services				10,131		122,464
Commodities				62,413		763,167
	Total	Expenses		98,717		1,155,498
Net Earnings / (Loss)			\$	(13,290)	\$	(85,168)

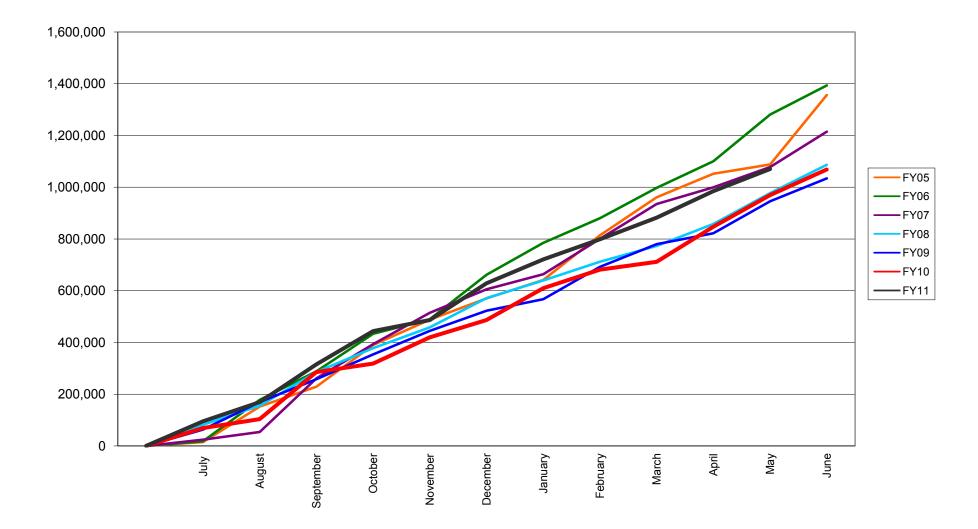
Mt. Mckinley Meat and Sausage Income(Loss) FY 2005 - FY 2011



Mt McKinley Meat and Sausage Cummulative Expenses July 2004 - May 2011



Mt Mckinley Meat and Sausage Revenue Trend July 2004 - May 2011



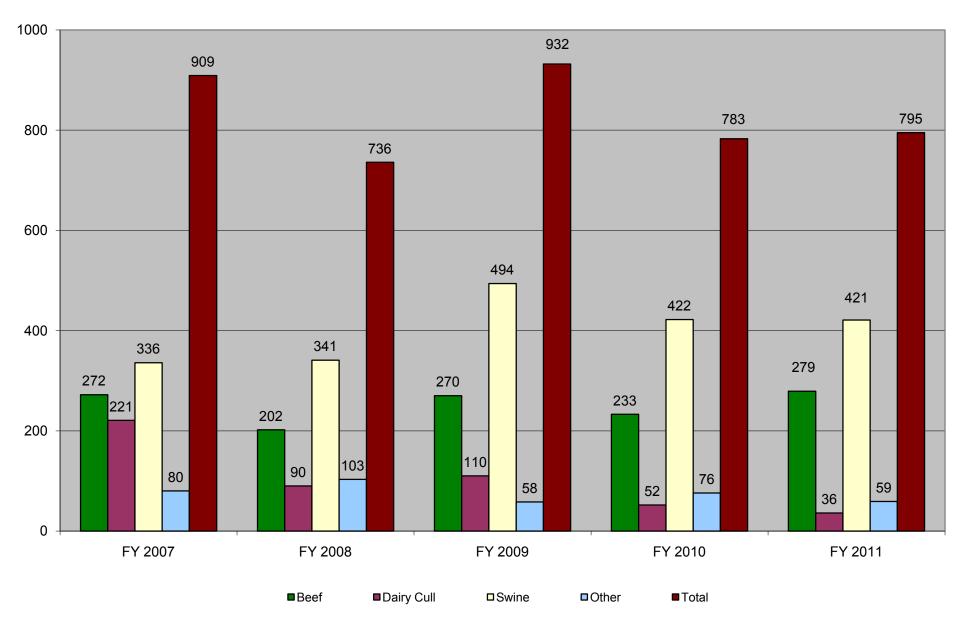
AGRICULTURAL REVOLVING LOAN FUND Loan Activity Report / Undistributed Warrants As of June 13, 2011 - FY 11

Borrowor	Borrower LO Loan # Approved Date Approved			Warrants Issued	#	Available Balance	Amount Distributed to Borrower	Undistributed Warrants		
Bollower		LUan #	Арргочец	Date	Approved	issueu	#	Dalalice	to Bollowel	warrants
Wrigley Farms, LLC	1	C-5259	7/8/2010	9/15/2010	200,000.00	176,144.10	4	23,855.90	176,144.10	0.00
Trowbridge	1	F-5197	7/8/2010	7/15/2010	165,000.00	165,000.00	4	0.00	165,000.00	0.00
Longbrake	1	F-5198	7/8/2010	7/15/2010	639,750.00	639,750.00	4	0.00	639,750.00	0.00
Longbrake	1	F-5199	7/8/2010	7/15/2010	125,000.00	125,000.00	2	0.00	125,000.00	0.00
Longbrake	1	C-5258	7/8/2010	7/15/2010	55,000.00	55,000.00	2	0.00	55,000.00	0.00
Hecker	1	F-5200	8/25/2010	9/1/2010	411,000.00	411,000.00	8	0.00	411,000.00	0.00
Hawks Farm & Garden Center, Inc	1	S-5452	2/22/2011	2/28/2011	70,000.00	25,277.50	2	44,722.50	25,277.50	0.00
Skidmore	1	F-5201	2/22/2011	3/1/2011	45,000.00	21,281.75	3	23,718.25	21,281.75	0.00
Skidmore	1	C-5260	2/22/2011	3/1/2011	12,000.00	0.00		12,000.00	0.00	0.00
Alaska Chip Co., LLC	1	S-5453	2/22/2011	3/15/2011	40,000.00	38,135.71	6	1,864.29	38,135.71	0.00
Gold Nugget Farms, Inc	1	S-5454	3/31/2011	4/1/2011	175,000.00	87,500.00	1	87,500.00	87,500.00	0.00
Butte Farms, Inc	1	S-5455	3/31/2011	4/1/2011	95,000.00	95,000.00	1	0.00	95,000.00	0.00
Wrigley Farms, LLC	1	S-5456	3/31/2011	5/1/2011	50,000.00	50,000.00	1	0.00	50,000.00	0.00
Wrigley Farms, LLC	1	C-5261	3/31/2011	5/1/2011	8,000.00	8,000.00	1	0.00	8,000.00	0.00
Williams	1	S-5457	5/5/2011	5/15/2011	70,000.00	70,000.00	2	0.00	70,000.00	0.00
Williams	1	C-5263	5/5/2011	5/15/2011	64,000.00	42,274.28	2	21,725.72	42,274.28	0.00
Church of the Living Word, Inc.	1	C-5262	5/5/2011	5/15/2011	76,000.00	76,000.00	1	0.00	76,000.00	0.00
Brost	1	S-5459	5/5/2011	6/1/2011	105,000.00	70,250.00	2	34,750.00	250.00	70,000.00
Byers	1	S-5458	5/5/2011	6/1/2011	55,000.00	46,631.48	2	8,368.52	46,631.48	0.00
								0.00		0.00
	1	1	1	TOTALS	\$2,460,750.00	\$2,202,244.82	48	\$258,505.18	\$2,132,244.82	\$70,000.00

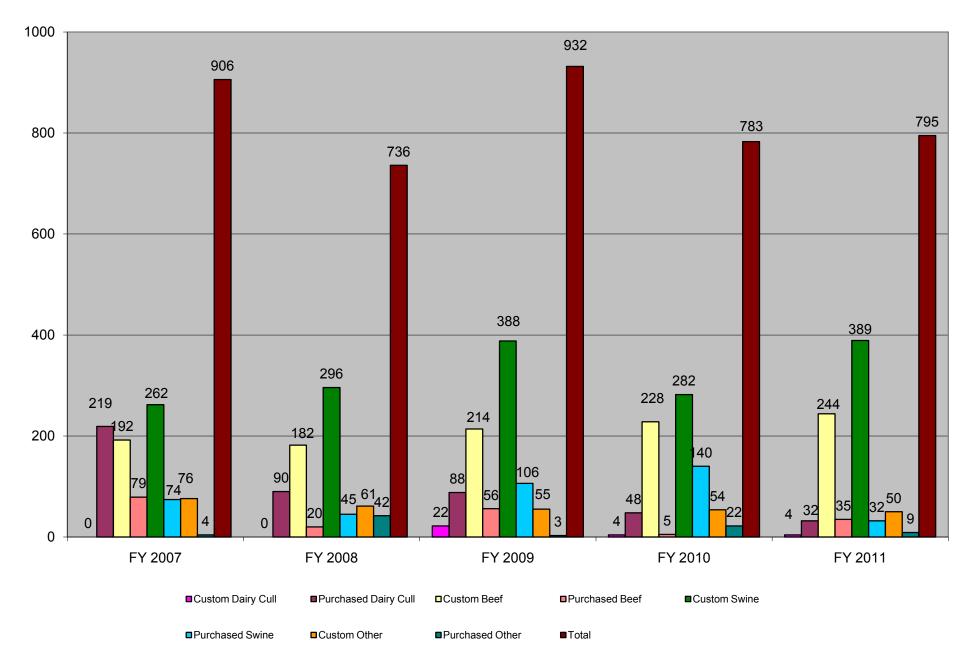
AGRICULTURAL REVOLVING LOAN FUND Loan Activity Report / Undistributed Warrants As of June 13, 2011 - FY 10

Borrower	LO	Loan #	Date Approved	Note Date	Amount Approved	Warrants Issued	#	Available Balance	Amount Distributed to Borrower	Undistributed Warrants
Brost	1	F-5180	7/9/2009	7/15/2009	530,000.00	462,922.08	2	0.00	462,922.08	0.00
Hoover	1	F-5182	7/9/2009	7/15/2009	319,000.00	319,000.00	3	0.00	319,000.00	0.00
Debenham & Rita, LLC	1	F-5181	7/9/2009	7/15/2009	630,000.00	630,000.00	3	0.00	630,000.00	0.00
Miller	3	S-5442	7/9/2009	7/15/2009	60,000.00	60,000.00	3	0.00	60,000.00	0.00
Miller	3	C-5254	7/9/2009	7/15/2009	75,000.00	75,000.00	3	0.00	75,000.00	0.00
Dubois	1	S-5441	7/9/2009		8,000.00			0.00		0.00
Amberg	1	F-5183	8/6/2009	8/15/2009	130,000.00	130,000.00	3	0.00	130,000.00	0.00
Amberg	1	C-5255	8/6/2009	8/15/2009	40,000.00	40,000.00	1	0.00	40,000.00	0.00
East	1	F-5184	8/6/2009	8/15/2009	135,000.00	135,000.00	13	0.00	135,000.00	0.00
Carlson	1	F-5185	1015/2009	11/1/2009	300,000.00	300,000.00	6	0.00	300,000.00	0.00
P&M Garden, Inc.	1	F-5186	10/15/2009	11/20/2009	400,000.00	400,000.00	2	0.00	400,000.00	0.00
Sutton	1	F-5187	11/12/2009	11/30/2009	105,000.00	105,000.00	4	0.00	105,000.00	0.00
Simineo	1	F-5188	1/21/2010	2/1/2010	235,000.00	235,000.00	3	0.00	235,000.00	0.00
Roushar	1	F-5189	1/21/2010	2/1/2010	56,000.00	56,000.00	1	0.00	56,000.00	0.00
Ag Investors, LLC		F-5190	1/21/2010	2/15/2010	186,500.00	186,500.00	22	0.00	186,500.00	0.00
Miller	3	C-5257	1/21/2010	3/24/2010	150,000.00	150,000.00	5	0.00	150,000.00	0.00
Hoover		C-5256	3/4/2010	3/15/2010	55,650.00	55,650.00	9	0.00	55,650.00	0.00
Hawks, Inc.	1	S-5443	3/4/2010	3/15/2010	50,000.00	27,230.00	3	0.00	27,230.00	0.00
Warbelow-Tack	1	F-5191	3/4/2010	3/15/2010	113,000.00	113,000.00	4	0.00	113,000.00	0.00
The Plant Kingdom, Inc.	1	F-5192	3/4/2010	3/15/2010	125,000.00	125,000.00	3	0.00	125,000.00	0.00
East	1	F-5193	3/4/2010	3/15/2010	180,000.00	180,000.00	12	0.00	180,000.00	0.00
East	1	P-1006	3/4/2010	3/15/2010	27,500.00	27,500.00	1	0.00	27,500.00	0.00
Byers	3	S-5445	3/4/2010	3/4/2010	25,000.00	25,000.00	2	0.00	25,000.00	0.00
Valley Dairy, Inc.	3	S-5444	3/4/2010	3/15/2010	200,000.00	200,000.00	6	0.00	200,000.00	0.00
Ag Investors, LLC	3	S-5446	3/4/2010	3/10/2010	50,000.00	50,000.00	1	0.00	50,000.00	0.00
Miller		F-5194	4/5/2010	4/21/2010	240,000.00	232,123.63	11	0.00	232,123.63	0.00
Wrigley Farms, Inc.	1	S-5447	4/5/2010	5/1/2010	40,000.00	40,000.00	1	0.00	40,000.00	0.00
Van Wyhe	1	F-5196	4/5/2010	4/15/2010	350,000.00	350,000.00	3	0.00	350,000.00	0.00
Wrigley Farms, Inc.	1	F-5195	4/5/2010	4/15/2010	460,000.00	460,000.00	4	0.00	460,000.00	0.00
Alaska Chip Co., LLC		S-5448	4/5/2010	4/15/2010	60,000.00	42,764.06	6	0.00	42,764.06	0.00
Brost		S-5451	5/15/2010	5/3/2010	105,000.00	70,219.98	3	0.00	70,219.98	0.00
Gold Nugget Farms, Inc.		S-5449	5/10/2010	5/3/2010	175,000.00	175,000.00	2	0.00	175,000.00	0.00
Butte Farms, Inc.		S-5450	5/1/2010	5/3/2010	95,000.00	95,000.00	1	0.00	95,000.00	0.00
								0.00		0.00
				TOTALS	\$5,710,650.00	\$5,552,909.75	146	0.00 \$0.00	\$5,552,909.75	0.00 \$0.00
				. UTALU	¥0,110,000.00	¥0,002,003.10	140	ψ0.00	₩0,00±,000.10	ψ0.00

MMM&S Slaughter Statistics by Fiscal Year and Type As of May 31, 2011 - FY11



MMM&S Custom and Purchased Statistics by Fiscal Year As of May 31, 2011 - FY11



AGRICULTURAL REVOLVING LOAN FUND Real and Personal Property Inventory 31-May-11

Former Borrower/ Date					Fa	ir Market Value a	at Repossessi	Accum	Liabi	lities		Lease I	nformation	ו			Fair Market Value					
Prospective				Placed			Mach /	Total	Dep.	Amt	Owed				Exp	Inspect					Improve-	Total
New Owner	LO	Location	Acres	in Service	Land	Buildings	Equip	Value	6/30/2010	6/30/04	То	Amount	Lessee	Lease #	Date	Date	Remarks	YF	Method	Land	ments	Value
Repossessed Inventory (accou	nt # 1062	26)																				
UNENCUMBERED ASSETS																						
Thompson, Kenai Spur Hwy	3	Kenai	7	6/3/89	29,000.00			29,000.00								Jul-10	ARLF Sale OTC #11-0	1 11	Sale price	\$14,000	NONE	\$14,00
Total Repossessed Inventor	У			-	29,000.00		-	29,000.00											-	14,000		14,00
Repossessed Property (Accour	nt # 1086	0 and Ac	cum De	epr # 10862	:)																	
UNENCUMBERED ASSETS																						
Feed Mill, Tract A-1 (10860)	3	Palmer	3	4/1/84	129,120.00	14,040.00	14,400.00	157,560.00								Dec-10	ARLF OTC #09-01	09	Min Bid	\$975,000		\$975,00
ASSETS with ASSOCIATED	PERMIT	s																				
Mt. McKinley Meat	3	Palmer	4	12/1/86	42,000.00	595,592.00	5,363.00	642,955.00	439,203.00							Dec-10	No planned disposal	05	6 Appr		1,200,000	1,200,00
LONG TERM LEASES																						
Alaska Farm Coop	3	Delta	20	9/3/93	94,080.00			94,080.00				0.50 /Yr	AK Farm	LSE-021	6/30/18	Apr-09	FS; Hanson Rd/98% o	wr 05	5 Est	\$30,000	\$777,680	\$807,68
Alaska Farm Coop	3	Delta	1	9/3/93	74,480.00			74,480.00				0.50 /Yr	AK Farm	LSE-022	6/30/18	Apr-09	FS; Delta/98% ownrsh	p 05	5 Est	40,000	36,000	76,00
																		_				
	_																	-				
Mertz Dairy, (Knopp)	1	Delta	102	7/24/91	15,150.00	304,850.00		320,000.00	231,220.00			1,400.00 /Mc	Knopp	40005	6/1/11	Oct-09		09) Est	110,000	310,000	420,00
Sub-to	tal Long	Term Lea	ises		\$183,710.00	\$304,850.00	\$0.00	\$488,560.00	\$231,220.00	\$0.00)									\$180,000	\$1,123,680	\$1,303,68
LAND OWNED BY OTHER S	TATE AC	SENCIES ·	REVEN	UE RIGHT	S ONLY																	
Umnak Slaughter Fac	1	Umnak Is	6,598	1/1/07		10,000.00		10,000.00	6,085.00			3,926.00 /Yr	BPR & AN	20043	12/31/31	Jul-99	Land owned by DOT, Bldg owned by ARLF	05	5 Est		50,000.00	50,000.0
Total - Repossessed Propert	y				354,830.00	924,482.00	19,763.00	1,299,075.00	676,509.00											1,155,000	2,373,680	3,528,68
GRAND TOTAL				-	\$202 020 00	\$024 482 00	¢10 762 00	\$1,328,075.00	\$676 E00 00											£1 160 000	\$2.373.680	\$2 E40 0
GRAND TOTAL				-	ases,esu.00	φ⊎∠4,4 8∠.00	a19,703.00	φı,3∠ö,075.00	9010,509.00											φı, 109,000	⊅∠, 373,080	 <i>φ</i> 3,342,68

LEG	<u>SEND</u>	AMTA	Agriculture Marketing Transaction Act
FCP:	Farm Conservation Plan	FS:	Fee Simple
CRP:	Conservation Recovery Program	RFP:	Request for Proposal

Subsidiary Ledger ARLF - Machinery, Equipment, and Building Inventory May 31, 2011

ASSETS with ASSOCIATED PERMITS, AGREEMENTS OR LEASES 10860 Date Date Booked FMV Accum Former Acquired Placed in on Date Acquired Depr Item LO Qty Owne by ARLF Service Each Total 6/30/2010 Location Remarks 01-Apr-84 14,400.00 14,400.00 Sale #09-01 OTC Equipment, misc 3 Feed Mill, Tract A-1 01-Apr-84 Subtotal Mach & Equip 14,400.00 ale #09-01 OTC Building 3 1 eed Mill, Tract A-1 01-Apr-84 01-Apr-84 14,040.00 14 040 00 Subtotal Building 14,040.00 Total Feed Mill, Tract A-1 28,440.00 Mertz Dairy Subtotal Mach & Equip 0.00 Building 1 Mertz 24-Jul-91 24-Jul-91 304,850.00 304,850.00 231,220.00 Subtotal Building 304,850.00 231,220.00 **Total Mertz Dairy** 304,850.00 231,220.00 Mt McKinley Meats Compressor 3 Mt. McKinley Meats 19-Aug-97 01-Oct-97 5,363.00 5,363.00 5,363.00 Subtotal Mach & Equip 5,363.00 5,363.00 Building 3 1 Mt. McKinley Meats 01-Dec-86 01-Dec-86 326,600.00 326.600.00 301.158.00 3 15,000.00 7 800 00 Boiler upgrade Mt. McKinley Meats 15.000.00 1 01-May-97 01-Oct-97 3 Mt. McKinley Meats 41,236.40 21.442.91 Boiler upgrade 25-Aug-97 01-Oct-97 41,236.40 3 48,931.70 48,931.70 Mt. McKinley Meats 01-Nov-97 25,444.54 Boiler upgrade 01-Feb-98 1 Mt. McKinley Meats 8,849.90 8,849.90 4,601.99 Boiler upgrade 3 1 01-Feb-98 01-Feb-98 Boiler upgrade 3 Mt. McKinley Meats 4,974.00 4,974.00 1 30-Jun-03 30-Jun-03 1,392.92 Roof Mt. McKinley Meats 150,000.00 150,000.00 72,000.00 3 1 30-Sep-98 01-Oct-98 Subtotal Building 595,592.00 433,840.00 **Total Mt. McKinley Meats** 600,955.00 439,203.00 Umnak Slaughter Facility Building Umnak Sightr Fac 01-Mar-95 01-Mar-95 10,000.00 10,000.00 6,085.00 Subtotal Building 10,000.00 6,085.00 **Total Umnak Slaughter Facility** 10,000.00 6,085.00

Total Accumulated Depreciation

676,509 rounded