AGRICULTURAL REVOLVING LOAN FUND

Notes to Financial Statements for July and August, 2010 - FY11

Comparative Balance Sheet

- 1. ARLF Loans Receivables increased to \$12,315,362.
- 2. \$4,311,148 was recorded as ARLF Cash.

Statement of Revenues, Expenses, and Changes in Fund Equity

- 1. \$103,312 was recorded as Interest Income on August 31, 2010.
- 2. \$5,848 was recorded as Personal Services expense for July 2010, and \$13,968 was recorded for August 2010.

Mt. McKinley Meat and Sausage Statement of Revenues and Expenses

- 1. \$40,390 was recorded as Income for July 2010, and \$109,586 was recorded as Loss in August 2010.
- 3. Year-to-Date Loss was \$69,196 on August 31, 2010.

AGRICULTURAL REVOLVING LOAN FUND Comparative Balance Sheet July 31, 2010

| | | July | | June | | | July | June |
|------------------------------------|-----|--------------|----|--------------|---------------------------------|-----|--------------|--------------|
| <u>ASSETS</u> | - | 2010 | | 2010 | <u>LIABILITIES</u> | _ | 2010 | 2010 |
| Current Assets | | | | | Short Term Liabilities | | | |
| Cash | | \$ 4,486,830 | \$ | 4,653,390 | Warrants Outstanding | | 180,271 | 1,246 |
| Receivables | | | | | Accounts Payable | | 259 | - |
| ARLF Loans | | 12,274,720 | | 11,452,505 | Accrued Payables | | 126,989 | 146,278 |
| Land Sale Contracts | | 1,501,588 | | 1,507,079 | Accrued Vacation Leave | | 29,422 | 29,422 |
| Notes Receivable | | 79,802 | | 79,802 | Trust Account | | 306 | 62,275 |
| Judgments | | 123,800 | | 123,800 | | | | |
| Accrued Interest | -1- | 107,239 | | 107,239 | Total Short Term Liabilities | | 337,247 | 239,221 |
| Accrued Penalties | -1- | 912 | | 912 | | | | |
| Leases/Accounts Receivable | -1- | - | | - | Due to Other Funds | | | |
| Protection of Collateral | | - | | - | Due to General Fund | -4- | (1,044,421) | (1,044,421) |
| Less Allowances: | | | | | Allow for AFC stock | -4- | 1,044,421 | 1,044,421 |
| Doubtful Accounts | -2- | (123,800) | | (123,800) | Due to School Fund | -4- | - - | = |
| Net Receivables | _ | 13,964,261 | | 13,147,538 | | | | |
| | | | | | Total Due to Other Funds | | - | - |
| Outstanding Loan Warrants | | 96,814 | | - | | | | |
| Repossessed Inventory | _ | 29,000 | | 29,000 | | | | |
| | _ | | - | | Long Term Liabilities | | | |
| Total Current Assets | | 18,576,906 | | 17,829,928 | Accrued Pension Adjustment | | <u> </u> | - |
| | | | | | Total Long Term Liabilities | | <u> </u> | - |
| Due from Other Funds | | | | | TOTAL LIABILITIES | | 337,247 | 239,221 |
| Due from GF | | - | | 569,939 | | | | |
| Due from Mental Health | - | | | - | | | | |
| Total Due from Other Funds | | - | | 569,939 | FUND EQUITY | | | |
| Other Assets | | | | | Fund Equity, Beginning | | 22,563,097 | 20,065,643 |
| Investments: | -3- | | | | Current Year Earnings (Loss) | _ | 79,013 | 2,497,454 |
| Alaska Farmers Coop | | 2,787,153 | | 2,787,153 | | | | |
| Mat Maid | | 992,732 | | 992,732 | | | | |
| Repossessed Property | | 1,299,075 | | 1,299,075 | TOTAL FUND EQUITY | | 22,642,109 | 22,563,097 |
| Less Accum. Deprec Other Assets | _ | (676,509) | | (676,509) | | _ | | |
| Net Other Assets | _ | 4,402,451 | | 4,402,451 | | | | |
| TOTAL ASSETS | | \$22,979,356 | | \$22,802,318 | TOTAL LIABILITIES & FUND EQUITY | | \$22,979,356 | \$22,802,318 |

Footnotes:

- 1. Adjustments to Accrued Interest, Accrued Penalties, and Leases Receivable are posted only on June 30.
- 2. The Allowance for Doubtful Accounts applies only to the principal balance.
- 3. Adjustments to record changes in Mat Maid's equity are posted only on lune 30
- Includes amounts due to other funds from: a) outstanding land sale contracts on repossessed property; and b) preferred stock issued to ARLF for ARLF and General Fund loans.

AGRICULTURAL REVOLVING LOAN FUND Statement of Revenues, Expenses, and Changes in Fund Equity For Month ended July 31, 2010

| | July | V | Fiscal ear to Date |
|--|--------------|----|-----------------------|
| Operating Revenues | July | 1 | ear to Date |
| Interest Income | \$ 49,597 | | 49,597 |
| Services (legal, clerical, loan fees, sale products) | 100 | | 100 |
| Late Payment Penalties | 939 | | 939 |
| Rents, including leasehold credits | 1,400 | | 1,400 |
| CRP Revenue | - | | - |
| Uncollectible Amounts Recovered | - | | - |
| Recovery of Expenses | - | | - |
| Fines & Forfeitures | - | | - |
| Transfers in from Other Funds | - | | - |
| Sale of Assets | - | | - |
| Total Operating Revenues | \$ 52,036 | \$ | 52,036 |
| Operating Expenses: | | | |
| Personal Services | 5,848 | | 5,848 |
| Travel | 363 | | 363 |
| Contractual Services | 7,203 | | 7,203 |
| Commodities | - | | - |
| Total Operating Expenses | \$ 13,413 | \$ | 13,413 |
| Net Operating Income (Loss) | \$ 38,623 | \$ | 38,623 |
| Non-Operating Income (Expenses): | | | |
| MMM&S Revenues | 94,593 | | 94,593 |
| Mt. McKinley Meat & Sausage Plant | (54,203) | | (54,203) |
| Mt. McKinley Meat & Sausage Plant Net Income (loss) | \$ 40,390 | \$ | 40,390 |
| Income (Loss) Investment in Mat Maid | - | | - |
| Income (Loss) Sale of Fixed Assets | - | | - |
| Bad Debt Expense | - | | - |
| Depreciation Expense | _ | | - |
| Total Non-Operating Income / (Expenses) | \$ 40,390 | \$ | 40,390 |
| Current Period Earnings (Loss) | \$ 79,013 | \$ | 79,013 |
| Fund Equity, June 30, 2010 | | | 22,563,097 |
| Fund Equity, July 31, 2010 | | | 22,642,109 |

Mt McKinley Meat and Sausage AGRICULTURAL REVOLVING LOAN FUND

Statement of Revenues and Expenses

For Month ended July 31, 2010

| | July | Yea | Fiscal ar-to-Date |
|-----------------------|--------------|-----|----------------------|
| Revenues: | | | |
| Services | \$ 5,573 | \$ | 5,573 |
| Sale of Products | 88,493 | | 88,493 |
| Freight | 527 | | 527 |
| Total Revenues | \$ 94,593 | \$ | 94,593 |
| Expenses: | | | |
| Personal Services | \$ 11,304 | \$ | 11,304 |
| Travel | - | | - |
| Contractual Services | 6,474 | | 6,474 |
| Commodities | 36,424 | | 36,424 |
| Total Expenses | \$ 54,203 | \$ | 54,203 |
| Net Earnings / (Loss) | \$ 40,390 | \$ | 40,390 |

AGRICULTURAL REVOLVING LOAN FUND **Comparative Balance Sheet** August 31, 2010

| <u>ASSETS</u> | _ | August 2010 | July 2010 | <u>LIABILITIES</u> | _ | August 2010 | July 2010 |
|------------------------------------|-----|----------------|--------------------|---------------------------------|-----|----------------|--------------|
| Current Assets | | | | Short Term Liabilities | | | |
| Cash | \$ | 4,311,148 | \$ 4,486,830 | Warrants Outstanding | | 11,090 | 180,271 |
| Receivables | | | | Accounts Payable | | 1,419 | 259 |
| ARLF Loans | | 12,315,362 | 12,274,720 | Accrued Payables | | 126,623 | 126,989 |
| Land Sale Contracts | | 1,498,258 | 1,501,588 | Accrued Vacation Leave | | 29,422 | 29,422 |
| Notes Receivable | | 75,840 | 79,802 | Trust Account | | 306 | 306 |
| Judgments | | 123,800 | 123,800 | | _ | | |
| Accrued Interest | -1- | 107,239 | 107,239 | Total Short Term Liabilities | | 168,860 | 337,247 |
| Accrued Penalties | -1- | 912 | 912 | | | | |
| Leases/Accounts Receivable | -1- | - | - | Due to Other Funds | | | |
| Protection of Collateral | | - | - | Due to General Fund | -4- | (1,044,421) | (1,044,421) |
| Less Allowances: | | | | Allow for AFC stock | -4- | 1,044,421 | 1,044,421 |
| Doubtful Accounts | -2- | (123,800) | (123,800) | Due to School Fund | -4- | - | - |
| Net Receivables | | 13,997,611 | 13,964,261 | | _ | | |
| | | | | Total Due to Other Funds | | - | - |
| Outstanding Loan Warrants | | 1,212 | 96,814 | | | | |
| Repossessed Inventory | | 29,000 | 29,000 | | | | |
| | | | | Long Term Liabilities | | | |
| Total Current Assets | | 18,338,972 | 18,576,906 | Accrued Pension Adjustment | _ | <u>-</u> | |
| | | | | Total Long Term Liabilities | _ | <u> </u> | |
| Due from Other Funds | | | | TOTAL LIABILITIES | | 168,860 | 337,247 |
| Due from GF | | - | - | | | | |
| Due from Mental Health | | <u> </u> | - | | | | |
| Total Due from Other Funds | | - | - | FUND EQUITY | | | |
| Other Assets | | | | Fund Equity, Beginning | | 22,563,097 | 22,563,097 |
| Investments: | -3- | | | Current Year Earnings (Loss) | _ | 9,466 | 79,013 |
| Alaska Farmers Coop | | 2,787,153 | 2,787,153 | | | | |
| Mat Maid | | 992,732 | 992,732 | | | | |
| Repossessed Property | | 1,299,075 | 1,299,075 | TOTAL FUND EQUITY | | 22,572,562 | 22,642,109 |
| Less Accum. Deprec Other Assets | | (676,509) | (676,509) - | | | | |
| Net Other Assets | _ | 4,402,451 | 4,402,451 | | | | |
| TOTAL ASSETS | | \$22,741,422 | \$22,979,356 | TOTAL LIABILITIES & FUND EQUITY | | \$22,741,422 | \$22,979,356 |

Footnotes:

- Adjustments to Accrued Interest, Accrued Penalties, and Leases Receivable are posted only on June 30.
 The Allowance for Doubtful Accounts applies only to the principal balance.
- 3. Adjustments to record changes in Mat Maid's equity are posted only on
- Includes amounts due to other funds from: a) outstanding land sale contracts on repossessed property; and b) preferred stock issued to ARLF for ARLF and General Fund loans.

AGRICULTURAL REVOLVING LOAN FUND

Statement of Revenues, Expenses, and Changes in Fund Equity For Month ended August 31, 2010

| | August | Y | Fiscal ear to Date |
|--|-----------------|----|-----------------------|
| Operating Revenues | | | |
| Interest Income | 53,714 | | 103,312 |
| Services (legal, clerical, loan fees, sale products) | - | | 100 |
| Late Payment Penalties | 471 | | 1,410 |
| Rents, including leasehold credits | 1,400 | | 2,800 |
| CRP Revenue | - | | - |
| Uncollectible Amounts Recovered | - | | - |
| Recovery of Expenses | - | | - |
| Fines & Forfeitures | - | | - |
| Transfers in from Other Funds | - | | - |
| Sale of Assets | - | | - |
| Total Operating Revenues | \$ 55,585 | \$ | 107,621 |
| Operating Expenses: | | | |
| Personal Services | 13,968 | | 19,815 |
| Travel | 901 | | 1,264 |
| Contractual Services | 659 | | 7,862 |
| Commodities | 18 | | 18 |
| Total Operating Expenses | \$ 15,546 | \$ | 28,960 |
| Net Operating Income (Loss) | \$ 40,039 | \$ | 78,662 |
| Non-Operating Income (Expenses): | | | |
| MMM&S Revenues | 74,105 | | 168,698 |
| Mt. McKinley Meat & Sausage Plant | (183,691) | | (237,894) |
| Mt. McKinley Meat & Sausage Plant Net Income (loss) | \$ (109,586) | \$ | (69,196) |
| Income (Loss) Investment in Mat Maid | - | | - |
| Income (Loss) Sale of Fixed Assets | - | | - |
| Bad Debt Expense | - | | - |
| Depreciation Expense | - | | - |
| Total Non-Operating Income / (Expenses) | \$ (109,586) | \$ | (69,196) |
| Current Period Earnings (Loss) | \$ (69,547) | \$ | 9,466 |
| Fund Equity, June 30, 2010 | | | 22,563,097 |
| Fund Equity, August 31, 2010 | | | 22,572,562 |

Mt McKinley Meat and Sausage AGRICULTURAL REVOLVING LOAN FUND

Statement of Revenues and Expenses

For Month ended August 31, 2010

| | | | | Fiscal |
|-----------------------|---------------|-----------------|----|------------|
| | | August | Ye | ar-to-Date |
| Revenues: | | | | |
| Services | | \$ 7,081 | \$ | 12,655 |
| Sale of Products | | 66,468 | | 154,961 |
| Freight | | 555 | | 1,082 |
| Т | otal Revenues | \$ 74,105 | \$ | 168,698 |
| Expenses: | | | | |
| Personal Services | | \$ 26,335 | \$ | 37,640 |
| Travel | | - | | - |
| Contractual Services | | 8,134 | | 14,608 |
| Commodities | | 149,221 | | 185,646 |
| Т | otal Expenses | \$ 183,691 | \$ | 237,894 |
| Net Earnings / (Loss) | | \$ (109,586) | \$ | (69,196) |

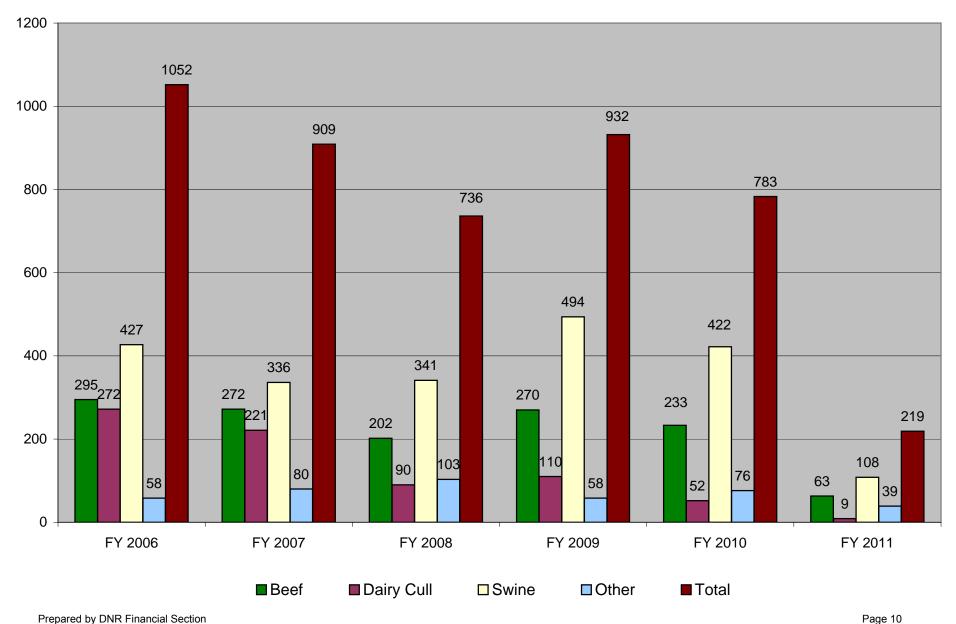
AGRICULTURAL REVOLVING LOAN FUND Loan Activity Report / Undistributed Warrants As of September 30, 2010 - FY 11

| Borrower | Borrower LO | | er LO | | Date Approved | Note Date | Amount Approved | Warrants Issued | # | Available Balance | Amount Distributed to Borrower | Undistributed Warrants |
|--------------------|-------------|--------|-----------|-----------|------------------|----------------|--------------------|--------------------|----------------|----------------------|--------------------------------------|---------------------------|
| | | | TT . | | PP | | | | | | | |
| Wrigley Farms, LLC | 1 | C-5259 | 7/8/2010 | 9/15/2010 | 200,000.00 | 0.00 | 0 | 200,000.00 | 0.00 | 0.00 | | |
| Trowbridge | 1 | F-5197 | 7/8/2010 | 7/15/2010 | 165,000.00 | 165,000.00 | 4 | 0.00 | 165,000.00 | 0.00 | | |
| Longbrake | 1 | F-5198 | 7/8/2010 | 7/15/2010 | 639,750.00 | 639,750.00 | 4 | 0.00 | 639,750.00 | 0.00 | | |
| Longbrake | 1 | F-5199 | 7/8/2010 | 7/15/2010 | 125,000.00 | 0.00 | 0 | 125,000.00 | 0.00 | 0.00 | | |
| Longbrake | 1 | C-5258 | 7/8/2010 | 7/15/2010 | 55,000.00 | 55,000.00 | 2 | 0.00 | 55,000.00 | 0.00 | | |
| Hecker | 1 | F-5200 | 8/25/2010 | 9/1/2010 | 411,000.00 | 349,965.84 | 4 | 61,034.16 | 349,965.84 | 0.00 | | |
| | | | | | | | | | | | | |
| | | | | | | | | | | | | |
| | | | | | | | | | | | | |
| | | | | | | | | | | | | |
| | | | | | | | | | | | | |
| | | | | | | | | 0.00 | | 0.00 | | |
| | | | | | | | | 0.00 | | 0.00 | | |
| | | | | TOTALS | \$1,595,750.00 | \$1,209,715.84 | 14 | \$386,034.16 | \$1,209,715.84 | \$0.00 | | |
| | | | | | | | | | | | | |

AGRICULTURAL REVOLVING LOAN FUND Loan Activity Report / Undistributed Warrants As of September 30, 2010 - FY 10

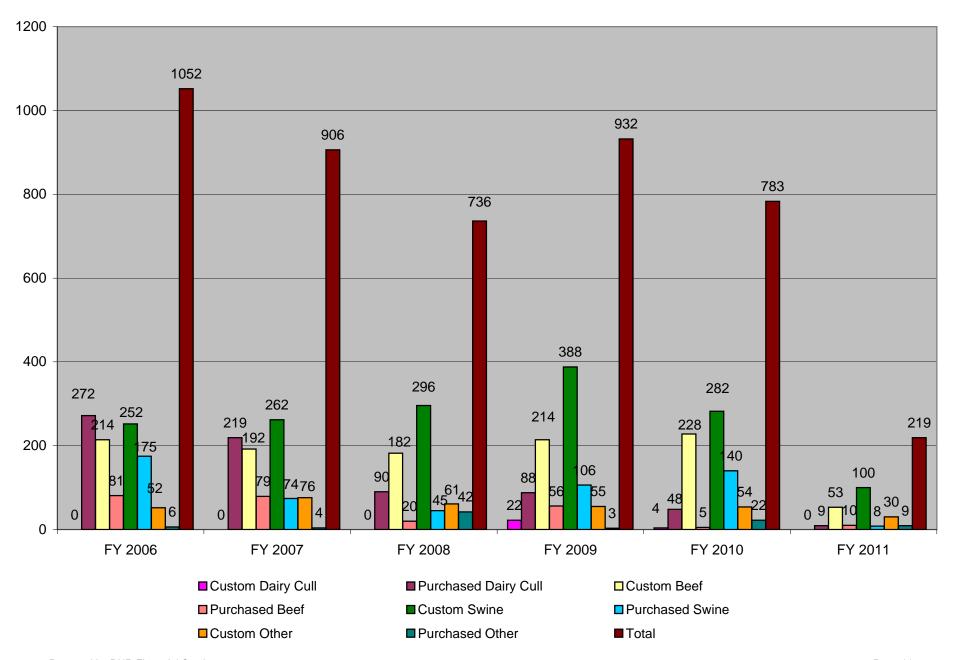
| Borrower | LO Loan# | | Date Approved | Note Date | Amount Approved | Warrants Issued | # | Available Balance | Amount Distributed to Borrower | Undistributed Warrants |
|------------------------|----------|--------|------------------|--------------|--------------------|--------------------|-----|----------------------|--------------------------------------|---------------------------|
| | | | | | | | | | | |
| Brost | 1 | F-5180 | 7/9/2009 | 7/15/2009 | 530,000.00 | 462,922.08 | 2 | 0.00 | 462,922.08 | 0.00 |
| Hoover | 1 | F-5182 | 7/9/2009 | 7/15/2009 | 319,000.00 | 319,000.00 | 3 | 0.00 | 319,000.00 | 0.00 |
| Debenham | 1 | F-5181 | 7/9/2009 | 7/15/2009 | 630,000.00 | 630,000.00 | 3 | 0.00 | 630,000.00 | 0.00 |
| Miller | 3 | S-5442 | 7/9/2009 | 7/15/2009 | 60,000.00 | 60,000.00 | 3 | 0.00 | 60,000.00 | 0.00 |
| Miller | 3 | C-5254 | 7/9/2009 | 7/15/2009 | 75,000.00 | 75,000.00 | 3 | 0.00 | 75,000.00 | 0.00 |
| Dubois | 1 | S-5441 | 7/9/2009 | | 8,000.00 | | | 0.00 | | 0.00 |
| Amberg | 1 | F-5183 | 8/6/2009 | 8/15/2009 | 130,000.00 | 130,000.00 | 3 | 0.00 | 130,000.00 | 0.00 |
| Amberg | 1 | C-5255 | 8/6/2009 | 8/15/2009 | 40,000.00 | 40,000.00 | 1 | 0.00 | 40,000.00 | 0.00 |
| East | 1 | F-5184 | 8/6/2009 | 8/15/2009 | 135,000.00 | 135,000.00 | 13 | 0.00 | 135,000.00 | 0.00 |
| Carlson | 1 | F-5185 | 1015/2009 | 11/1/2009 | 300,000.00 | 300,000.00 | 6 | 0.00 | 300,000.00 | 0.00 |
| P&M Garden Services | 1 | F-5186 | 10/15/2009 | 11/20/2009 | 400,000.00 | 400,000.00 | 2 | 0.00 | 400,000.00 | 0.00 |
| Sutton | 1 | F-5187 | 11/12/2009 | 11/30/2009 | 105,000.00 | 105,000.00 | 4 | 0.00 | 105,000.00 | 0.00 |
| Simineo | 1 | F-5188 | 1/21/2010 | 2/1/2010 | 235,000.00 | 235,000.00 | 3 | 0.00 | 235,000.00 | 0.00 |
| Roushar | 1 | F-5189 | 1/21/2010 | 2/1/2010 | 56,000.00 | 56,000.00 | 1 | 0.00 | 56,000.00 | 0.00 |
| Agricultural Investors | 1 | F-5190 | 1/21/2010 | 2/15/2010 | 186,500.00 | 186,500.00 | 22 | 0.00 | 186,500.00 | 0.00 |
| Miller | 3 | C-5257 | 1/21/2010 | 3/24/2010 | 150,000.00 | 150,000.00 | 5 | 0.00 | 150,000.00 | 0.00 |
| Hoover | 1 | C-5256 | 3/4/2010 | 3/15/2010 | 55,650.00 | 25,198.80 | 7 | 30,451.20 | 25,198.80 | 0.00 |
| Hawks | 1 | S-5443 | 3/4/2010 | 3/15/2010 | 50,000.00 | 27,230.00 | 3 | 0.00 | 27,230.00 | 0.00 |
| Warbelow-Tack | 1 | F-5191 | 3/4/2010 | 3/15/2010 | 113,000.00 | 113,000.00 | 4 | 0.00 | 113,000.00 | 0.00 |
| The Plant Kingdom | 1 | F-5192 | 3/4/2010 | 3/15/2010 | 125,000.00 | 30,657.00 | 2 | 94,343.00 | 30,657.00 | 0.00 |
| East | 1 | F-5193 | 3/4/2010 | 3/15/2010 | 180,000.00 | 177,885.27 | 11 | 2,114.73 | 177,885.27 | 0.00 |
| East | 1 | P-1006 | 3/4/2010 | 3/15/2010 | 27,500.00 | 27,500.00 | 1 | 0.00 | 27,500.00 | 0.00 |
| Byers | 3 | S-5445 | 3/4/2010 | 3/4/2010 | 25,000.00 | 25,000.00 | 2 | 0.00 | 25,000.00 | 0.00 |
| Valley Dairy | 3 | S-5444 | 3/4/2010 | 3/15/2010 | 200,000.00 | 200,000.00 | 6 | 0.00 | 200,000.00 | 0.00 |
| Agricultural Investors | 3 | S-5446 | 3/4/2010 | 3/10/2010 | 50,000.00 | 50,000.00 | 1 | 0.00 | 50,000.00 | 0.00 |
| Miller | 3 | F-5194 | 4/5/2010 | 4/20/2010 | 240,000.00 | 232,123.63 | 11 | 7,876.37 | 232,123.63 | 0.00 |
| Wrigley Farms | 1 | S-5447 | 4/5/2010 | 5/1/2010 | 40,000.00 | 40,000.00 | 1 | 0.00 | 40,000.00 | 0.00 |
| Van Wyhes | 1 | F-5196 | 4/5/2010 | 4/15/2010 | 350,000.00 | 350,000.00 | 3 | 0.00 | 350,000.00 | 0.00 |
| Wrigley Farms | 1 | F-5195 | 4/5/2010 | 4/15/2010 | 460,000.00 | 460,000.00 | 4 | 0.00 | 460,000.00 | 0.00 |
| Alaska Chip | 1 | S-5448 | 4/5/2010 | 4/15/2010 | 60,000.00 | 42,764.06 | 6 | 17,235.94 | 42,764.06 | 0.00 |
| Brost | 1 | S-5451 | 5/15/2010 | 5/3/2010 | 105,000.00 | 70,219.98 | 3 | 0.00 | 70,219.98 | 0.00 |
| Gold Nugget Farms | 1 | S-5449 | 5/10/2010 | 5/3/2010 | 175,000.00 | 175,000.00 | 2 | 0.00 | 175,000.00 | 0.00 |
| Butte Farms | 1 | S-5450 | 5/1/2010 | 5/3/2010 | 95,000.00 | 95,000.00 | 1 | 0.00 | 95,000.00 | 0.00 |
| | | | | | | | | | | |
| | | | | | | | | 0.00 | | 0.00 |
| | | | | | | | | 0.00 | | 0.00 |
| | | | | TOTALS | \$5,710,650.00 | \$5,426,000.82 | 142 | \$152,021.24 | \$5,426,000.82 | \$0.00 |

MMM&S Slaughter Statistics by Fiscal Year and Type As of August 31, 2010 - FY11

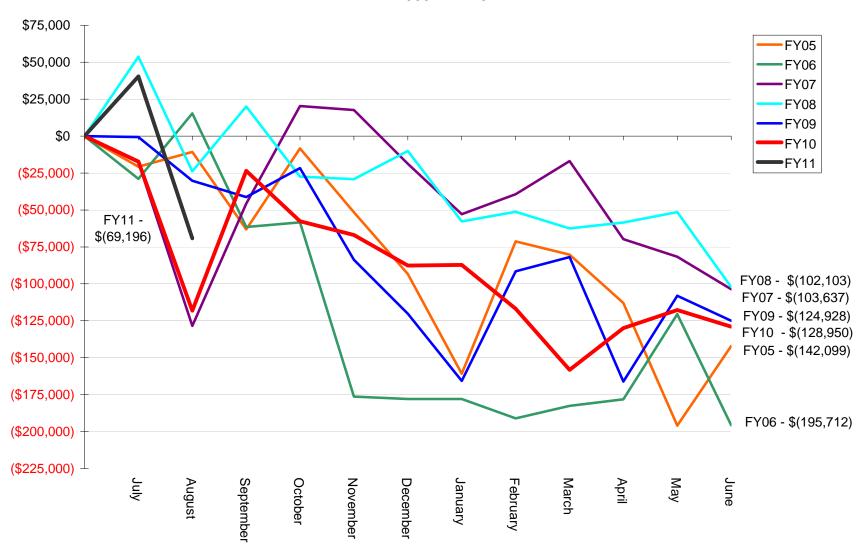


Prepared by DNR Financial Section

MMM&S Custom and Purchased Statistics by Fiscal Year As of August 31, 2010 - FY11

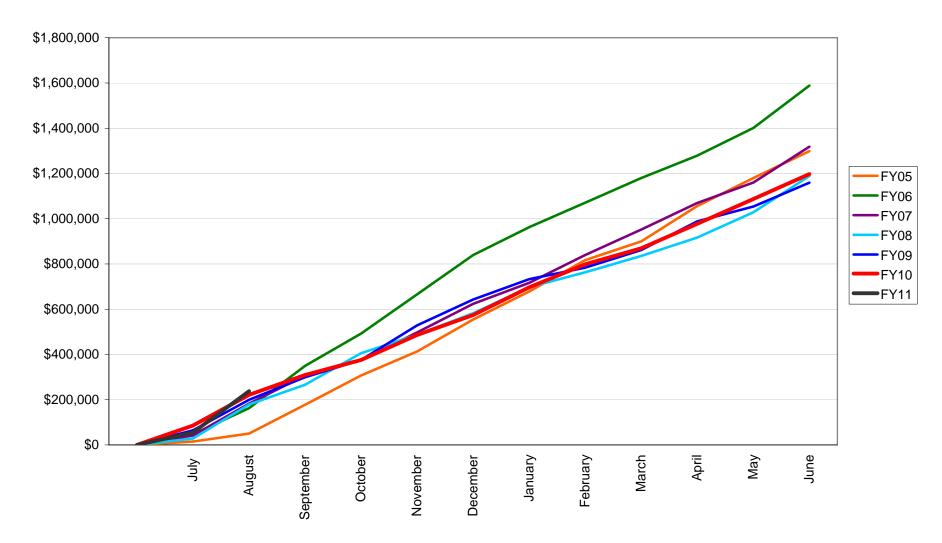


Mt. Mckinley Meat and Sausage Income(Loss) FY 2005 - FY 2011



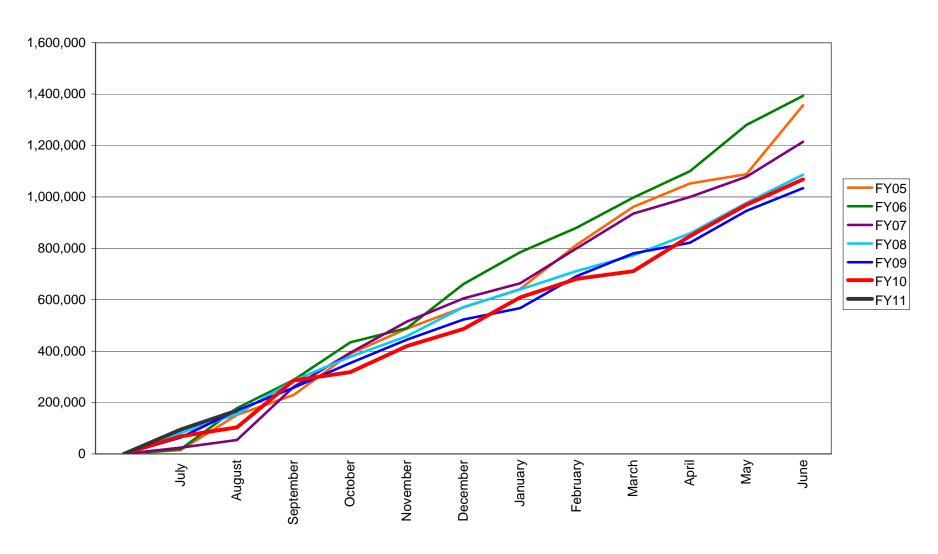
Prepared by DNR Financial Section Page 12

Mt McKinley Meat and Sausage Cumulative Expenses July 2004 - August 2010



Prepared by DNR Financial Section Page 13

Mt Mckinley Meat and Sausage Revenue Trend July 2004 - August 2010



Prepared by DNR Financial Section Page 14

AGRICULTURAL REVOLVING LOAN FUND Real and Personal Property Inventory

31-Aug-10

| Former Borrower/ | | Date | | Fair Market Value a | | | Accum | Liabilitie | | | Lease Inf | formation | | | | | | Fair Mai | ket Value | |
|---|---------------|-------------------------|---------------|---------------------|-----------------|----------------|-------------------|-------------------|-----------|--------------|--------------|-----------|-------------|-----------------|--|-------|-----------|-------------|-------------------|----------------|
| Prospective New Owner | LO Location | Placed Acres in Service | Land | Buildings | Mach / Equip | Total Value | Dep. 6/30/2010 | Amt Ov 6/30/04 | wed To | Amount | Lessee | Lease # | Exp Date | Inspect Date | Remarks | VD. | Method | Land | Improve- ments | Total Value |
| | LO LOCATION | Acres III Service | Lanu | Buildings | Equip | value | 6/30/2010 | 6/30/04 | 10 | Amount | Lessee | Lease # | Date | Date | Remarks | IIK | netriou | Lanu | ments | value |
| Repossessed Inventory (account # 10626) | | | | | | | | | | | | | | | | | | | | |
| UNENCUMBERED ASSETS | | | | | | | | | | | | | | | | | | | | |
| Thompson, Kenai Spur Hwy | 3 Kenai | 7 6/3/89 | 29,000.00 | | | 29,000.00 | | | | | | | | Jul-10 | ARLF Sale OTC #10-01 | 10 Sa | ale price | \$14,000 | NONE | \$14,00 |
| Total Repossessed Inventory | | | 29,000.00 | | _ | 29,000.00 | | | | | | | | | | | _ | 14,000 | _ | 14,000 |
| Repossessed Property (Account # 10860 and Accum Depr # 10862) | | | | | | | | | | | | | | | | | | | | |
| UNENCUMBERED ASSETS | | | | | | | | | | | | | | | | | | | | |
| Feed Mill, Tract A-1 (10860) | 3 Palmer | 3 4/1/84 | 129,120.00 | 14,040.00 | 14,400.00 | 157,560.00 | | | | | | | | Aug-10 | ARLF OTC #09-01 | 09 N | /lin Bid | \$975,000 | | \$975,00 |
| ASSETS with ASSOCIATED PERMITS | | | • | | | • | | | | | | | | | • | • | | | | |
| Mt. McKinley Meat | 3 Palmer | 4 12/1/86 | 42,000.00 | 595,592.00 | 5,363.00 | 642,955.00 | 439,203.00 |) | | | | | | Aug-10 | No planned disposal | 05 | Appr | | 1,200,000 | 1,200,00 |
| LONG TERM LEASES | | | | | | | | | | | | | | | | | | | | |
| Alaska Farm Coop | 3 Delta | 20 9/3/93 | 94,080.00 | | | 94,080.00 | | | | 0.50 /Yr | AK Farm Coop | LSE-021 | 6/30/18 | Apr-09 | FS; Hanson Rd/98% ownr | sl 05 | Est | \$30,000 | \$777,680 | \$807,68 |
| Alaska Farm Coop | 3 Delta | 1 9/3/93 | 74,480.00 | | | 74,480.00 | | | | 0.50 /Yr | AK Farm Coop | LSE-022 | 6/30/18 | Apr-09 | FS; Delta/98% ownrshp | 05 | Est | 40,000 | 36,000 | 76,00 |
| | | | | | | | | | | | | | | | | | | | | |
| | | | | | | | | | | | | | | | | | | | | |
| | | | | | | | | | | | | | | | | | | | | |
| Mertz Dairy, (Knopp) | 3 Delta | 102 7/24/91 | 15,150.00 | 304,850.00 | | 320,000.00 | 231,220.00 | | 1 | ,400.00 /Mo | Knopp | 40005 | 6/1/11 | Oct-09 | | 09 | Est | 110,000 | 310,000 | 420,000 |
| Sub-total Long Term Leases | | | \$183,710.00 | \$304,850.00 | \$0.00 | \$488,560.00 | \$231,220.00 | \$0.00 | | | | | | | | | | \$180,000 | \$1,123,680 | \$1,303,68 |
| LAND OWNED BY OTHER STATE AGENCIES - REVENUE RIGHTS ONLY | | | | | | | | | | | | | | | | | | | | |
| Jmnak Slaughter Fac | 1 Umnak Is | 6,598 1/1/07 | | 10,000.00 | | 10,000.00 | 6,085.00 | | 3 | s,926.00 /Yr | BPR & ANM | 20043 | 12/31/31 | | Land owned by DOT, Bldg owned by ARLF | | Est | | 50,000.00 | 50,000.0 |
| Total - Repossessed Property | | | 354,830.00 | 924,482.00 | 19,763.00 | 1,299,075.00 | 676,509.00 |) | | | | | | | | | | 1,155,000 | 2,373,680 | 3,528,68 |
| | - | | - | · | | | | | | | | | | | | | | | | |
| GRAND TOTAL | | | \$383,830.00 | \$924,482.00 | \$19,763.00 | \$1,328,075.00 | \$676,509.00 | <u> </u> | | | | | | | | | | \$1,169,000 | \$2,373,680 | \$3,542,68 |

Prepared by DNR Financial Section Page 15

LEGEND FCP: Farm Conservation Plan CRP: Conservation Recovery Program AMTA: Agriculture Marketing Transaction Act FS: Fee Simple RFP: Request for Proposal

Subsidiary Ledger ARLF - Machinery, Equipment, and Building Inventory July 31, 2010

ASSETS with ASSOCIATED PERMITS, AGREEMENTS OR LEASES 10860

| | | | Former | Date Acquired | Date Placed in | | 14,400.00 14,400.00 14,400.00 | | | |
|----------------------------|----|-----|----------------------|------------------|-------------------|-----------|--------------------------------------|-----------|----------|-----------------|
| Item | LO | Qty | Owner | by ARLF | Service | Each | Total | 6/30/2010 | Location | Remarks |
| Equipment, misc | 3 | | Feed Mill, Tract A-1 | 01-Apr-84 | 01-Apr-84 | 14,400.00 | 14,400.00 | | | Sale #09-01 OTC |
| Subtotal Mach & Equip | | | | | | | 14,400.00 | | | |
| Building | 3 | 1 | Feed Mill, Tract A-1 | 01-Apr-84 | 01-Apr-84 | 14,040.00 | 14,040.00 | | | Sale #09-01 OTC |
| Subtotal Building | | | | | | | 14,040.00 | | | |
| Total Feed Mill, Tract A-1 | | | | | | | 28,440.00 | | | |

| Mertz Dairy | | | | | | | | | |
|--------------------------------|---|---|--------------------|-------------|-----------|------------|------------------|-----------------|--|
| · | | | | | | | | | 1 |
| | | | | | | | | | |
| Subtotal Mach & Equip | | | | | | | 0.00 | | |
| - · · · | _ | | | | | | | | 1 |
| Building Subtate Building | 3 | 1 | Mertz | 24-Jul-91 | 24-Jul-91 | 304,850.00 | 304,850.00 | 231,220.00 | |
| Subtotal Building | | | | 1 | | | 304,850.00 | 231,220.00 | , |
| Total Mertz Dairy | | | | | | | 304,850.00 | 231,220.00 | |
| | | | | | | | | | |
| Mt McKinley Meats | | | | | | | | | |
| | | | | | | | | | 1 |
| Compressor | 3 | 1 | Mt. McKinley Meats | 19-Aug-97 | 01-Oct-97 | 5,363.00 | 5,363.00 | 5,363.00 | |
| Subtotal Mach & Equip | | | | | | | 5,363.00 | 5,363.00 | |
| | | | | | | | | | |
| Building | 3 | 1 | Mt. McKinley Meats | 01-Dec-86 | 01-Dec-86 | 326,600.00 | 326,600.00 | 301,158.00 | |
| Boiler upgrade | 3 | 1 | Mt. McKinley Meats | 01-May-97 | 01-Oct-97 | 15,000.00 | 15,000.00 | 7,800.00 | |
| Boiler upgrade | 3 | 1 | Mt. McKinley Meats | 25-Aug-97 | 01-Oct-97 | 41,236.40 | 41,236.40 | 21,442.91 | |
| Boiler upgrade | 3 | 1 | Mt. McKinley Meats | 01-Nov-97 | 01-Feb-98 | 48,931.70 | 48,931.70 | 25,444.54 | <u>. </u> |
| Boiler upgrade | 3 | 1 | Mt. McKinley Meats | 01-Feb-98 | 01-Feb-98 | 8,849.90 | 8,849.90 | 4,601.99 | |
| Boiler upgrade | ε | 1 | Mt. McKinley Meats | 30-Jun-03 | 30-Jun-03 | 4,974.00 | 4,974.00 | 1,392.92 | |
| Roof | ε | 1 | Mt. McKinley Meats | 30-Sep-98 | 01-Oct-98 | 150,000.00 | 150,000.00 | 72,000.00 | |
| Subtotal Building | | | | | | | 595,592.00 | 433,840.00 | |
| Total Mt. McKinley Meats | | | | | | | 600,955.00 | 439,203.00 | |
| ,, | | | | | | | 211,11111 | | |
| Umnak Slaughter Facility | | | | | | | | | |
| Building | 1 | 1 | Umnak Sightr Fac. | 01-Mar-95 | 01-Mar-95 | 10,000.00 | 10,000.00 | 6,085.00 | |
| Subtotal Building | • | | uo. | 31 11101 30 | 0.1.1.00 | .0,000.00 | 10,000.00 | 6.085.00 | i |
| <u> </u> | | | _1 | L | | | ., | , | |
| Total Umnak Slaughter Facility | | | | | | | <u>10,000.00</u> | <u>6,085.00</u> | |

Total Accumulated Depreciation 676,509 rounded