AGRICULTURAL REVOLVING LOAN FUND

Notes to Financial Statements for February, 2012 - FY12

Statement of Revenues, Expenses, and Changes in Fund Equity

- 1. \$34,973 was recorded as Interest Income. Total Interest Income for July 2011 through February 2012 is \$420,522.
- 2. (\$44,688) was recorded as ARLF operating expenses. Contractual Services included \$8,857 paid through RSA for legal services and \$9,322 paid for December 2011/January 2012 accounting support.
- 3. Net Operating Loss was (\$7,798). Mt. McKinley Meat and Sausage Plant Loss for the period (Non-Operating Activity) was recorded at (\$79,277).

Comparative Balance Sheet

- 1. \$4,813,967 was ARLF Cash balance on February 29, 2012. For comparison, ARLF Cash balance on February 28, 2011 was \$4,815,983.
- 2. \$12,407,772 was ARLF Loans Receivable account balance. For comparison, ARLF Loans Receivable balance on February 28, 2011 was \$12,023,013.

Mt. McKinley Meat and Sausage Plant Statement of Revenues and Expenses

- 1. \$37,695 was recorded as Total Revenues for the month.
- 2. (\$116,972) was recorded as Total Expenses for the month.
- 3. Fiscal Year-to-Date Loss is (\$84,254).

Loan Activity/Cash outflows

1. \$1,082,800 is the total amount of loans approved since the beginning of the fiscal year through February 29, 2012.

AGRICULTURAL REVOLVING LOAN FUND

Statement of Revenues, Expenses, and Changes in Fund Equity For Month ended February 29, 2012

	February	Fiscal Year to Date
Operating Revenues		
Interest Income	\$ 34,973	\$ 420,522
Services (legal, clerical, loan fees, sale products)	150	650
Late Payment Penalties	367	6,425
Rents, including leasehold credits	1,400	15,126
CRP Revenue	-	-
Uncollectible Amounts Recovered	-	-
Recovery of Expenses	-	35
Fines & Forfeitures	-	-
Transfers in from Other Funds	-	-
Sale of Assets	-	-
Total Operating Revenues	36,891	442,758
Operating Expenses:		
Personal Services	22,507	125,446
Travel	438	3,077
Contractual Services	20,998	85,464
Commodities	746	2,007
Total Operating Expenses	44,688	215,994
Net Operating Income (Loss)	(7,798)	226,763
Non-Operating Income (Expenses):		
MMM&S Revenues	37,695	892,081
Mt. McKinley Meat & Sausage Plant	(116,972)	(976,335)
Mt. McKinley Meat & Sausage Plant Net Income (loss)	(79,277)	(84,254)
Income (Loss) Investment in Mat Maid	-	1
Income (Loss) Sale of Fixed Assets	-	-
Bad Debt Expense	-	-
Depreciation Expense	-	-
Total Non-Operating Income / (Expenses)	(79,277)	(84,254)
Current Period Earnings (Loss)	\$ (87,075)	\$ 142,509
Fund Equity, June 30, 2011		\$ 22,726,980
Fund Equity, February 29, 2012		\$ 22,869,489

AGRICULTURAL REVOLVING LOAN FUND Comparative Balance Sheet February 29, 2012

	February	January			February	January		
<u>ASSETS</u>	2012	 2012	<u>LIABILITIES</u>		2012	2012		
Current Assets			Short Term Liabilities					
Cash	\$ 4,813,967	\$ 5,038,844	Warrants Outstanding	\$	41,017	\$ 56,196		
Receivables			Accounts Payable		-	446		
ARLF Loans	12,407,772	12,158,687	Accrued Payables		152,428	152,428		
Land Sale Contracts	1,422,477	1,423,425	Accrued Vacation Leave		30,705	30,705		
Notes Receivable	59,559	59,559	Trust Account					
Judgments	123,800	123,800						
Accrued Interest	-1- 108,895	108,895	Total Short Term Liabilities		224,150	239,776		
Accrued Penalties	-1- 942	942						
Leases/Accounts Receivab	l -1	-	Due to Other Funds					
Protection of Collateral	-	-	Due to General Fund	-4-	(1,044,421)	(1,044,421)		
Less Allowances:			Allow for AFC stock	-4-	1,044,421	1,044,421		
Doubtful Accounts	-2- (123,815)	(123,815)	Due to School Fund	-4-	-	-		
Net Receivables	13,999,631	13,751,494						
			Total Due to Other Funds		-	-		
Outstanding Loan Warrants	162,381	13,425						
Repossessed Inventory	29,000	29,000						
			Long Term Liabilities					
Total Current Assets	19,004,979	18,832,763	Accrued Pension Adjustment					
			Total Long Term Liabilities					
Due from Other Funds			TOTAL LIABILITIES		224,150	239,776		
Due from GF	-	-						
Due from Mental Health		 						
Total Due from Other Funds	-	-	FUND EQUITY					
Other Assets			Fund Equity, Beginning		22,726,980	22,726,980		
Investments:	-3-		Current Year Earnings (Loss)		142,509	229,584		
Alaska Farmers Coop	2,787,153	2,787,153						
Mat Maid	715,359	990,275						
Repossessed Property	1,299,075	1,299,075	TOTAL FUND EQUITY		22,869,489	22,956,564		
Less Accum. Deprec Other Assets	(712,927)	 (712,927) -						
Net Other Assets	4,088,660	4,363,576						
TOTAL ASSETS	\$23,093,639	\$23,196,339	TOTAL LIABILITIES & FUND EQUITY	,	\$23,093,639	\$23,196,339		

Footnotes:

- Adjustments to Accrued Interest, Accrued Penalties, and Leases
 Receivable are posted only on June 30.
 The Allowance for Doubtful Accounts applies only to the principal balance.
- 3. Adjustments to record changes in Mat Maid's equity are posted only on
- 4. Includes amounts due to other funds from: a) outstanding land sale contracts on repossessed property; and b) preferred stock issued to ARLF for ARLF and General Fund loans.

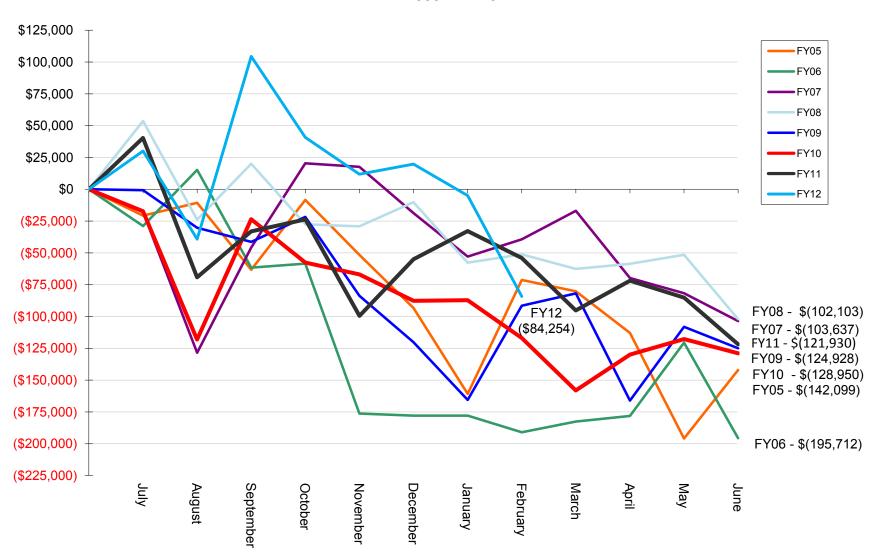
Mt McKinley Meat and Sausage AGRICULTURAL REVOLVING LOAN FUND

Statement of Revenues and Expenses

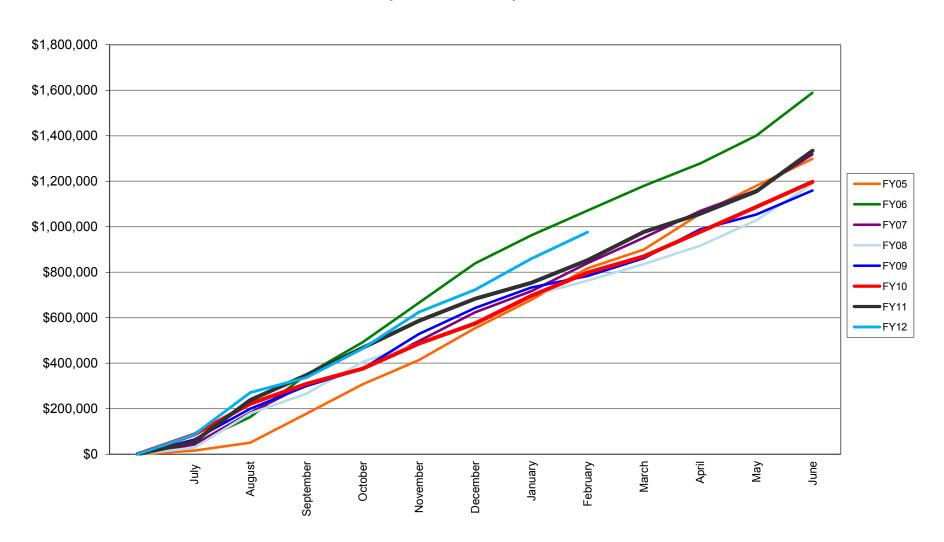
For Month ended February 29, 2012

				Fiscal			
		F	ebruary	Year-to-Date			
Revenues:	_						
Services		\$	6,571	\$	93,532		
Sale of Products			30,230		791,692		
Freight	_		894		6,857		
	Total Revenues		37,695		892,081		
Expenses:							
Personal Services			25,945		196,918		
Travel			-		-		
Contractual Services			12,283		95,391		
Commodities	_		78,743		684,027		
	Total Expenses		116,972		976,335		
Net Earnings / (Loss)	_	\$	(79,277)	\$	(84,254)		

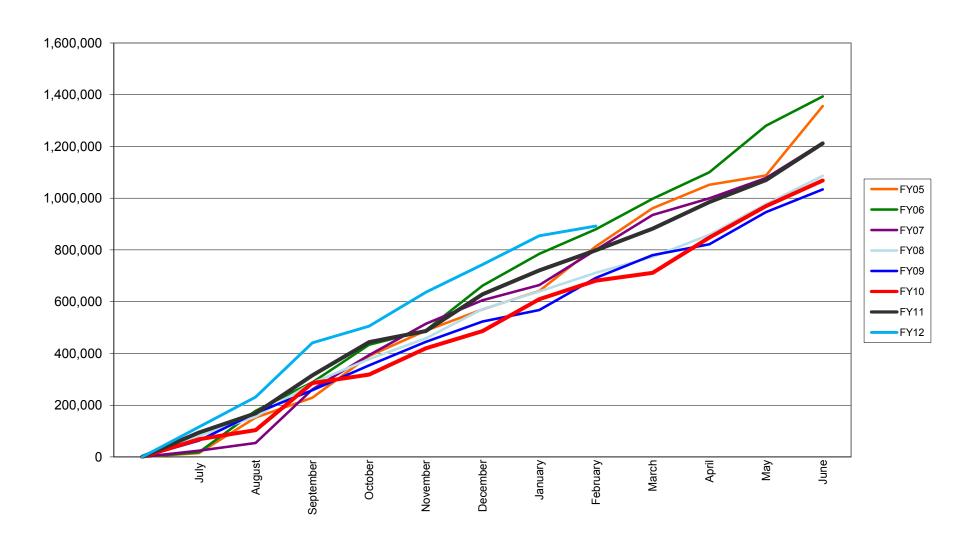
Mt. Mckinley Meat and Sausage Income(Loss) FY 2005 - FY 2012



Mt McKinley Meat and Sausage Cumulative Expenses July 2004 - February 2012



Mt Mckinley Meat and Sausage Revenue Trend July 2004 - February 2012



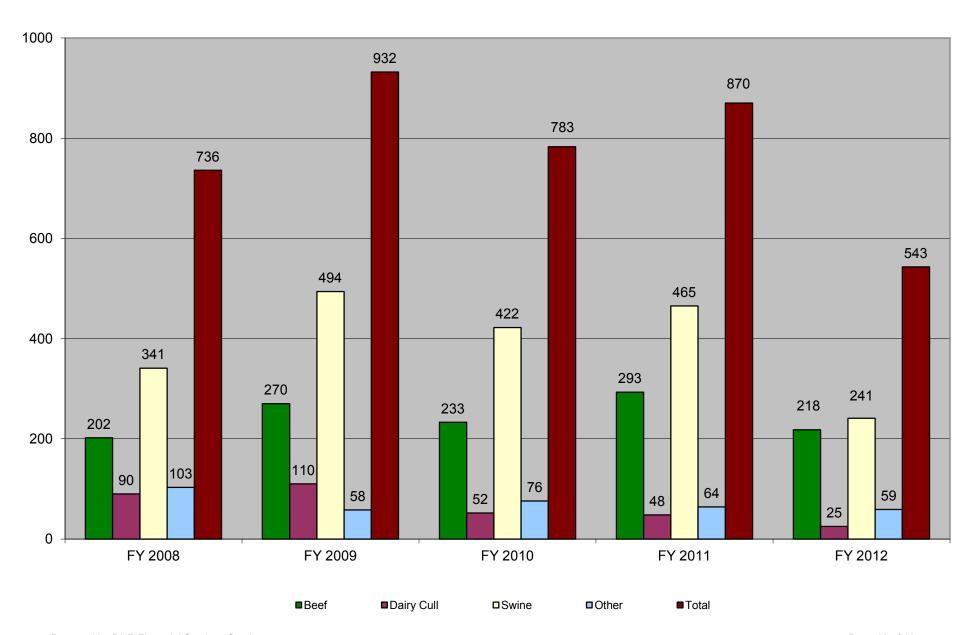
AGRICULTURAL REVOLVING LOAN FUND Loan Activity Report / Undistributed Warrants As of March 09, 2012 - FY 12

			Date	Note	Amount	Warrants		Available	Amount Distributed	Undistributed
Borrower	LO	Loan #	Approved	Date	Approved	Issued	ssued #		to Borrower	Warrants
Church of the Living Word,										
Inc.	1	F-5202	6/22/2011	7/1/2011	75,000.00	75,000.00	2	0.00	75,000.00	0.00
Wrigley Farms, LLC	1	P-1007	8/4/2011	8/15/2011	175,000.00	175,000.00	5	0.00	175,000.00	0.00
Brost	1	C-5265	8/24/2011	9/1/2011	18,000.00	18,000.00	2	0.00	18,000.00	0.00
Havemeister	1	S-5460	8/24/2011	10/21/2011	100,000.00	13,400.00	1	86,600.00	13,400.00	0.00
Havemeister	1	F-5205	8/24/2011	10/21/2011	400,000.00	276,185.60	4	123,814.40	276,185.60	0.00
Roushar	1	C-5264	10/3/2011	10/15/2011	20,000.00	20,000.00	1	0.00	20,000.00	0.00
Meurer	1	F-5203	10/3/2011	10/15/2011	164,800.00	164,800.00	1	0.00	164,800.00	0.00
Amberg	1	F-5204	10/3/2011	10/15/2011	80,000.00	30,451.60	2	49,548.40	30,451.60	0.00
Alaska Chip Co., LLC	1	S-5461	1/30/2012	2/29/2012	50,000.00	305.60	1	49,694.40	0.00	305.60
								0.00		0.00
				TOTALS	\$1,082,800.00	\$773,142.80	19	\$309,657.20	\$772,837.20	\$305.60

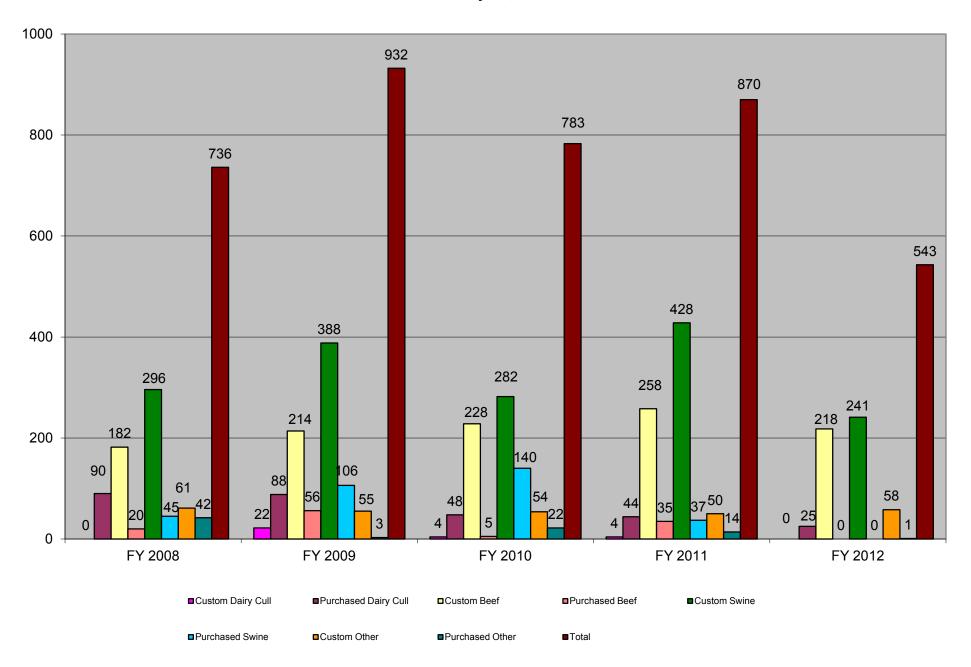
AGRICULTURAL REVOLVING LOAN FUND Loan Activity Report / Undistributed Warrants As of March 09, 2012 - FY 11

			Data	Ness	A		Wannanta		Accellable	Amount	l la distallante d
Borrower	LO	Loan #	Date Approved	Note Date	Amount Approved		Warrants Issued	#	Available Balance	Distributed to Borrower	Undistributed Warrants
Bellower	25751151		Аррготой	Duto	Аррготой		100000	-"	Dalarios	to Bollower	Warranto
Wrigley Farms, LLC	1	C-5259	7/8/2010	9/15/2010	200,000.00		200,000.00	5	0.00	200,000.00	0.00
Trowbridge	1	F-5197	7/8/2010	7/15/2010	165,000.00		165,000.00	4	0.00	165,000.00	0.00
Longbrake	1	F-5198	7/8/2010	7/15/2010	639,750.00		639,750.00	4	0.00	639,750.00	0.00
Longbrake	1	F-5199	7/8/2010	7/15/2010	125,000.00		125,000.00	2	0.00	125,000.00	0.00
Longbrake	1	C-5258	7/8/2010	7/15/2010	55,000.00		55,000.00	2	0.00	55,000.00	0.00
Hecker	1	F-5200	8/25/2010	9/1/2010	411,000.00		411,000.00	8	0.00	411,000.00	0.00
Hawks Farm & Garden Center, Inc	1	S-5452	2/22/2011	2/28/2011	70,000.00		25,277.50	2	0.00	25,277.50	0.00
Skidmore	1	F-5201	2/22/2011	3/1/2011	45,000.00		33,331.75	4	11,668.25	33,331.75	0.00
Skidmore	1	C-5260	2/22/2011	3/1/2011	12,000.00		12,000.00	1	0.00	12,000.00	0.00
Alaska Chip Co., LLC	1	S-5453	2/22/2011	3/15/2011	40,000.00		38,135.71	6	0.00	38,135.71	0.00
Gold Nugget Farms, Inc	1	S-5454	3/31/2011	4/1/2011	175,000.00		175,000.00	2	0.00	175,000.00	0.00
Butte Farms, Inc	1	S-5455	3/31/2011	4/1/2011	95,000.00		95,000.00	1	0.00	95,000.00	0.00
Wrigley Farms, LLC	1	S-5456	3/31/2011	5/1/2011	50,000.00		50,000.00	1	0.00	50,000.00	0.00
Wrigley Farms, LLC	1	C-5261	3/31/2011	5/1/2011	8,000.00		8,000.00	1	0.00	8,000.00	0.00
Williams	1	S-5457	5/5/2011	5/15/2011	70,000.00		70,000.00	2	0.00	70,000.00	0.00
Williams	1	C-5263	5/5/2011	5/15/2011	64,000.00		64,000.00	2	0.00	64,000.00	0.00
Church of the Living Word, Inc.	1	C-5262	5/5/2011	5/15/2011	76,000.00		76,000.00	1	0.00	76,000.00	0.00
					·	modified 09/13/2011	,			,	
Brost	1	S-5459	5/5/2011	6/1/2011	105,000.00	70,250	70,250.00	2	0.00	70,250.00	0.00
Byers	1	S-5458	5/5/2011	6/1/2011	55,000.00		46,631.48	2	8,368.52	46,631.48	0.00
									0.00		0.00
	19	<u> </u>		TOTALS	\$2.460.7E0.00		\$2.250.276.44	52	\$20,036.77	\$2.2E0.276.44	\$0.00
	19			IUIALS	\$2,460,750.00	<u> </u>	\$2,359,376.44	52	⊅∠∪,∪30. //	\$2,359,376.44	\$0.00

MMM&S Slaughter Statistics by Fiscal Year and Type As of February 29, 2012 - FY12



MMM&S Custom and Purchased Statistics by Fiscal Year As of February 29, 2012 - FY12



AGRICULTURAL REVOLVING LOAN FUND Real and Personal Property Inventory

29-Feb-12

Liabilities

Lease Information

AMTA: Agriculture Marketing Transaction Act
FS: Fee Simple
RFP: Request for Proposal

Fair Market Value at Repossession

\$383,830.00 \$924,482.00 \$19,763.00 \$1,328,075.00 \$712,927.00

TOTALCI DOLLOWCIA			Date		all Market Value			Accum	LIUDIII			LCU3C II	HOIMAGON				-		i ali marke		
Prospective New Owner	LO Location	Acros	Placed	Land	Buildings	Mach / Equip	Total Value	Dep. 6/30/2011	Amt 6/30/11	Owed To	Amount	Lessee	Lease #	Exp Date	Inspect Date	Remarks	YR	Method	Land	Improve- ments	Total Value
		Acres	III Sel VICE	Lanu	Buildings	Equip	value	0/30/2011	0/30/11	10	Amount	Lessee	Lease #	Date	Date	Kemarks	LIK	WELLIOU	Lanu	ments	value
epossessed Inventory (account #	10626)																				
UNENCUMBERED ASSETS																					
																	1 1				
Γhompson, Kenai Spur Hwy	3 Kenai	7	6/3/89	29,000.00			29,000.00								Jul-10	ARLF Sale OTC #11-01	11	Sale price	\$14,000	NONE	\$14,0
Total Repossessed Inventory				29,000.00		=	29,000.00											=	14,000	:	14,0
Repossessed Property (Account # *	10860 and Accu	m Depr	# 10862)																		
		•	•																		
UNENCUMBERED ASSETS																					
Feed Mill, Tract A-1 (10860)	3 Palmer	3	4/1/84	129,120.00	14,040.00	14,400.00	157,560.00								Dec-10	ARLF OTC #09-01	09	Min Bid	\$975,000	l	\$975,00
ASSETS with ASSOCIATED PER	RMITS																				
Mt. McKinley Meat	3 Palmer	4	12/1/86	42,000.00	595,592.00	5,363.00	642,955.00	463.027.00							Dec-10	No planned disposal	05	Appr		1,200,000	1,200,00
LONG TERM LEASES	1 0 11 0		12/1/00	.2,000.00	000,002.00	0,000.00	0.12,000.00	100,021.00							200 10	ino piannoa alopodal	100	7,001		.,200,000	1,200,00
										т т							1				
Alaska Farm Coop	3 Delta	20		94,080.00			94,080.00					AK Farm C				FS; Hanson Rd/98% own		Est	\$30,000	\$777,680	,
Alaska Farm Coop	3 Delta	1	9/3/93	74,480.00			74,480.00				0.50 /Yr	AK Farm C	LSE-022	6/30/18	Apr-09	FS; Delta/98% ownrshp	05	Est	40,000	36,000	76,00
																					L
																					L
																					i
																					i
Mertz Dairy, (Knopp)	1 Delta	102	7/24/91	15,150.00	304.850.00		320,000.00	243,414.00			1.400.00 /Md	Knopp	40005	7/1/12	Oct-09		09	Est	110,000	310,000	420,00
	Long Term Lea		112-1101	\$183,710.00	\$304,850.00	\$0.00	\$488,560.00	\$243,414.00	£0.00		1,400.00 71110	таторр	40000	771712	000 00		00	Lot			
Sub-total	Long Term Lea	ses		\$103,710.00	\$304,650.00	\$0.00	\$400,300.00	\$243,414.00	\$0.00										\$100,000	\$1,123,000	\$1,303,00
LAND OWNED BY OTHER STAT	E AGENCIES - R	EVENUE	RIGHTS	ONLY																	,
																Land owned by DOT,					i
Jmnak Slaughter Fac	1 Umnak Is	6,598	1/1/07		10,000.00		10,000.00	6,485.00			3,926.00 /Yr	BPR & AN	20043	12/31/31	Jul-99	Bldg owned by ARLF	05	Est		50,000.00	50,000.0
Total - Repossessed Property				354.830.00	924.482.00	19.763.00	1.299.075.00	712.927.00	rounded										1.155.000	2,373,680	3,528,68
. c.u c.pccccoocu i i opcity				00.,000.00	02.,402.00	.0,.00.00	.,200,070.00	,5 _ 1 . 0 0											.,,		3,320,00

LEGEND
FCP: Farm Conservation Plan
CRP: Conservation Recovery Program

Prepared by DNR Financial Services Section

GRAND TOTAL

\$1,169,000 \$2,373,680 \$3,542,680

Fair Market Value

Subsidiary Ledger ARLF - Machinery, Equipment, and Building Inventory February 29, 2012

ASSETS with ASSOCIATED PERMITS, AGREEMENTS OR LEASES 10860

			Former	Date Acquired	Date Placed in	Booked FMV on Date Acquired		Accum Depr		
Item	LO	Qty	Owner	by ARLF	Service	Each	Total	6/30/2011	Location	Remarks
Equipment, misc	3		Feed Mill, Tract A-1	01-Apr-84	01-Apr-84	14,400.00	14,400.00			
Subtotal Mach & Equip							14,400.00			
Building	3	1	Feed Mill, Tract A-1	01-Apr-84	01-Apr-84	14,040.00	14,040.00			
Subtotal Building							14,040.00			
Total Feed Mill, Tract A-1							28,440.00			

Mertz Dairy									
Milk tank, 1000	1	11	Mertz	01-Nov-92		1,000.00	1,000.00		
Subtotal Mach & Equip							1,000.00		
Building	1	1	Mertz	24-Jul-91	24-Jul-91	304,850.00	304,850.00	243,414.00	
Subtotal Building						,	304,850.00	243,414.00	
Total Mertz Dairy			•	•	•		305.850.00	243.414.00	<u> </u>
Total Mertz Dairy							303,030.00	243,414.00	
Mt McKinley Meats									
Compressor	3	1	Mt. McKinley Meats	19-Aug-97	01-Oct-97	5,363.00	5,363.00	5,363.00	
Subtotal Mach & Equip			ĺ	Ü		,	5,363.00	5,363.00	
							·		
Building	3	1	Mt. McKinley Meats	01-Dec-86	01-Dec-86	326,600.00	326,600.00	314,222.00	
Boiler upgrade	3	1	Mt. McKinley Meats	01-May-97	01-Oct-97	15,000.00	15,000.00	8,400.00	
Boiler upgrade	3	1	Mt. McKinley Meats	25-Aug-97	01-Oct-97	41,236.40	41,236.40	23,092.37	
Boiler upgrade	3	1	Mt. McKinley Meats	01-Nov-97	01-Feb-98	48,931.70	48,931.70	27,401.80	
Boiler upgrade	3	1	Mt. McKinley Meats	01-Feb-98	01-Feb-98	8,849.90	8,849.90	4,955.99	
Boiler upgrade	3	1	Mt. McKinley Meats	30-Jun-03	30-Jun-03	4,974.00	4,974.00	1,591.88	
Roof	3	1	Mt. McKinley Meats	30-Sep-98	01-Oct-98	150,000.00	150,000.00	78,000.00	
Subtotal Building							595,592.00	457,664.04	
Total Mt. McKinley Meats							600,955.00	463,027.04	
Umnak Slaughter Facility									
Building	1	1	Umnak Slghtr Fac.	01-Mar-95	01-Mar-95	10,000.00	10,000.00	6,485.00	
Subtotal Building			· ·				10,000.00	6,485.00	
Total Umnak Slaughter Facility				<u>-</u>	<u>-</u>		10,000.00	<u>6,485.00</u>	

Total Accumulated Depreciation rounded to 712,927