AGRICULTURAL REVOLVING LOAN FUND

Notes to Financial Statements for February, 2013 - FY13

Statement of Revenues, Expenses, and Changes in Fund Equity

- 1. \$28,042 was recorded as interest income. For comparison, January 2013 interest income was \$56,815. Total interest income for July 2012 through February 2013 is \$426,215.
- 2. \$(43,540) was recorded as ARLF operating expenses. Contractual services included \$15,481 paid through RSA for legal services and \$10,789 for accounting support.
- 3. Net operating loss was \$(14,841).

Mt. McKinley Meat and Sausage Plant income for the period (Non-Operating Activity) was recorded at \$1,813. Sale of a repossessed property in Delta resulted in a gain of \$204,008.

Comparative Balance Sheet

- 1. \$6,260,452 was ARLF cash balance on February 28, 2013. For comparison, ARLF cash balance on February 29, 2012 was \$4,813,967.
- 2. \$12,359,928 was ARLF loans receivable account balance. For comparison, ARLF loans receivable balance on February 29, 2012 was \$12,407,772.

Mt. McKinley Meat and Sausage Plant Statement of Revenues and Expenses

- 1. \$166,179 was recorded as Total Revenues for the month. For comparison, January 2013 revenue account balance was \$78,519.
- 2. \$(164,365) was recorded as Total Expenses for the month. For comparison, January 2013 expenses account balance was \$(147,604).
- 3. Fiscal Year-to-Date Loss is \$(90,439).

Loan Activity/Cash outflows

1. \$338,000 is the total amount of loans approved since the beginning of the fiscal year 2013. \$226,460 approved earlier for financing a sale of a leased asset is excluded from the total after the buyer chose another method of financing.

AGRICULTURAL REVOLVING LOAN FUND Statement of Revenues, Expenses, and Changes in Fund Equity For Month ended February 28, 2013

	February	Fiscal Year to Date
Operating Revenues		
Interest Income	\$ 28,042	\$ 426,215
Services (legal, clerical, loan fees, sale products)	-	9,107
Late Payment Penalties	656	4,826
Rents, including leasehold credits	-	15,126
CRP Revenue	-	-
Uncollectible Amounts Recovered	-	-
Recovery of Expenses Fines & Forfeitures	-	-
	-	-
Transfers in from Other Funds	-	-
Sale of Assets		-
Total Operating Revenues	28,699	455,274
Operating Expenses:		
Personal Services	11,833	85,702
Travel	244	4,625
Contractual Services	31,436	159,055
Commodities	27	4,659
Total Operating Expenses	43,540	254,041
Net Operating Income (Loss)	(14,841)	201,233
Non-Operating Income (Expenses):		
MMM&S Revenues	166,179	1,053,834
Mt. McKinley Meat & Sausage Plant	(164,365)	(1,144,273)
Mt. McKinley Meat & Sausage Plant Net Income (loss)	1,813	(90,439)
Income (Loss) Investment in Mat Maid		(9,605)
Income (Loss) Sale of Fixed Assets	204,008	204,008
Bad Debt Expense	201,000	201,000
Depreciation Expense	-	
Total Non-Operating Income / (Expenses)	205,821	103,964
Current Period Earnings (Loss)	\$ 190,980	\$ 305,197
Fund Equity, June 30, 2012		\$ 22,864,474
Fund Equity, February 28, 2013		\$ 23,169,671

AGRICULTURAL REVOLVING LOAN FUND Comparative Balance Sheet February 28, 2013

	February		January		February	January	
ASSETS .	2013 2013		2013	<u>LIABILITIES</u>	2013	2013	
Current Assets				Short Term Liabilities			
Cash	\$ 6,260,452	\$	6,015,550	Warrants Outstanding	\$ 45,067	\$ 1,996	
Receivables				Accounts Payable	27,269	606	
ARLF Loans	12,359,928		12,547,727	Accrued Payables	134,621	134,621	
Land Sale Contracts	1,326,408		1,326,805	Accrued Vacation Leave	41,291	41,291	
Notes Receivable	47,986		47,986	Trust Account		268,400	
Judgments	-		-				
Accrued Interest -1-	118,472		118,472	Total Short Term Liabilities	248,247	446,913	
Accrued Penalties -1-	2,493		2,493				
Leases/Accounts Recei -1-	-		-	Due to Other Funds			
Protection of Collateral	-		-	Due to General Fund -3	- (1,044,421)	(1,044,421	
Less Allowances:				Allow for AFC stock -3	- 1,044,421	1,044,421	
Doubtful Accounts -2-	-	-	-	Due to School Fund -3	- <u> </u>		
Net Receivables	13,855,288		14,043,484				
				Total Due to Other Funds	0.00	0.00	
Outstanding Loan Warrants	-		-				
Repossessed Inventory	29,000		29,000				
				Long Term Liabilities			
Total Current Assets	20,144,740	20,088,034		Accrued Pension Adjustmer	11		
				Total Long Term Liabilities			
Due from Other Funds				TOTAL LIABILITIES	248,247	446,913	
Due from GF	-		-				
Due from Mental Health	-						
Total Due from Other Funds	-		-	FUND EQUITY			
Other Assets				Fund Equity, Beginning	22,864,474	22,864,474	
Investments:				Current Year Earnings (Loss)	305,197	114,217	
Alaska Farmers Coop	2,787,153		2,787,153	· · · ·			
Repossessed Property	979,075		1,299,075	TOTAL FUND EQUITY	23,169,671	22,978,691	
Less Accum. Deprec Other Assets	(493,050)		(748,658)				
Net Other Assets	3,273,178		3,337,570				
TOTAL ASSETS	\$23,417,918		\$23,425,604	TOTAL LIABILITIES & FUND EQUITY	\$23,417,918	\$23,425,604	

Footnotes:

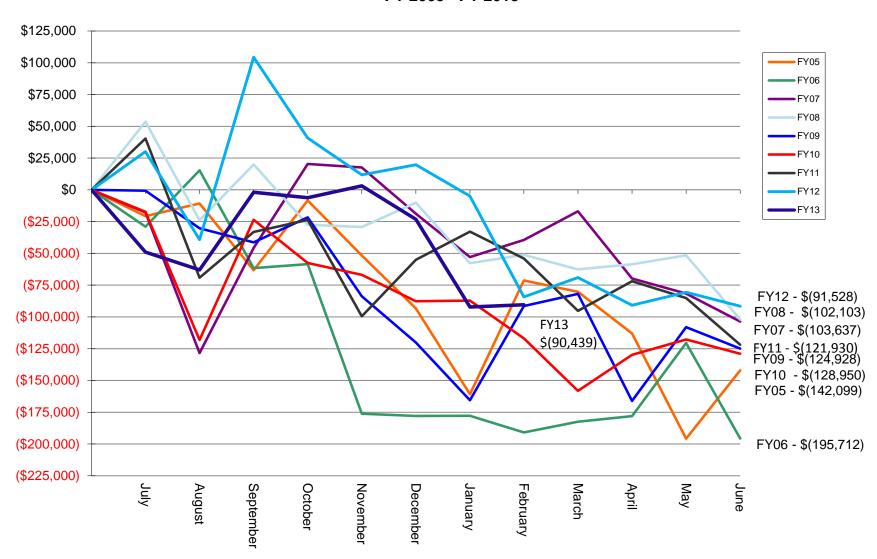
- 1. Adjustments to Accrued Interest, Accrued Penalties, and Leases Receivable are posted only on June 30.
- 2. The Allowance for Doubtful Accounts applies only to the principal balance.
- Includes amounts due to other funds from: a) outstanding land sale contracts on repossessed property; and b) preferred stock issued to ARLF for ARLF and General Fund loans.

Mt McKinley Meat and Sausage AGRICULTURAL REVOLVING LOAN FUND Statement of Revenues and Expenses

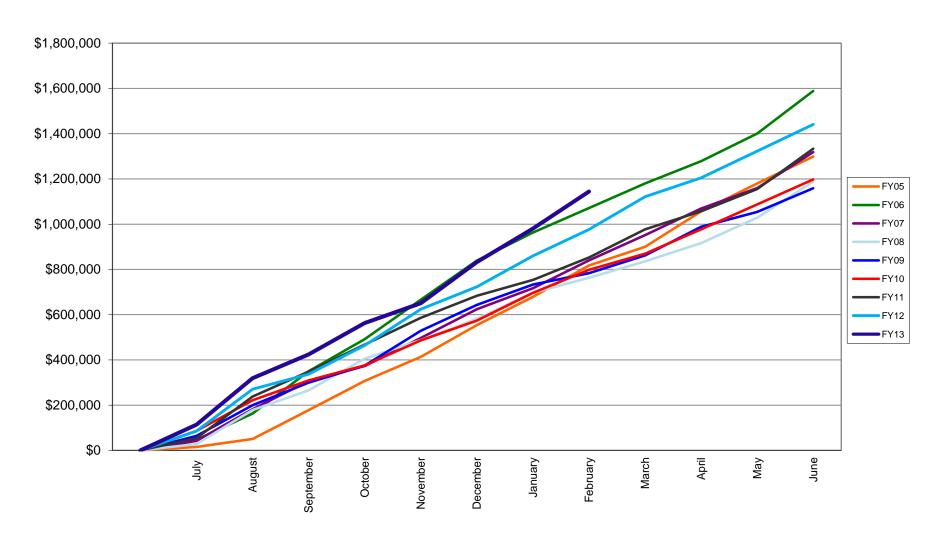
For Month ended February 28, 2013

		February	Fiscal Year-to-Date		
Revenues:					
Services		\$ 8,887	\$ 91,579		
Sale of Products		156,165	954,338		
Freight		1,127	7,917		
	Total Revenues	166,179	1,053,834		
Expenses:					
Personal Services		27,473	217,772		
Travel		-	-		
Contractual Services		8,669	93,166		
Commodities		128,223	833,335		
	Total Expenses	164,365	1,144,273		
Net Earnings / (Loss)		\$ 1,813	\$ (90,439)		

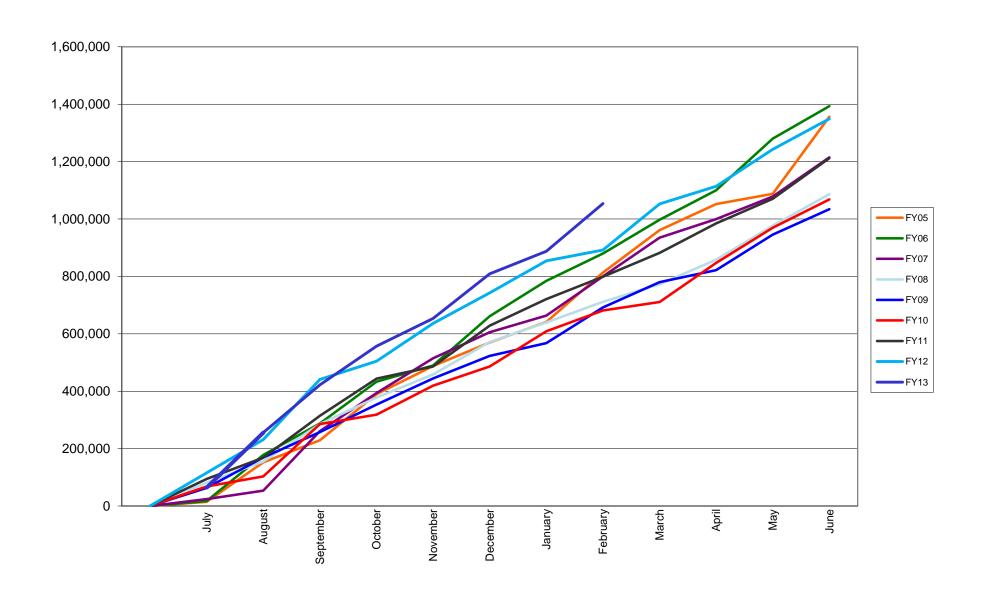
Mt. Mckinley Meat and Sausage Income(Loss) FY 2005 - FY 2013



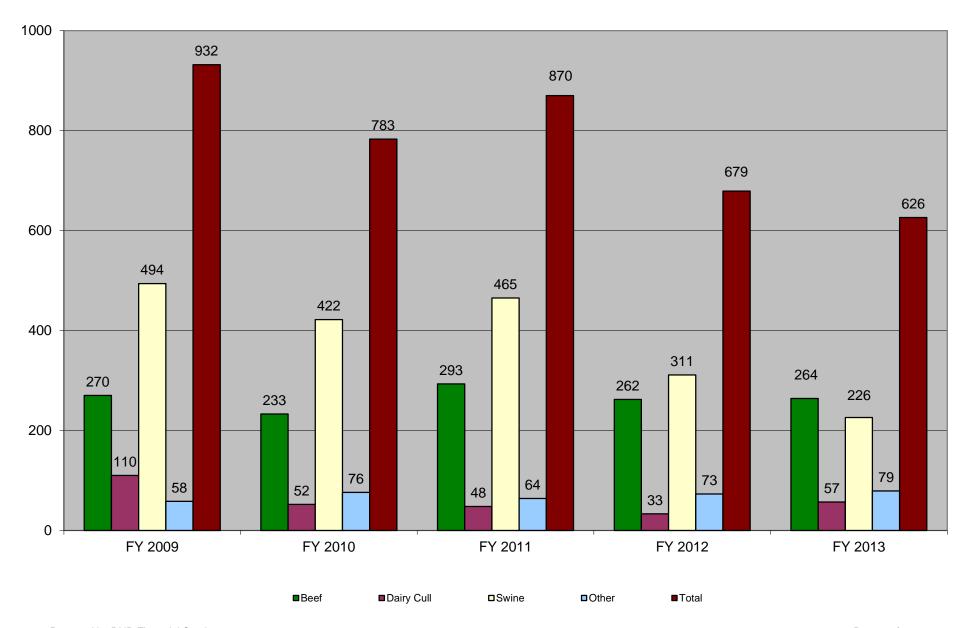
Mt McKinley Meat and Sausage Cumulative Expenses July 2004 - February 2013



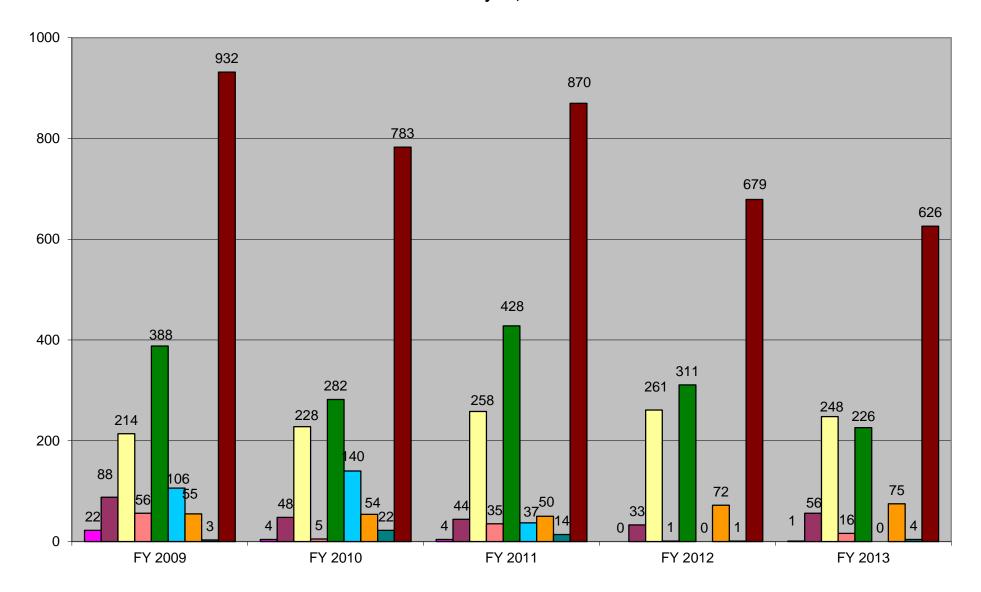
Mt Mckinley Meat and Sausage Revenue Trend July 2004 - February 2013



MMM&S Slaughter Statistics by Fiscal Year and Type As of February 28, 2013 - FY13



MMM&S Custom and Purchased Statistics by Fiscal Year As of February 28, 2013 - FY13



□Custom Dairy Cull □Purchased Dairy Cull □Custom Beef □Purchased Beef □Custom Swine □Purchased Swine □Custom Other □Purchased Other □Total

Prepared by DNR Financial Services Page 9 of 12

AGRICULTURAL REVOLVING LOAN FUND Loan Activity Report / Undistributed Warrants As of March 28, 2013 - FY 13

			Date	Note	Amount	Warrants		Available	Amount Distributed	Undistributed
Borrower	LO	Loan #	Approved	Date	Approved	Issued #		Balance	to Borrower	Warrants
Williams, Thomas	1	F-5212	8/29/2012	9/7/2012	288,000.00	288,000.00	1	0.00	288,000.00	0.00
Knopp, Paul	1		10/17/2012		226,460.00			226,460.00	0.00	0.00
Note - did n	ot n	eed ARLF	financing		(226,460.00)			(226,460.00)		
Havemeisters, Bob & Jean	1	S-5468	12/5/2012	3/5/2013	50,000.00			50,000.00		
								0.00		0.00
				TOTALS	\$338,000.00	\$288,000.00	1	\$50,000.00	\$288,000.00	\$0.00

AGRICULTURAL REVOLVING LOAN FUND Real and Personal Property Inventory 28-Feb-13

Former Borrower/				Date	Fa	ir Market Value	at Repossession	on	Accum	Liabilities		Lease I	nformation				1		Fair Marke	t Value	
Prospective				Placed			Mach /	Total	Dep.	Amt Owe				Exp	Inspect				Land/	Improve-	Total
New Owner	LO	Location	Acres	in Service	Land	Buildings	Equip	Value	6/30/2012	6/30/12 To	Amount	Lessee	Lease #	Date	Date	Remarks	YR	Method	Structures	ments	Value
Repossessed Inventory (acc	ount # 1	10626)																			
UNENCUMBERED ASSETS																					
Thompson, Kenai Spur Hwy	1	Kenai	7	6/3/89	29,000.00			29,000.00							2012	ARLF Sale OTC #11-01	12	Tax Assmt	\$32,600	NONE	\$32,600
Total Repossessed Inven	tory			=	29,000.00		=	29,000.00										=	32,600	=	32,600
Repossessed Property (Acc		0060 and	A a a um I	Done # 100)ea)																
nepossesseu Froperty (ACC	Juni # 1	ooou and	ACCUIN I	pehi # 100	002)																
UNENCUMBERED ASSET	s																				
Feed Mill, Tract A-1 (10860)	1 1	Palmer	3	4/1/84	129,120.00	14,040.00	14,400.00	157,560.00							2012	ARLF OTC #09-01	13	Tax Assmt	\$401,600		\$401,600
ASSETS with ASSOCIATE	D PERI	MITS												1			,				
Mt. McKinley Meat	1 1	Palmer	4	12/1/86	42,000.00	595,592.00	5,363.00	642,955.00	486,165.00						2012	No planned disposal	13	Tax Assmt	429,200		429,200
LONG TERM LEASES																					
Alaska Farm Coop	1 [Delta	20	9/3/93	94,080.00			94,080.00			0.50	/Yr AK Farm C	LSE-021	6/30/18	Apr-09	FS; Hanson Rd/98% own	nr 05	Est	\$30,000	\$777,680	\$807,680
Alaska Farm Coop	1 [Delta	1	9/3/93	74,480.00			74,480.00			0.50	/Yr AK Farm C	LSE-022	6/30/18	Apr-09	FS; Delta/98% ownrshp	05	Est	40,000	36,000	76,000
Sul	o-total L	ong Term	Leases		\$168,560.00	\$0.00	\$0.00	\$168,560.00	\$0.00	\$0.00									\$70,000	\$813,680	\$883,680
LAND OWNED BY OTHER	STATE	AGENCIE	S - REV	ENUE RIG	HTS ONLY																
																Land owned by DOT,					
Umnak Slaughter Fac	1 1	Umnak Is	6,598	1/1/07		10,000.00		10,000.00	6,885.00		3,926.00	/Yr BPR & AN	20043	12/31/31	Jul-99	Bldg owned by ARLF	05	Est		50,000.00	50,000.00
Total - Repossessed Prop	erty				339,680.00	619,632.00	19,763.00	979,075.00	493,050.00	rounded									900,800	863,680	1,764,480
				.=																	
GRAND TOTAL					\$368,680.00	\$619,632.00	\$19,763.00	\$1,008,075.00	\$493,050.00										\$933,400	\$863,680	\$1,797,080

LEGEND
FCP: Farm Conservation Plan
CRP: Conservation Recovery Program AMTA: Agriculture Marketing Transaction Act FS: Fee Simple RFP: Request for Proposal

Prepared by DNR Financial Services Page 11 of 12

Subsidiary Ledger ARLF - Machinery, Equipment, and Building Inventory February 28, 2013

ASSETS with ASSOCIATED PERMITS, AGREEMENTS OR LEASES 10860

			_	Date	Date	Booked		Accum		
Mana		04	Former	Acquired	Placed in	on Date A	cquired Total	Depr		B
ltem	LO	Qty	Owner	by ARLF	Service	Each		6/30/2012	Location	Remarks
Equipment, misc	1		Feed Mill, Tract A-1	01-Apr-84	01-Apr-84	14,400.00	14,400.00			
Subtotal Mach & Equip	4		Feed Mill, Tract A-1	04 4 04	04 4 04	14.040.00	14,400.00			
Building Subtatal Building	1	1	reed Willi, Tract A-1	01-Apr-84	01-Apr-84	14,040.00	14,040.00			
Subtotal Building	<u> </u>			1			14,040.00			
Total Feed Mill, Tract A-1							<u>28,440.00</u>			
It McKinley Meats										
Compressor	1	1	Mt. McKinley Meats	19-Aug-97	01-Oct-97	5,363.00	5,363.00	5,363.00		
Subtotal Mach & Equip							5,363.00	5,363.00		
Building	1	1	Mt. McKinley Meats	01-Dec-86	01-Dec-86	326,600.00	326,600.00	326,600.00		
Boiler upgrade	1	1	Mt. McKinley Meats	01-May-97	01-Oct-97	15,000.00	15,000.00	9,000.00		
Boiler upgrade	1	1	Mt. McKinley Meats	25-Aug-97	01-Oct-97	41,236.40	41,236.40	24,741.82		
Boiler upgrade	1	1	Mt. McKinley Meats	01-Nov-97	01-Feb-98	48,931.70	48,931.70	29,359.07		
Boiler upgrade	1	1	Mt. McKinley Meats	01-Feb-98	01-Feb-98	8,849.90	8,849.90	5,309.98		
Boiler upgrade	1	1	Mt. McKinley Meats	30-Jun-03	30-Jun-03	4,974.00	4,974.00	1,790.84		
Roof	1	1	Mt. McKinley Meats	30-Sep-98	01-Oct-98	150,000.00	150,000.00	84,000.00		
Subtotal Building							595,592.00	480,801.72		
Total Mt. McKinley Meats							600,955.00	486,164.72		
mnak Slaughter Facility										
Building	1	1	Umnak Slghtr Fac.	01-Mar-95	01-Mar-95	10,000.00	10,000.00	6,885.00		
Subtotal Building							10,000.00	6,885.00		
Total Umnak Slaughter Facility				•	·	•	10,000.00	6,885.00		
Total Assumulated Depresiation								402.050		

Total Accumulated Depreciation

493,050