AGRICULTURAL REVOLVING LOAN FUND

Notes to Financial Statements for October, 2014 - FY15

Statement of Revenues, Expenses, and Changes in Fund Equity

- 1. \$66,064 was recorded as interest income. For comparison, September 2014 interest income was \$49,196. Total interest income for July 2014 through October 2014 is \$197,352.
- 2. \$(39,474) was recorded as ARLF operating expenses.
- 3. Net operating income was \$26,710.
- Mt. McKinley Meat and Sausage Plant loss for the period (Non-Operating Activity) was recorded at \$(36,167).

Comparative Balance Sheet

- 1. \$8,009,696 was ARLF cash balance on October 31, 2014. For comparison, ARLF cash balance on October 31, 2013 was \$7,622,776.
- 2. \$10,262,928 was ARLF loans receivable account balance. For comparison, ARLF loans receivable balance on October 31, 2013 was \$11,198,473.

Mt. McKinley Meat and Sausage Plant Statement of Revenues and Expenses

- 1. \$125,882 was recorded as Total Revenues for the month. For comparison, September 2014 revenue account balance was \$240,677.
- 2. \$(162,049) was recorded as Total Expenses for the month. For comparison, September 2014 expenses account balance was \$(149,206).
- 3. Fiscal Year-to-Date Earnings are \$19,148.

Loan Activity/Cash outflows

1. \$100,000 is the total amount of loans approved since the beginning of the fiscal year 2015.

AGRICULTURAL REVOLVING LOAN FUND Statement of Revenues, Expenses, and Changes in Fund Equity For Month ended October 31, 2014

	October	Y	Fiscal ear to Date
Operating Revenues	 		
Interest Income	\$ 66,064	\$	197,352
Services (legal, clerical, loan fees, sale products)	50		150
Late Payment Penalties	70		706
Rents, including leasehold credits	-		-
CRP Revenue	-		-
Uncollectible Amounts Recovered	-		-
Recovery of Expenses	-		-
Fines & Forfeitures	-		-
Transfers in from Other Funds	-		-
Sale of Assets			-
Total Operating Revenues	66,184		198,208
Operating Expenses:			
Personal Services	13,252		43,747
Travel	964		2,850
Contractual Services	24,561		44,150
Commodities	696		1,663
Total Operating Expenses	39,474		92,410
Net Operating Income (Loss)	26,710		105,798
Non-Operating Income (Expenses):			
MMM&S Revenues	125,882		646,507
Mt. McKinley Meat & Sausage Plant	(162,049)		(627,359)
Mt. McKinley Meat & Sausage Plant Net Income (loss) Income (Loss) Sale of Fixed Assets	(36,167)		19,148
Bad Debt Expense	-		-
Depreciation Expense	-		-
Depreciation Expense	-		-
Total Non-Operating Income / (Expenses)	(36,167)		19,148
Current Period Earnings (Loss)	\$ (9,457)	\$	124,946
Fund Equity, June 30, 2014		\$	22,554,944
Fund Equity, October 31, 2014		\$	22,679,890

AGRICULTURAL REVOLVING LOAN FUND Comparative Balance Sheet October 31, 2014

<u>ASSETS</u>	October 2014	September 2014	<u>LIABILITIES</u>	_	October 2014	September 2014
Current Assets			Short Term Liabilities			
Cash	\$ 8,009,696	\$ 7,820,538	Warrants Outstanding	\$	66,088	\$ 16,627
Receivables			Accounts Payable		2,582	-
ARLF Loans	10,262,928	10,393,899	Accrued Payables		195,690	195,690
Land Sale Contracts	1,274,139	1,278,283	Accrued Vacation Leave		32,663	32,663
Notes Receivable	35,611	35,611	Trust Account		-	88
Judgments	-	-				
Accrued Interest -1-	80,495	80,495	Total Short Term Liabilities		297,022	245,067
Accrued Penalties -1-	186	186			·	•
Leases/Accounts Receiva -1-	-	-	Due to Other Funds			
Protection of Collateral	-	-	Due to General Fund	-3-	(1,044,421)	(1,044,421
Less Allowances:			Allow for AFC stock	-3-	1,044,421	1,044,421
Doubtful Accounts -2-	(2)	(2)	Due to School Fund	-3-	-	-
Net Receivables	11,653,357	11,788,472	240 10 000	<u> </u>		
. 101 1 10 00 11 00 10 00	, 000, 001	,	Total Due to Other Funds		-	-
Outstanding Loan Warrants	4,372	15,917				
Repossessed Inventory	-	-				
,			Long Term Liabilities			
Total Current Assets	19,667,425	19,624,927	Accrued Pension Adjustmer	nt	_	_
	, ,	• •	Total Long Term Liabilities		-	_
Due from Other Funds			TOTAL LIABILITIES		297,022	245,067
Due from GF	-	-			- ,-	-,
Due from Mental Health						
Total Due from Other Funds	-	-	FUND EQUITY			
Other Assets			Fund Equity, Beginning		22,554,944	22,554,944
Investments:			Current Year Earnings (Loss)		124,946	134,403
Alaska Farmers Coop	2,787,153	2,787,153	3 (,		· · · · · · · · · · · · · · · · · · ·	,
Repossessed Property	1,047,619	1,047,619	TOTAL FUND EQUITY		22,679,890	22,689,347
Less Accum. Deprec	(525,285)	(525,285)			, , , , , , , , , , , , , , , , , , , 	
Other Assets	-	-				
Net Other Assets	3,309,487	3,309,487	TOTAL LIABILITIES &			
TOTAL ASSETS	\$22,976,912	\$22,934,414	FUND EQUITY		\$22,976,912	\$22,934,414

Footnotes:

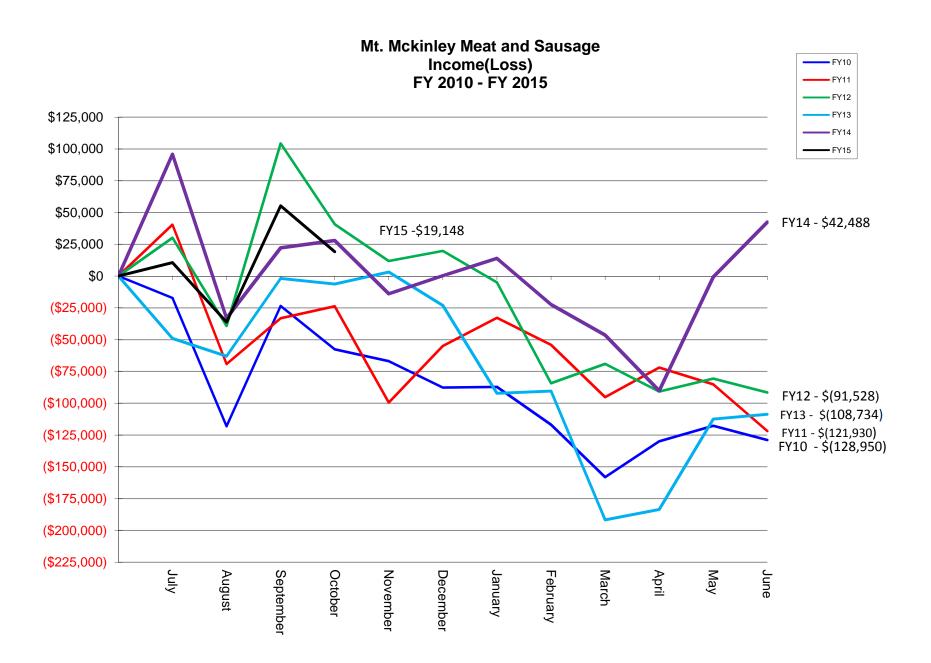
- 1. Adjustments to Accrued Interest, Accrued Penalties, and Leases Receivable are posted only on June 30.
- 2. The Allowance for Doubtful Accounts applies only to the principal balance.
- 3. Includes amounts due to other funds from: a) outstanding land sale contracts on repossessed property; and b) preferred stock issued to ARLF for ARLF and General Fund loans.

Mt McKinley Meat and Sausage AGRICULTURAL REVOLVING LOAN FUND

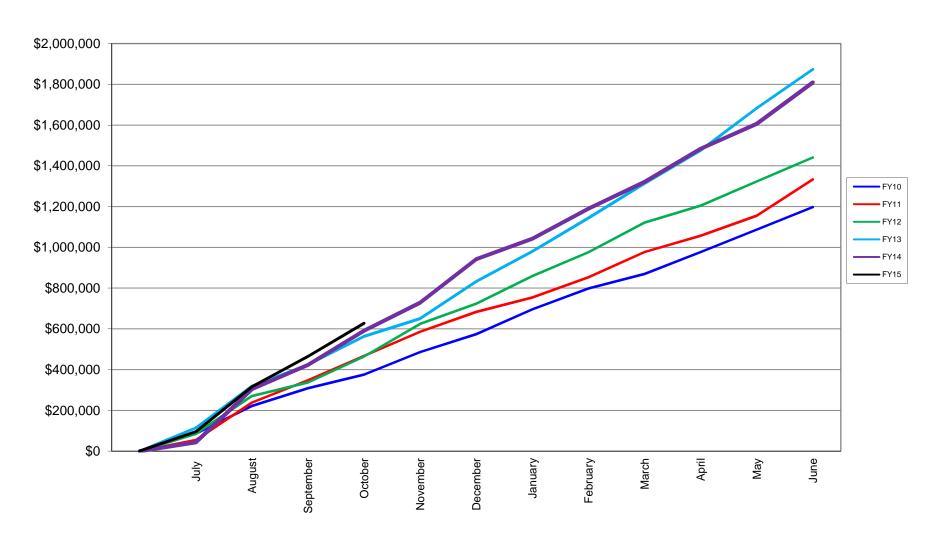
Statement of Revenues and Expenses

For Month ended October 31, 2014

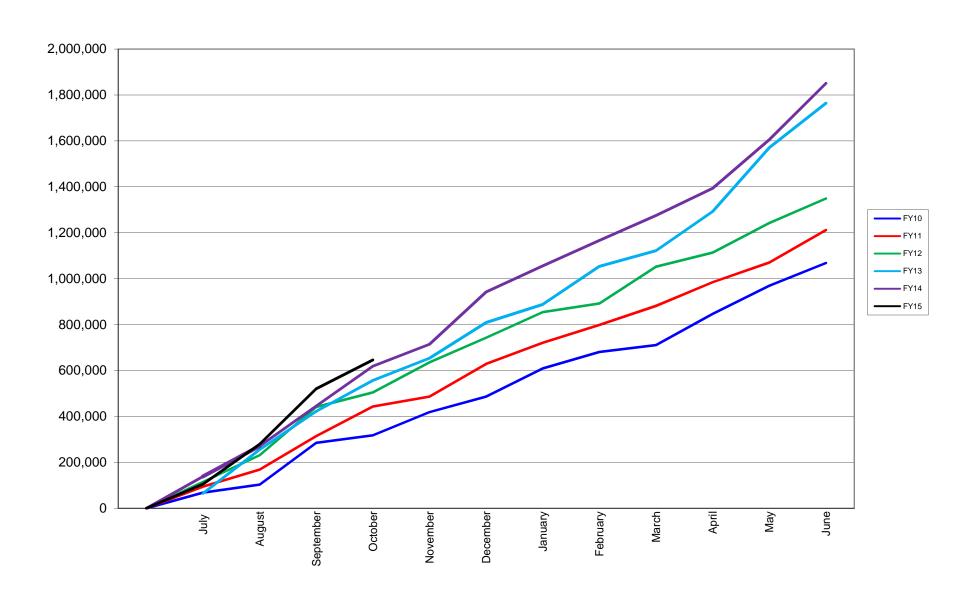
		October	Fiscal Year-to-Date
Revenues:			
Services	\$	18,596	\$ 61,681
Sale of Products		105,882	578,986
Freight		1,403	5,839
	Total Revenues	125,882	646,507
Expenses:			
Personal Services		30,047	99,102
Travel		-	-
Contractual Services		12,675	41,741
Commodities		119,327	486,516
	Total Expenses	162,049	627,359
Net Earnings / (Loss)	-\$	(36,167)	\$ 19,148



Mt McKinley Meat and Sausage Cumulative Expenses July 2009 - October 2014



Mt Mckinley Meat and Sausage Revenue Trend July 2009 - October 2014



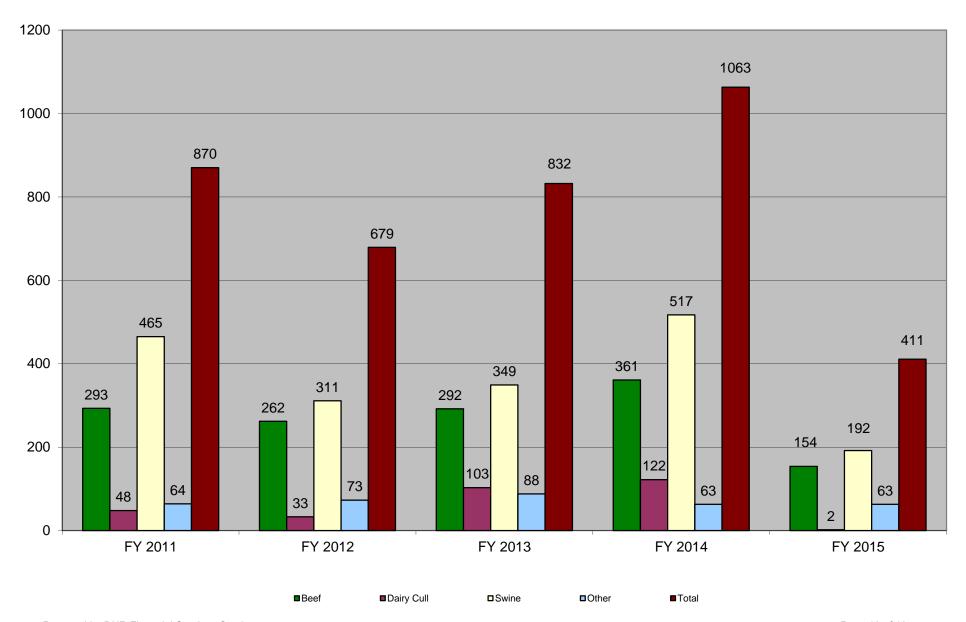
AGRICULTURAL REVOLVING LOAN FUND Loan Activity Report / Undistributed Warrants As of December 4, 2014 - FY 14

			Date Note		Amount	Warrants		Available	Amount Distributed	Undistributed	
Borrower	LO	Loan #	Approved	Date	Approved	Issued	#	Balance	to Borrower	Warrants	
Oathout, Sharmin & Mark	1	F-5213	7/15/2013	7/16/2013	55,000.00	55,000.00	3	0.00	55,000.00	0.00	
Polar Peonies, LLC	1	C-5268	7/15/2013	7/31/2013	3,500.00	3,500.00	1	0.00	3,500.00	0.00	
Polar Peonies, LLC	1	F-5214	7/15/2013	7/31/2013	24,925.00	24,925.00	2	0.00	24,925.00	0.00	
Hoover, Rodney	1	C-5270	7/15/2013	7/20/2013	55,654.20	55,654.20	3	0.00	55,654.20	0.00	
Amberg, William	1	S-5473	7/15/2013	7/16/2013	42,627.32	42,627.32	1	0.00	42,627.32	0.00	
Amberg, William	1	C-5269	7/15/2013	7/31/2013	52,280.57	41,033.89	3	11,246.68	41,033.89	0.00	
Amberg, William	1	F-5215	7/15/2013	7/31/2013	241,530.37	166,327.81	4	75,202.56	166,327.81	0.00	
Mugrage, Scott & Julia	1	F-5216	12/19/2013	1/10/2014	420,000.00	419,585.64	2	414.36	419,585.64	0.00	
Mugrage, Scott & Julia	1	S-5474	12/19/2013	1/10/2014	200,000.00	200,000.00	2	0.00	200,000.00	0.00	
Fluetsch, Bradley & Dye,	1	F-5217	1/23/2014	7/23/2014	173,775.00	106,709.62	30	67,065.38	106,709.62	0.00	
Kathy											
Hawks Farms & Garden	1	S-5475	3/27/2014	4/1/2014	50,000.00	50,000.00	3	0.00	50,000.00	0.00	
Brost, Wayne & Veronica	1	S-5476	3/27/2014	5/15/2014	100,000.00	100,000.00	1	0.00	100,000.00	0.00	
Wrigley Farms, LLC	1	S-5477	5/8/2014	5/15/2014	40,000.00	40,000.00	1	0.00	40,000.00	0.00	
Williams, Thomas	1	S-5478	5/8/2014	5/12/2014	50,000.00	50,000.00	3	0.00	50,000.00	0.00	
Blake, Kyle	1	S-5479	6/9/2014	6/13/2014	10,000.00	10,000.00	1	0.00	10,000.00	0.00	
15 TO				TOTALS	\$1,519,292.46	\$1,365,363.48	60	\$153,928.98	\$1,365,363.48	\$0.00	
							•				

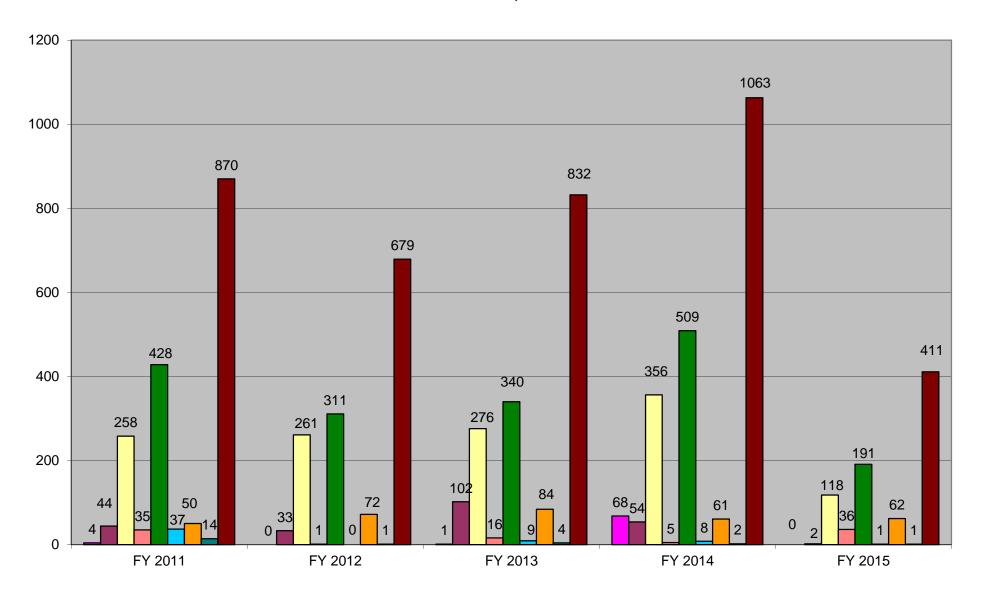
AGRICULTURAL REVOLVING LOAN FUND Loan Activity Report / Undistributed Warrants As of December 4, 2014 - FY 15

Borrower	LO	Loan #	Date Approved	Note Date	Amount Approved	Warrants Issued													Amount Distributed to Borrower	Undistributed Warrants
Wrigley Farms, LLC	1	P-1008	8/26/2014	9/2/2014	100,000.00	26,967.46	3	73,032.54	26,967.46	0.00										
	1			TOTALS	\$100,000.00	\$26,967.46	3	\$73,032.54	\$26,967.46	\$0.00										

MMM&S Slaughter Statistics by Fiscal Year and Type As of October 31, 2014 - FY15



MMM&S Custom and Purchased Statistics by Fiscal Year As of October 31, 2014 - FY15



□Custom Dairy Cull □Purchased Dairy Cull □Custom Beef □Purchased Beef □Custom Swine □Purchased Swine □Custom Other □Purchased Other □Total

AGRICULTURAL REVOLVING LOAN FUND Real and Personal Property Inventory 31-Oct-14

Former Borrower/				Date		Fair Market Value	at Repossession	on	Accum	Liabilities		Lease Ir	formation						Fair Marke	t Value	
Prospective				Placed			Mach /	Total	Dep.	Amt Owed				Exp	Inspect				Land/	Improve-	Total
New Owner	LO	Location	Acres	in Service	Land	Buildings	Equip	Value	6/30/2014	6/30/14 To	Amount	Lessee	Lease #	Date	Date	Remarks	YR	Method	Structures	ments	Value
epossessed Property (Account # 10860 and Accum Depr # 10862)																					
UNENCUMBERED ASSETS																					
Feed Mill, Tract A-1 (10860)	1	Palmer	3	4/1/84	\$129,120	\$14,040	\$14,400	\$157,560							2012	ARLF OTC #09-01	14	Tax Assmt	\$404,000		\$404,000
ASSETS with ASSOCIATED PI	ERMIT	s																			
Mt. McKinley Meat	1	Palmer	4	12/1/86	42,000	595,592.00	73,907.00	711,499	517,600						2012	No planned disposal	14	Tax Assmt	428,300		428,300
LONG TERM LEASES																					
Alaska Farm Coop	1	Delta	20	9/3/93	94,080			94,080			0.50 /Yr	AK Farm Co	LSE-021	6/30/18	Apr-09	FS; Hanson Rd/98% ownrs	05	Est	30,000	777,680	807,680
Alaska Farm Coop	1	Delta	1	9/3/93	74,480			74,480			0.50 /Yr	AK Farm Co	LSE-022	6/30/18	Apr-09	FS; Delta/98% ownrshp	05	Est	40,000	36,000	76,000
Sub-tota	al Lon	g Term Lea	ases		168,560	\$0.00	\$0.00	168,560	-	-									\$70,000	\$813,680	\$883,680
LAND OWNED BY OTHER STA	ATE A	GENCIES -	REVENU	JE RIGHTS	ONLY																
																Land owned by DOT, Bldg					
Umnak Slaughter Fac	1	Umnak Is	6,598	1/1/07		10,000.00		10,000	7,685		3,926.00 /Yr	BPR & ANN	20043	12/31/31	Jul-99	owned by ARLF	05	Est		50,000.00	50,000.00
Total - Repossessed Property					\$ 339,680	\$ 619,632	\$ 88,307	\$ 1,047,619	\$ 525,285	rounded									902,300	863,680	1,765,980

LEGEND
FCP: Farm Conservation Plan
CRP: Conservation Recovery Program AMTA: Agriculture Marketing Transaction Act FS: Fee Simple RFP: Request for Proposal

Subsidiary Ledger ARLF - Machinery, Equipment, and Building Inventory October 31, 2014

ASSETS with ASSOCIATED PERMITS, AGREEMENTS OR LEASES 10860

			Former	Date Acquired	Date Placed in	Booked FMV on Date Acquired		Accum Depr		
Item	LO	Qty	Owner	by ARLF	Service	Each	Each Total		Location	Remarks
Equipment, misc	1		Feed Mill, Tract A-1	01-Apr-84	01-Apr-84	14,400.00	14,400.00			
Subtotal Mach & Equip							14,400.00			
Building	1	1	Feed Mill, Tract A-1	01-Apr-84	01-Apr-84	14,040.00	14,040.00			
Subtotal Building							14,040.00			
Total Feed Mill, Tract A-1							28,440.00			

Mt McKinley Meats									
Compressor	1	1	Mt. McKinley Meats	19-Aug-97	01-Oct-97	5,363.00	5,363.00	5,363.00	
Water Heater	1	1	Mt. McKinley Meats	01-Mar-13	01-Mar-13	17,558.00	17,558.00	1,560.71	
Water Tanks	1	3	Mt. McKinley Meats	08-May-13	01-Jun-13	14,481.00	14,481.00	3,137.55	
Sanitation Tank	1	1	Mt. McKinley Meats	16-Mar-13	16-Mar-13	700.00	700.00	301.33	
Vacuum Sealer	1	1	Mt. McKinley Meats	16-Mar-13	16-Mar-13	3,100.00	3,100.00	1,334.72	
Freezer Evaporator	1	1	Mt. McKinley Meats	15-Oct-13	01-Nov-13	9,331.00	9,331.00	1,244.13	
Vacuum Stuffer	1	1	Mt. McKinley Meats	02-Dec-13	01-Jan-14	18,750.00	18,750.00	1,875.00	
Gas Boiler	1	1	Mt. McKinley Meats	06-Dec-13	01-Jan-14	4,624.00	4,624.00	462.40	
Subtotal Mach & Equip							73,907.00	15,278.85	
•									
Building	1	1	Mt. McKinley Meats	01-Dec-86	01-Dec-86	326,600.00	326,600.00	326,600.00	
Boiler upgrade	1	1	Mt. McKinley Meats	01-May-97	01-Oct-97	15,000.00	15,000.00	10,200.00	
Boiler upgrade	1	1	Mt. McKinley Meats	25-Aug-97	01-Oct-97	41,236.40	41,236.40	28,040.74	
Boiler upgrade	1	1	Mt. McKinley Meats	01-Nov-97	01-Feb-98	48,931.70	48,931.70	33,273.61	
Boiler upgrade	1	1	Mt. McKinley Meats	01-Feb-98	01-Feb-98	8,849.90	8,849.90	6,017.98	
Boiler upgrade	1	1	Mt. McKinley Meats	30-Jun-03	30-Jun-03	4,974.00	4,974.00	2,188.76	
Roof	1	1	Mt. McKinley Meats	30-Sep-98	01-Oct-98	150,000.00	150,000.00	96,000.00	
Subtotal Building							595,592.00	502,321.08	
Total Mt. McKinley Meats							669.499.00	517.599.93	
Umnak Slaughter Facility									
Building	1	1	Umnak Slghtr Fac.	01-Mar-95	01-Mar-95	10,000.00	10,000.00	7,685.00	
Subtotal Building							10,000.00	7,685.00	
Total Umnak Slaughter Facility							10,000.00	<u>7,685.00</u>	

Total Accumulated Depreciation 525,285