AGRICULTURAL REVOLVING LOAN FUND

Notes to Financial Statements for December, 2013 - FY14

Statement of Revenues, Expenses, and Changes in Fund Equity

- 1. \$61,497 was recorded as interest income. For comparison, November 2013 interest income was \$56,517. Total interest income for July 2013 through December 2013 is \$328,298.
- 2. \$(22,023) was recorded as ARLF operating expenses.
- 3. Net operating income was \$43,457.
- Mt. McKinley Meat and Sausage Plant income for the period (Non-Operating Activity) was recorded at \$14,274.

Comparative Balance Sheet

- 1. \$7,867,445 was ARLF cash balance on December 31, 2013. For comparison, ARLF cash balance on December 31, 2012 was \$5,593,078.
- 2. \$11,035,704 was ARLF loans receivable account balance. For comparison, ARLF loans receivable balance on December 31, 2012 was \$12,757,211.

Mt. McKinley Meat and Sausage Plant Statement of Revenues and Expenses

- 1. \$228,200 was recorded as Total Revenues for the month. For comparison, November 2013 revenue account balance was \$95,698.
- 2. \$(213,925) was recorded as Total Expenses for the month. For comparison, November 2013 expenses account balance was \$(137,573).
- 3. Fiscal Year-to-Date Income is \$337.

Loan Activity/Cash outflows

1. \$1,095,517 is the total amount of loans approved since the beginning of the fiscal year 2014.

AGRICULTURAL REVOLVING LOAN FUND

Statement of Revenues, Expenses, and Changes in Fund Equity For Month ended December 31, 2013

	December	Fiscal Year to Date
Operating Revenues		
Interest Income	\$ 61,497	\$ 328,298
Services (legal, clerical, loan fees, sale products)	-	200
Late Payment Penalties	56	2,131
Rents, including leasehold credits	3,926	3,926
CRP Revenue	-	-
Uncollectible Amounts Recovered	-	-
Recovery of Expenses	-	-
Fines & Forfeitures	-	-
Transfers in from Other Funds	-	-
Sale of Assets		
Total Operating Revenues	65,479	334,555
Operating Expenses:		
Personal Services	12,352	68,636
Travel	29	1,523
Contractual Services	9,635	67,375
Commodities	6	1,509
Total Operating Expenses	22,023	139,044
Net Operating Income (Loss)	43,457	195,511
Non-Operating Income (Expenses):		
MMM&S Revenues	228,200	942,617
Mt. McKinley Meat & Sausage Plant	(213,925)	(942,280)
Mt. McKinley Meat & Sausage Plant Net Income (loss)	14,274	337
Income (Loss) Sale of Fixed Assets	-	-
Bad Debt Expense	_	_
Depreciation Expense		
Total Non-Operating Income / (Expenses)	14,274	337
Current Period Earnings (Loss)	\$ 57,731	\$ 195,848
Fund Equity, June 30, 2013		\$ 22,351,315
Fund Equity, December 31, 2013		\$ 22,547,163

AGRICULTURAL REVOLVING LOAN FUND Comparative Balance Sheet December 31, 2013

<u>ASSETS</u>	December 2013	November 2013	<u>LIABILITIES</u>	December 2013	November 2013
Current Assets			Short Term Liabilities		
Cash	\$ 7,867,445	\$ 7,685,796	Warrants Outstanding	\$ 49,565	\$ 8,976
Receivables			Accounts Payable	25,837	983
ARLF Loans	11,035,704	11,083,449	Accrued Payables	171,079	171,079
Land Sale Contracts	1,306,258	1,309,507	Accrued Vacation Leave	36,012	36,012
Notes Receivable	35,611	43,093	Trust Account	- -	- -
Judgments	- -	-			
Accrued Interest -1-	107,588	107,588	Total Short Term Liabilities	282,493	217,050
Accrued Penalties -1-	1,424	1,424		•	•
Leases/Accounts Recei -1-	- -	- -	Due to Other Funds		
Protection of Collateral	_	-	Due to General Fund -3-	(1,044,421)	(1,044,421
Less Allowances:			Allow for AFC stock -3-	1,044,421	1,044,421
Doubtful Accounts -2-	(850,232)	(850,232)	Due to School Fund -3-	- -	-
Net Receivables	11,636,354	11,694,829	-		
			Total Due to Other Funds	-	-
Outstanding Loan Warrants	-	-			
Repossessed Inventory	29,000	29,000			
			Long Term Liabilities		
Total Current Assets	19,532,799	19,409,625	Accrued Pension Adjustment		
			Total Long Term Liabilities	-	
Due from Other Funds			TOTAL LIABILITIES	282,493	217,050
Due from GF	-	-			
Due from Mental Health	-				
Total Due from Other Funds	-	-	FUND EQUITY		
Other Assets			Fund Equity, Beginning	22,351,315	22,351,315
Investments:			Current Year Earnings (Loss)	195,848	138,118
Alaska Farmers Coop	2,787,153	2,787,153	<u> </u>		
Repossessed Property	1,014,914	1,014,914	TOTAL FUND EQUITY	22,547,163	22,489,432
Less Accum. Deprec Other Assets	(505,210)	(505,210)	-		
Net Other Assets	3,296,857	3,296,857			
TOTAL ASSETS	\$22,829,656	\$22,706,482	TOTAL LIABILITIES & FUND EQUITY	\$22,829,656	\$22,706,482

Footnotes:

- 1. Adjustments to Accrued Interest, Accrued Penalties, and Leases Receivable are posted only on June 30.
- 2. The Allowance for Doubtful Accounts applies only to the principal balance.
- 3. Includes amounts due to other funds from: a) outstanding land sale contracts on repossessed property; and b) preferred stock issued to ARLF for ARLF and General Fund loans.

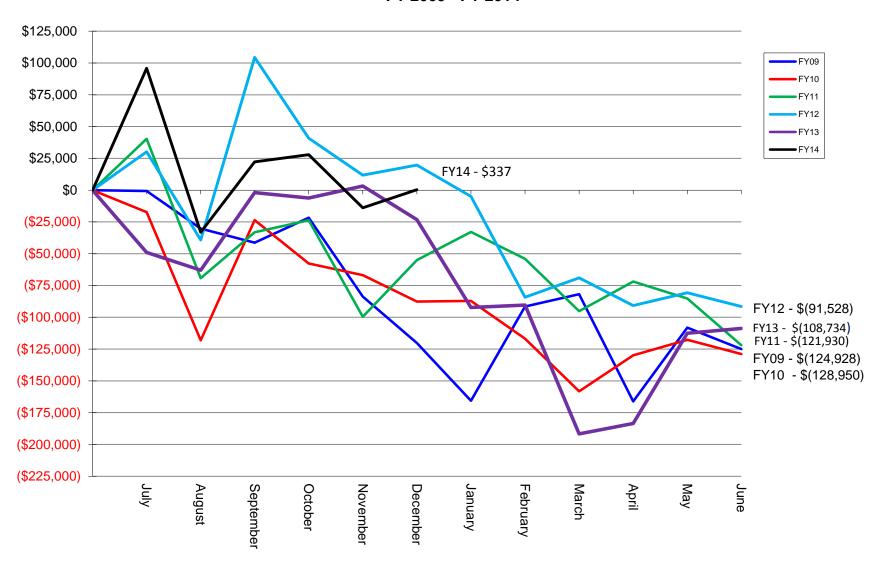
Mt McKinley Meat and Sausage AGRICULTURAL REVOLVING LOAN FUND

Statement of Revenues and Expenses

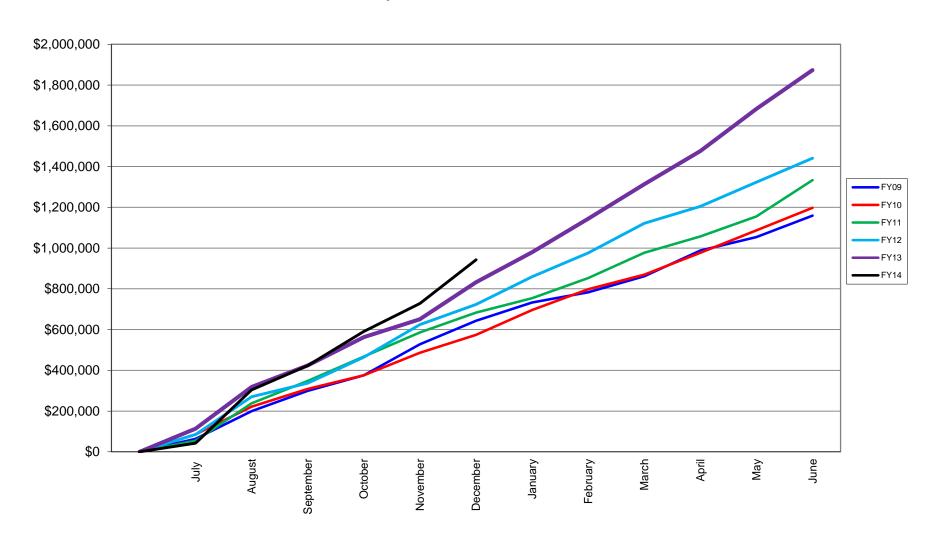
For Month ended December 31, 2013

		[December	_Yea	Fiscal ar-to-Date
Revenues:					
Services		\$	14,876	\$	98,896
Sale of Products			212,043		837,215
Freight			1,281		6,506
	Total Revenues		228,200		942,617
Expenses:					
Personal Services			36,284		180,335
Travel			-		-
Contractual Services			47,960		108,442
Commodities			129,681		653,503
	Total Expenses		213,925		942,280
Net Earnings / (Loss)		\$	14,274	\$	337

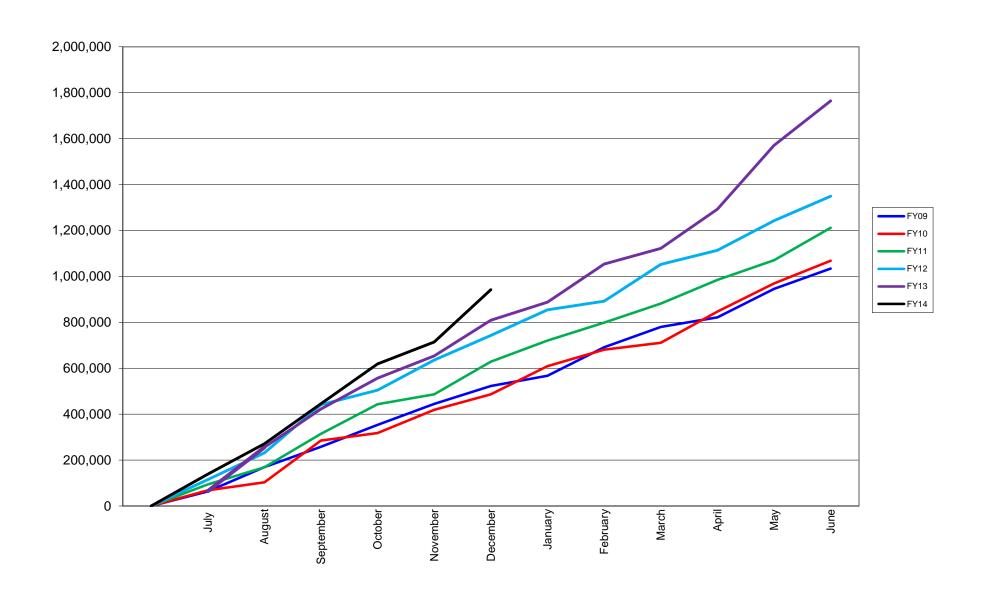
Mt. Mckinley Meat and Sausage Income(Loss) FY 2009 - FY 2014



Mt McKinley Meat and Sausage Cumulative Expenses July 2008 - December 2013



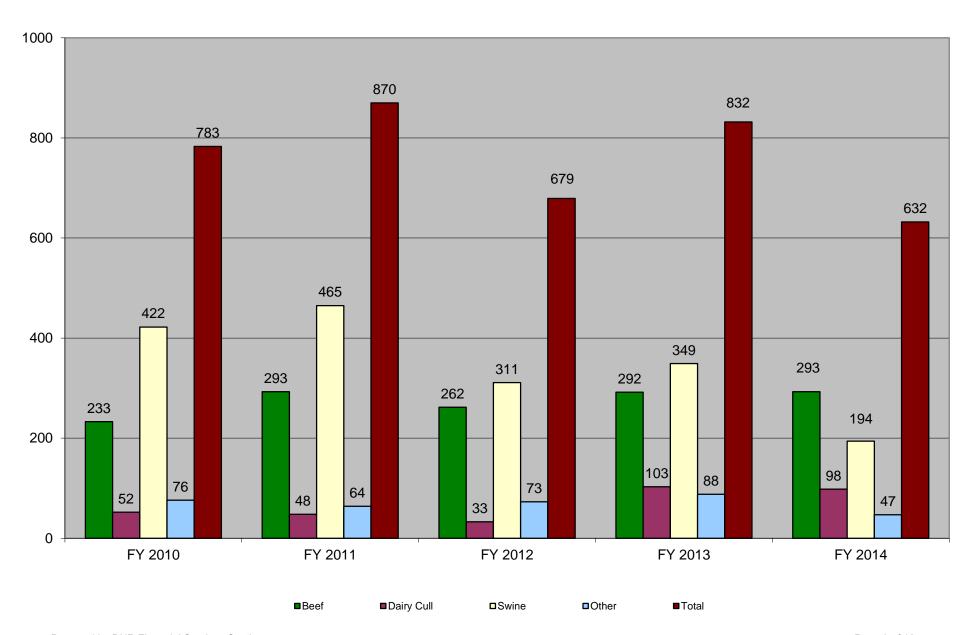
Mt Mckinley Meat and Sausage Revenue Trend July 2008 - December 2013



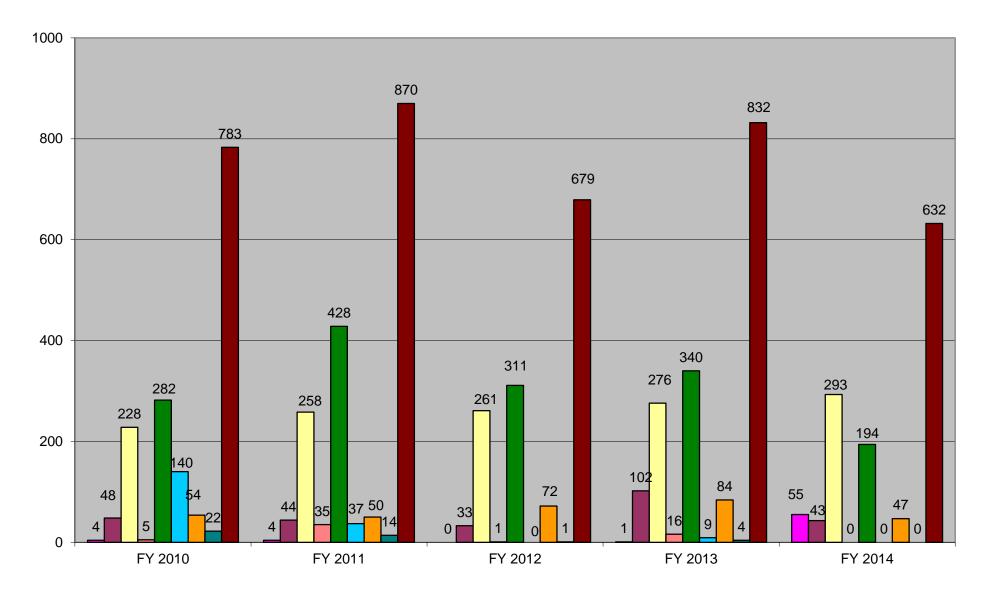
AGRICULTURAL REVOLVING LOAN FUND Loan Activity Report / Undistributed Warrants As of January 13, 2014 - FY 14

			Date	Note	Amount	Warrants			Amount Distributed	Undistributed
Borrower	LO	Loan #	Approved	Date	Approved	Issued	#	Balance	to Borrower	Warrants
Oathout, Sharmin & Mark	1	F-5213	7/15/2013	7/16/2013	55,000.00	55,000.00	3	0.00	55,000.00	0.00
Polar Peonies, LLC	1	C-5268	7/15/2013	7/31/2013	3,500.00	3,500.00	1	0.00	3,500.00	0.00
Polar Peonies, LLC	1	F-5214	7/15/2013	7/31/2013	24,925.00	24,925.00	2	0.00	24,925.00	0.00
Hoover, Rodney	1	C-5270	7/15/2013	7/20/2013	55,654.20	15,279.06	1	40,375.14	15,279.06	0.00
Amberg, William	1	S-5473	715/2013	7/16/2013	42,627.32	42,627.32	1	0.00	42,627.32	0.00
Amberg, William	1	C-5269	715/2013	7/31/2013	52,280.57	41,033.89	3	11,246.68	41,033.89	0.00
Amberg, William	1	F-5215	715/2013	7/31/2013	241,530.37	166,327.81	4	75,202.56	166,327.81	0.00
Mugrage, Scott & Julia	1	F-5216	12/19/2013	1/10/2014	420,000.00	419,585.64	2	414.36	0.00	419,585.64
Mugrage, Scott & Julia	1	S-5474	12/19/2013	1/10/2014	200,000.00	·		200,000.00	0.00	0.00
					,					
	9			TOTALS	\$1,095,517.46	\$768,278.72	17	\$327,238.74	\$348,693.08	\$419,585.64

MMM&S Slaughter Statistics by Fiscal Year and Type As of December 31, 2013 - FY14



MMM&S Custom and Purchased Statistics by Fiscal Year As of December 31, 2013 - FY14



□Custom Dairy Cull □Purchased Dairy Cull □Custom Beef □Purchased Beef □Custom Swine □Purchased Swine □Custom Other □Purchased Other □Total

AGRICULTURAL REVOLVING LOAN FUND Real and Personal Property Inventory 31-Dec-13

Former Borrower/				Date	Fa	ir Market Value	at Repossessi	on	Accum	Liabilitie	es		Lease I	nformation				1		Fair Marke	t Value	
Prospective				Placed			Mach /	Total	Dep.		wed				Exp	Inspect				Land/	Improve-	Total
New Owner	LO	Location	Acres	in Service	Land	Buildings	Equip	Value	6/30/2013	6/30/13	То	Amount	Lessee	Lease #	Date	Date	Remarks	YR	Method	Structures	ments	Value
Repossessed Inventory (accoun	t # 1	10626)																				
UNENCUMBERED ASSETS										,				,								
Thompson, Kenai Spur Hwy	1 k	Kenai	7	6/3/89	29,000.00			29,000.00								2012	ARLF Sale OTC #11-01	13	Tax Assmt	\$32,600	NONE	\$32,600
Total Repossessed Inventory					29,000.00			29,000.00											=	32,600	=	32,600
Repossessed Property (Account	# 1	0860 and	Accum	Depr # 10	862)																	
UNENCUMBERED ASSETS																						
Feed Mill, Tract A-1 (10860)	1 F	Palmer	3	4/1/84	129,120.00	14,040.00	14,400.00	157,560.00								2012	ARLF OTC #09-01	13	Tax Assmt	\$401,600		\$401,600
ASSETS with ASSOCIATED P	ERI	MITS																				
Mt. McKinley Meat	1 F	Palmer	4	12/1/86	42,000.00	595,592.00	41,202.00	678,794.00	497,925.37							2012	No planned disposal	13	Tax Assmt	429,200		429,200
LONG TERM LEASES																						
Alaska Farm Coop	1 [Delta	20	9/3/93	94,080.00			94,080.00				0.50 /	r AK Farm C	LSE-021	6/30/18	Apr-09	FS; Hanson Rd/98% own	r 05	Est	\$30,000	\$777,680	\$807,680
Alaska Farm Coop	1 [Delta	1	9/3/93	74,480.00			74,480.00				0.50 /	r AK Farm C	LSE-022	6/30/18	Apr-09	FS; Delta/98% ownrshp	05	Est	40,000	36,000	76,000
Sub-tot	al L	ong Term	Lease	5	\$168,560.00	\$0.00	\$0.00	\$168,560.00	\$0.00	\$0.00										\$70,000	\$813,680	\$883,680
LAND OWNED BY OTHER ST	ATE	AGENCIE	S - RE	VENUE RIC	HTS ONLY																	
Umnak Slaughter Fac	1 l	Umnak Is	6,598	1/1/07		10,000.00		10,000.00	7,285.00			3,926.00 /	r BPR & AN	20043	12/31/31		Land owned by DOT, Bldg owned by ARLF	05	Est		50,000.00	50,000.00
Total - Repossessed Property					\$ 339,680	\$ 619,632	\$ 55,602	\$ 1,014,914	\$ 505,210	rounded										900,800	863,680	1,764,480
GRAND TOTAL					\$ 368,680	\$ 619,632	\$ 55,602	\$ 1,043,914	\$ 505,210	- -										\$933,400	\$863,680	\$1,797,080

LEGEND
FCP: Farm Conservation Plan
CRP: Conservation Recovery Program AMTA: Agriculture Marketing Transaction Act FS: Fee Simple RFP: Request for Proposal

Subsidiary Ledger ARLF - Machinery, Equipment, and Building Inventory December 31, 2013

ASSETS with ASSOCIATED PERMITS, AGREEMENTS OR LEASES 10860

			Former	Date Acquired	Date Placed in	Booke on Date A		Accum Depr		
Item	LO	Qty	Owner	by ARLF	Service	Each	Total	6/30/2013	Location	Remarks
Equipment, misc	1		Feed Mill, Tract A-1	01-Apr-84	01-Apr-84	14,400.00	14,400.00			
Subtotal Mach & Equip							14,400.00			
Building	1	1	Feed Mill, Tract A-1	01-Apr-84	01-Apr-84	14,040.00	14,040.00			
Subtotal Building							14,040.00			
Total Feed Mill, Tract A-1							28,440.00			

It McKinley Meats									
Compressor	1	1	Mt. McKinley Meats	19-Aug-97	01-Oct-97	5,363.00	5,363.00	5,363.00	
Water Heater	1	1	Mt. McKinley Meats	01-Mar-13	01-Mar-13	17,558.00	17,558.00	390.18	
Water Tanks	1	3	Mt. McKinley Meats	08-May-13	01-Jun-13	14,481.00	14,481.00	241.35	
Sanitation Tank	1	1	Mt. McKinley Meats	16-Mar-13	16-Mar-13	700.00	700.00	68.06	
Vacuum Sealer	1	1	Mt. McKinley Meats	16-Mar-13	16-Mar-13	3,100.00	3,100.00	301.39	
Subtotal Mach & Equip							5,363.00	6,363.97	
Building	1	1	Mt. McKinley Meats	01-Dec-86	01-Dec-86	326,600.00	326,600.00	326,600.00	
Boiler upgrade	1	1	Mt. McKinley Meats	01-May-97	01-Oct-97	15,000.00	15,000.00	9,600.00	
Boiler upgrade	1	1	Mt. McKinley Meats	25-Aug-97	01-Oct-97	41,236.40	41,236.40	26,391.28	
Boiler upgrade	1	1	Mt. McKinley Meats	01-Nov-97	01-Feb-98	48,931.70	48,931.70	31,316.34	
Boiler upgrade	1	1	Mt. McKinley Meats	01-Feb-98	01-Feb-98	8,849.90	8,849.90	5,663.98	
Boiler upgrade	1	1	Mt. McKinley Meats	30-Jun-03	30-Jun-03	4,974.00	4,974.00	1,989.80	
Roof	1	1	Mt. McKinley Meats	30-Sep-98	01-Oct-98	150,000.00	150,000.00	90,000.00	
Subtotal Building							595,592.00	491,561.40	
Total Mt. McKinley Meats							600,955.00	497,925.37	
mnak Slaughter Facility									
Building	1	1	Umnak Sightr Fac.	01-Mar-95	01-Mar-95	10,000.00	10,000.00	7,285.00	
			•				10,000.00	7,285.00	

Total Accumulated Depreciation 505,210