AGRICULTURAL REVOLVING LOAN FUND

Notes to Financial Statements for May 2013 - FY13

Statement of Revenues, Expenses, and Changes in Fund Equity

1. \$40,288 was recorded as interest income. For comparison, April 2013 interest income was \$47,734. Total interest income for July 2012 through May 2013 is \$552,898.

2. \$(23,252) was recorded as ARLF operating expenses.

3. Net operating income was \$17,517. Mt. McKinley Meat and Sausage Plant income for the period (Non-Operating Activity) was recorded at \$71,041.

Comparative Balance Sheet

1. \$6,281,465 was ARLF cash balance on May 31, 2013. For comparison, ARLF cash balance on May 31, 2012 was \$5,588,231.

2. \$12,337,705 was ARLF loans receivable account balance. For comparison, ARLF loans receivable balance on May 31, 2012 was \$12,294,392.

Mt. McKinley Meat and Sausage Plant Statement of Revenues and Expenses

1. \$277,878 was recorded as Total Revenues for the month. For comparison, April 2013 revenue account balance was \$171,019.

2. \$(206,837) was recorded as Total Expenses for the month. For comparison, April 2013 expenses account balance was \$(162,829).

3. Fiscal Year-to-Date Loss is \$(112,471).

Loan Activity/Cash outflows

1. \$638,000 is the total amount of loans approved since the beginning of the fiscal year 2013.

AGRICULTURAL REVOLVING LOAN FUND Statement of Revenues, Expenses, and Changes in Fund Equity For Month ended May 31, 2013

	May	Fiscal Year to Date
Operating Revenues	<u> </u>	
Interest Income	\$ 40,288	\$ 552,898
Services (legal, clerical, loan fees, sale products)	50	9,407
Late Payment Penalties	431	5,727
Rents, including leasehold credits	-	15,126
CRP Revenue	-	-
Uncollectible Amounts Recovered	-	-
Recovery of Expenses	-	-
Fines & Forfeitures	-	-
Transfers in from Other Funds	-	-
Sale of Assets	-	
Total Operating Revenues	40,769	583,158
Operating Expenses:		
Personal Services	11,899	121,406
Travel	405	6,114
Contractual Services	10,838	273,439
Commodities	109	6,147
Total Operating Expenses	23,252	407,106
Net Operating Income (Loss)	17,517	176,052
Non-Operating Income (Expenses):		
MMM&S Revenues	277,878	1,570,751
Mt. McKinley Meat & Sausage Plant	(206,837)	(1,683,222)
Mt. McKinley Meat & Sausage Plant Net Income (loss)	71,041	(112,471)
Income (Loss) Investment in Mat Maid	-	(9,605)
Income (Loss) Sale of Fixed Assets	-	204,008
Bad Debt Expense	-	-
Depreciation Expense	-	
Total Non-Operating Income / (Expenses)	71,041	81,932
Current Period Earnings (Loss)	\$ 88,558	\$ 257,984
Fund Equity, June 30, 2012		\$ 22,864,474
Fund Equity, May 31, 2013		\$ 23,122,458

AGRICULTURAL REVOLVING LOAN FUND **Comparative Balance Sheet** May 31, 2013

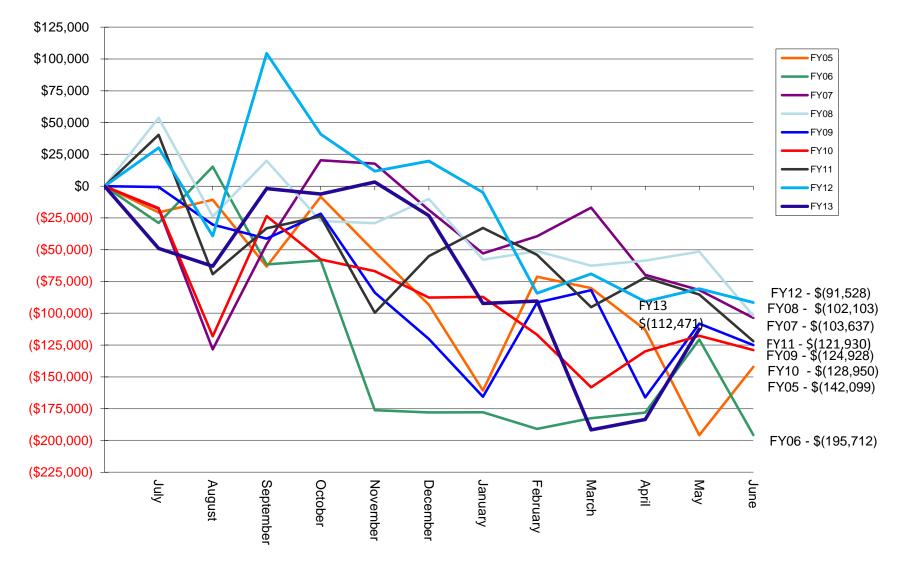
A00570	Мау		April		Мау	April	
<u>ASSETS</u>	2013		2013	<u>LIABILITIES</u>	2013	2013	
Current Assets				Short Term Liabilities			
Cash	\$ 6,281,465	\$	6,245,455	Warrants Outstanding	\$ 19,696	\$ 55,386	
Receivables				Accounts Payable	279	-	
ARLF Loans	12,337,705		12,296,061	Accrued Payables	134,621	134,621	
Land Sale Contracts	1,324,592		1,325,151	Accrued Vacation Leave	41,291	41,291	
Notes Receivable Judgments	47,986		47,986	Trust Account	117,906	117,906	
Accrued Interest -1-	118,472		- 118,472	Total Short Term Liabilities	313,792	349,203	
Accrued Penalties -1-			2,493	Total Short Term Liabilities	515,752	549,205	
Leases/Accounts Receiva -1-	,		2,400	Due to Other Funds			
Protection of Collateral			_	Due to General Fund -3-	(1,044,421)	(1,044,421)	
Less Allowances:	_		_	Allow for AFC stock -3-		1,044,421	
Doubtful Accounts -2-	_		_	Due to School Fund -3-		1,044,421	
Net Receivables	13,831,249		13,790,164			-	
Net Receivables	10,001,249		13,730,104	Total Due to Other Funds	-	-	
Outstanding Loan Warrants	-		45,306				
Repossessed Inventory	29,000		29,000				
				Long Term Liabilities			
Total Current Assets	20,141,714	20,109,925		Accrued Pension Adjustmen	-	-	
				Total Long Term Liabilities	-	-	
Due from Other Funds				TOTAL LIABILITIES	313,792	349,203	
Due from GF	-		-				
Due from Mental Health	-		-				
Total Due from Other Funds	-		-	FUND EQUITY			
Other Assets				Fund Equity, Beginning	22,864,474	22,864,474	
Investments:				Current Year Earnings (Loss)		169,426	
Alaska Farmers Coop	2,787,153		2,787,153		201,001	100,120	
Repossessed Property	1,000,433		979,075	TOTAL FUND EQUITY	23,122,458	23,033,900	
Less Accum. Deprec Other Assets	(493,050)		(493,050)		, , - <u>-</u>		
Net Other Assets	3,294,536		3,273,178				
TOTAL ASSETS	\$ 23,436,250	\$	23,383,103	TOTAL LIABILITIES & FUND EQUITY	\$ 23,436,250	\$ 23,383,103	

Footnotes:

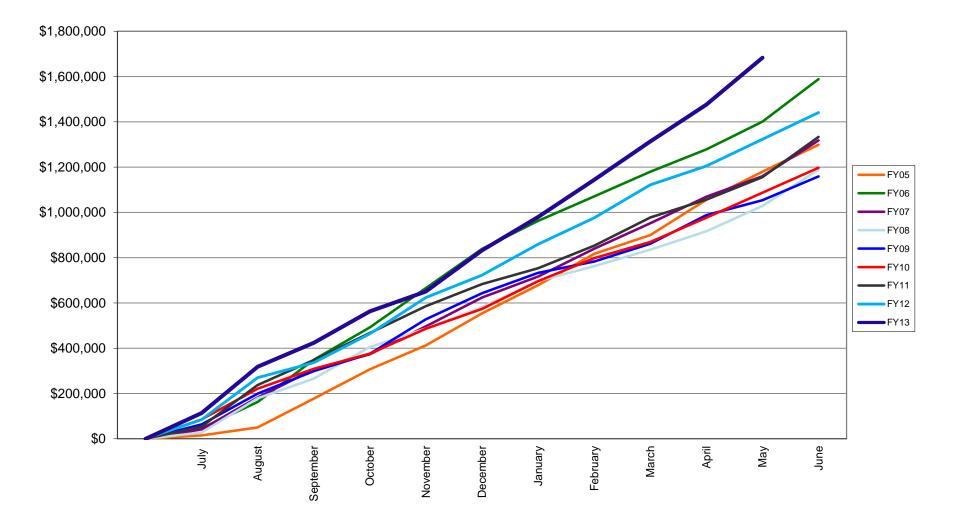
- 1. Adjustments to Accrued Interest, Accrued Penalties, and Leases Receivable are posted only on June 30. 2. The Allowance for Doubtful Accounts applies only to the principal
- balance.
- 3. Includes amounts due to other funds from: a) outstanding land sale contracts on repossessed property; and b) preferred stock issued to ARLF for ARLF and General Fund loans.

AGRICULT Stateme	cKinley Meat and URAL REVOLVIN nt of Revenues an Month ended Ma	IG I nd	LOAN FUN Expenses	ID	
			Мау	Y	Fiscal ear-to-Date
Revenues:					
Services		\$	1,738	\$	110,476
Sale of Products			274,517		1,448,305
Freight			1,623		11,970
	Total Revenues		277,878		1,570,751
Expenses:					
Personal Services			26,842		298,776
Travel			-		-
Contractual Services			7,208		150,540
Commodities			172,787		1,233,907
	Total Expenses		206,837		1,683,222
Net Earnings / (Loss)		\$	71,041	\$	(112,471)

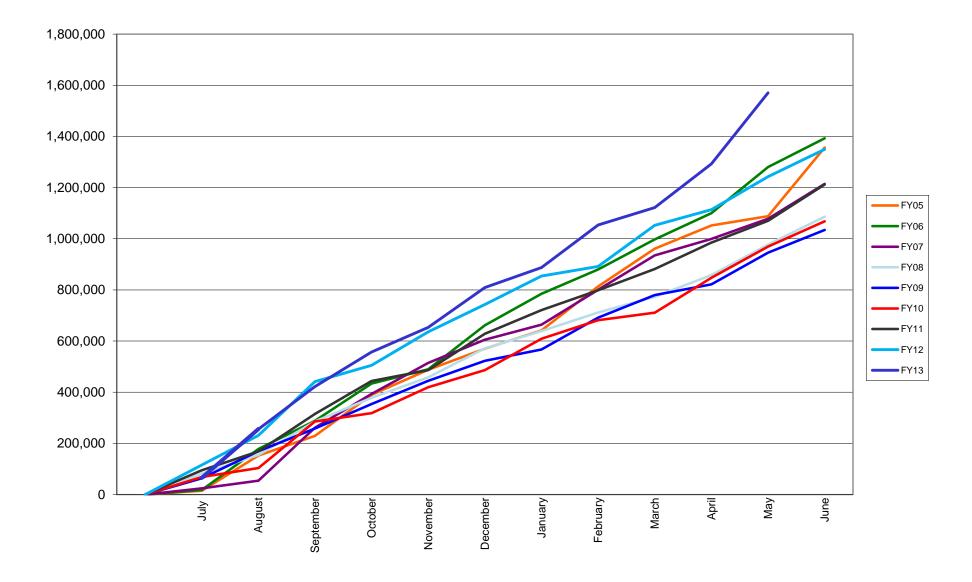
Mt. Mckinley Meat and Sausage Income(Loss) FY 2005 - FY 2013



Mt McKinley Meat and Sausage Cumulative Expenses July 2004 - May 2013



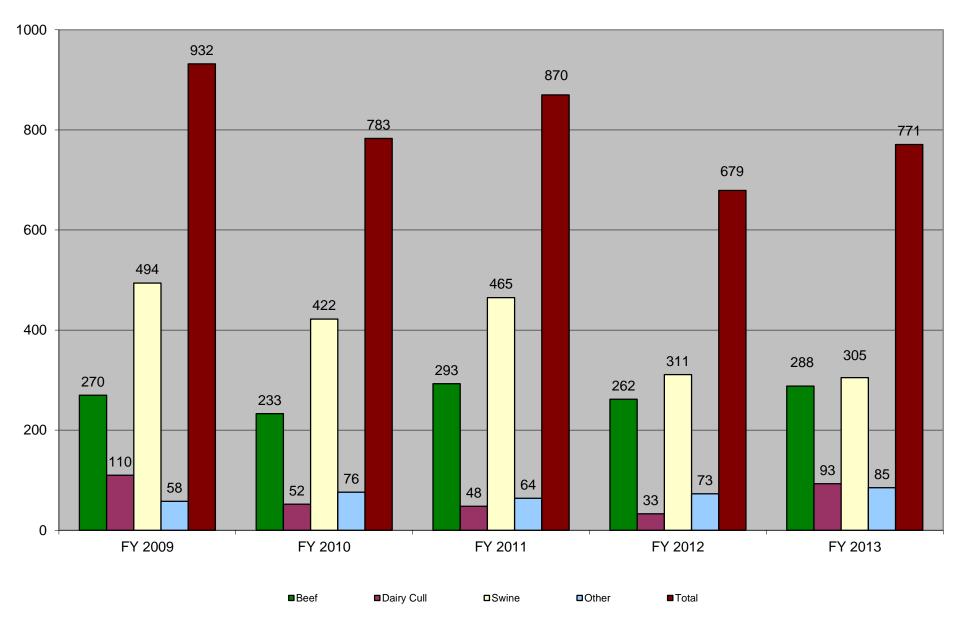
Mt Mckinley Meat and Sausage Revenue Trend July 2004 - May 2013



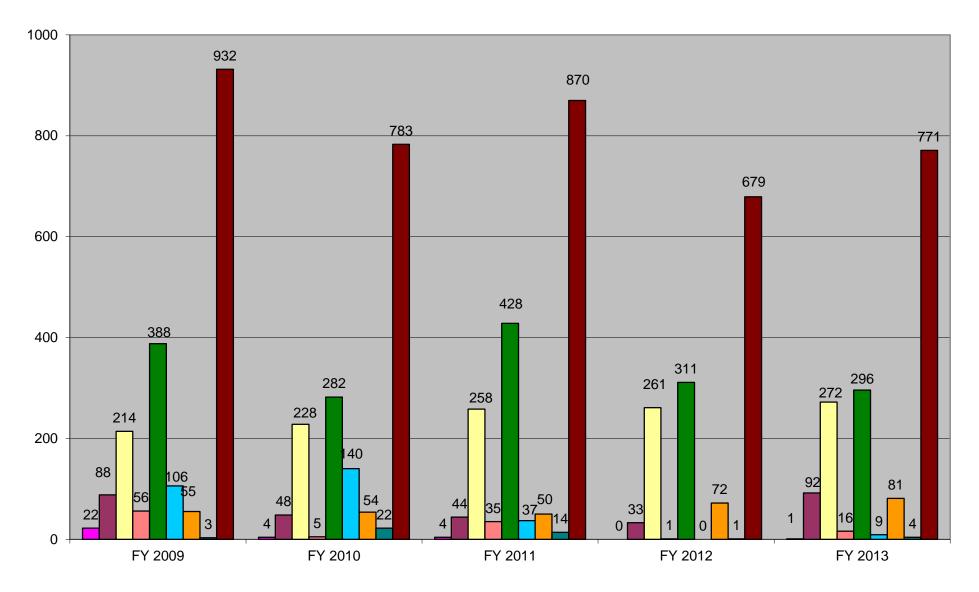
AGRICULTURAL REVOLVING LOAN FUND Loan Activity Report / Undistributed Warrants As of June 30, 2013 - FY 13

			Date	Note	Amount	Warrants		Available	Amount Distributed	Undistributed
Borrower	LO	Loan #	Approved	Date	Approved	Issued	ssued #		to Borrower	Warrants
Williams, Thomas	1	F-5212	8/29/2012	9/7/2012	288,000.00	288,000.00	1	0.00	288,000.00	0.00
Knopp, Paul	1		10/17/2012		226,460.00					
Note - did no	ot n	eed ARLF	financing		(226,460.00)					
Havemeisters, Bob & Jean	1	S-5468	12/5/2012	3/5/2013	50,000.00	20,000.00	2	30,000.00	20,000.00	0.00
East, Dulce & Michael	1	C-5267	4/9/2013	4/15/2013	20,000.00	20,000.00	1	0.00	20,000.00	0.00
Hawks Farm & Garden Cent	1	S-5469	4/9/2013	4/15/2013	50,000.00	25,306.00	2	24,694.00	25,306.00	0.00
Brost, Wayne & Veronica	1	S-5470	4/9/2013	5/13/2013	100,000.00	100,000.00	2	0.00	100,000.00	0.00
Williams, Thomas	1	S-5471	5/10/2013	5/15/2013	60,000.00	60,000.00	2	0.00	60,000.00	0.00
Wrigley Farms, LLC	1		5/10/2013		70,000.00			70,000.00		
				TOTALS	\$638,000.00	\$513,306.00	10	\$124,694.00	\$513,306.00	\$0.00

MMM&S Slaughter Statistics by Fiscal Year and Type As of May 31, 2013 - FY13



MMM&S Custom and Purchased Statistics by Fiscal Year As of May 31, 2013 - FY13



Custom Dairy Cull Purchased Dairy Cull Custom Beef Purchased Beef Custom Swine Purchased Swine Custom Other Purchased Other Total

AGRICULTURAL REVOLVING LOAN FUND Real and Personal Property Inventory 31-May-13

Former Borrower/			Date	Fa	air Market Value	at Repossessi	on	Accum	Liabilities	5		Lease li	nformation				1		Fair Market	Value	
Prospective New Owner	LO Location	Acres	Placed in Service	Land	Buildings	Mach / Equip	Total Value	Dep. 6/30/2012	Amt Ow 6/30/12 T		Amount	Lessee	Lease #	Exp Date	Inspect Date	Remarks	YR	Method	Land/ Structures	Improve- ments	Total Value
Repossessed Inventory (accou	unt # 10626)																				
UNENCUMBERED ASSETS																					
Thompson, Kenai Spur Hwy	1 Kenai	7	6/3/89	29,000.00			29,000.00								2012	ARLF Sale OTC #11-01	12	Tax Assmt	\$32,600	NONE	\$32,600
Total Repossessed Invento	ry		=	29,000.00		=	29,000.00											_	32,600	=	32,600
Repossessed Property (Accou	Int # 10860 and	Accum	Depr # 108	862)																	
UNENCUMBERED ASSETS			-																		
Feed Mill, Tract A-1 (10860)	1 Palmer	3	4/1/84	129,120.00	14,040.00	14,400.00	157,560.00								2012	ARLF OTC #09-01	13	Tax Assmt	\$401,600		\$401,600
ASSETS with ASSOCIATED	PERMITS															•					
Mt. McKinley Meat	1 Palmer	4	12/1/86	42,000.00	595,592.00	26,721.00	664,313.00	486,165.00							2012	No planned disposal	13	Tax Assmt	429,200		429,200
LONG TERM LEASES																					
Alaska Farm Coop	1 Delta	20	9/3/93	94,080.00			94,080.00				0.50 /Yr	AK Farm C	LSE-021	6/30/18	Apr-09	FS; Hanson Rd/98% own	05	Est	\$30,000	\$777,680	\$807,680
Alaska Farm Coop	1 Delta	1	9/3/93	74,480.00			74,480.00				0.50 /Yr	AK Farm C	LSE-022	6/30/18	Apr-09	FS; Delta/98% ownrshp	05	Est	40,000	36,000	76,000
Sub-t	otal Long Term	Leases		\$168,560.00	\$0.00	\$0.00	\$168,560.00	\$0.00	\$0.00										\$70,000	\$813,680	\$883,680
LAND OWNED BY OTHER S	TATE AGENCIE	S - REV	ENUE RIG	HTS ONLY								1									
Jmnak Slaughter Fac	1 Umnak Is	6,598	1/1/07		10,000.00		10,000.00	6,885.00			3,926.00 /Yr	BPR & AN	20043	12/31/31	Jul-99	Land owned by DOT, Bldg owned by ARLF	05	Est		50,000.00	50,000.00
Total - Repossessed Proper	ty			339,680.00	619,632.00	41,121.00	1,000,433.00	493,050.00	rounded										900,800	863,680	1,764,480
GRAND TOTAL			-	\$368,680.00	\$619,632.00	\$41,121.00	\$1,029,433.00	\$493,050.00											\$933,400	\$863,680	\$1,797,080

 LEGEND
 AMTA: Agriculture Marketing Transaction Act

 FCP:
 Farm Conservation Plan
 FS:
 Fee Simple

 CRP:
 Conservation Recovery Program
 RFP:
 Request for Proposal

Subsidiary Ledger ARLF - Machinery, Equipment, and Building Inventory May 31, 2013

			Former	Date Acquired	Date Placed in	Booked F on Date Acc	quired	Accum Depr		
Item	LO	Qty	Owner	by ARLF	Service	Each	Total	6/30/2012	Location	Remarks
Equipment, misc	1		Feed Mill, Tract A-1	01-Apr-84	01-Apr-84	14,400.00	14,400.00			
Subtotal Mach & Equip							14,400.00			
Building	1	1	Feed Mill, Tract A-1	01-Apr-84	01-Apr-84	14,040.00	14,040.00			
Subtotal Building							14,040.00			
Total Feed Mill, Tract A-1							<u>28,440.00</u>			
Mt McKinley Meats										
Compressor	1	1	Mt. McKinley Meats	19-Aug-97	01-Oct-97	5,363.00	5,363.00	5,363.00		
Water Heater	1	1	Mt. McKinley Meats	01-Mar-13	01-Mar-13	17,558.00	17,558.00			
Sanitation Tank	1	1	Mt. McKinley Meats	16-Mar-13	16-Mar-13	700.00	700.00			
Vacuum Sealer	1	1	Mt. McKinley Meats	16-Mar-13	16-Mar-13	3,100.00	3,100.00			
Subtotal Mach & Equip							26,721.00	5,363.00		
Building	1	1	Mt. McKinley Meats	01-Dec-86	01-Dec-86	326,600.00	326,600.00	326,600.00		
Boiler upgrade	1	1	Mt. McKinley Meats	01-May-97	01-Oct-97	15,000.00	15,000.00	9,000.00		
Boiler upgrade	1	1	Mt. McKinley Meats	25-Aug-97	01-Oct-97	41,236.40	41,236.40	24,741.82		
Boiler upgrade	1	1	Mt. McKinley Meats	01-Nov-97	01-Feb-98	48,931.70	48,931.70	29,359.07		
Boiler upgrade	1	1	Mt. McKinley Meats	01-Feb-98	01-Feb-98	8,849.90	8,849.90	5,309.98		
Boiler upgrade	1	1	Mt. McKinley Meats	30-Jun-03	30-Jun-03	4,974.00	4,974.00	1,790.84		
Roof	1	1	Mt. McKinley Meats	30-Sep-98	01-Oct-98	150,000.00	150,000.00	84,000.00		
Subtotal Building							595,592.00	480,801.72		
Total Mt. McKinley Meats							622,313.00	<u>486,164.72</u>		
Jmnak Slaughter Facility										
Building	1	1	Umnak Slghtr Fac.	01-Mar-95	01-Mar-95	10,000.00	10,000.00	6,885.00		
Subtotal Building							10,000.00	6,885.00		
Total Umnak Slaughter Facility							<u>10,000.00</u>	<u>6,885.00</u>		
Total Accumulated Depreciation								493,050		

otal Accumulated Depreciation