AGRICULTURAL REVOLVING LOAN FUND

Notes to Financial Statements for May, 2014 - FY14

Statement of Revenues, Expenses, and Changes in Fund Equity

- 1. \$36,925 was recorded as interest income. For comparison, April 2014 interest income was \$35,259. Total interest income for July 2013 through May 2014 is \$514,009.
- 2. \$(29,717) was recorded as ARLF operating expenses.
- 3. Net operating income was \$8,586.
- 4. Mt. McKinley Meat and Sausage Plant income for the period (Non-Operating Activity) was recorded at \$89,544.

Comparative Balance Sheet

- 1. \$7,258,808 was ARLF cash balance on May 31, 2014. For comparison, ARLF cash balance on May 31, 2013 was \$6,281,465.
- 2. \$11,593,472 was ARLF loans receivable account balance. For comparison, ARLF loans receivable balance on May 31, 2013 was \$12,337,705.

Mt. McKinley Meat and Sausage Plant Statement of Revenues and Expenses

- 1. \$211,553 was recorded as Total Revenues for the month. For comparison, April 2014 revenue account balance was \$118,664.
- 2. \$(122,009) was recorded as Total Expenses for the month. For comparison, April 2014 expenses account balance was \$(162,531).
- 3. Fiscal Year-to-Date Loss is \$(680).

Loan Activity/Cash outflows

1. \$1,509,292 is the total amount of loans approved since the beginning of the fiscal year 2014.

AGRICULTURAL REVOLVING LOAN FUND

Statement of Revenues, Expenses, and Changes in Fund Equity For Month ended May 31, 2014

	May	Fiscal Year to Date
Operating Revenues	Φ 2602	σ
Interest Income	\$ 36,92	
Services (legal, clerical, loan fees, sale products)	1,21	·
Late Payment Penalties	16	,
Rents, including leasehold credits CRP Revenue	-	3,926
Uncollectible Amounts Recovered	-	-
Recovery of Expenses	-	-
Fines & Forfeitures	-	-
Transfers in from Other Funds	_	
Sale of Assets	_	_
Sale of Assets		
Total Operating Revenues	38,30	523,240
Operating Expenses:		
Personal Services	12,32	130,972
Travel	52	4,034
Contractual Services	16,86	57 141,358
Commodities	-	3,879
Total Operating Expenses	29,71	280,243
Net Operating Income (Loss)	8,58	242,997
Non-Operating Income (Expenses):		
MMM&S Revenues	211,55	1,605,363
Mt. McKinley Meat & Sausage Plant	(122,00	
Mt. McKinley Meat & Sausage Plant Net Income (loss)	89,54	
Income (Loss) Sale of Fixed Assets	-	(18,148)
Bad Debt Expense	_	-
Depreciation Expense		<u> </u>
Total Non-Operating Income / (Expenses)	89,54	(18,828)
Current Period Earnings (Loss)	\$ 98,13	\$ 224,170
Fund Equity, June 30, 2013		\$ 22,351,315
Fund Equity, May 31, 2014		\$ 22,575,484

AGRICULTURAL REVOLVING LOAN FUND Comparative Balance Sheet May 31, 2014

400==0	Мау	April			Мау	April		
<u>ASSETS</u>	2014	2014	<u>LIABILITIES</u>		2014	2014		
Current Assets			Short Term Liabilities					
Cash	\$ 7,258,808	\$ 7,369,846	Warrants Outstanding	\$	46,091	\$ 1	,139	
Receivables			Accounts Payable		987		-	
ARLF Loans	11,593,472	11,424,892	Accrued Payables		171,079	171	,079	
Land Sale Contracts	1,296,124	1,299,599	Accrued Vacation Leave		36,012	36	6,012	
Notes Receivable Judgments	35,611 -	35,611 -	Trust Account				-	
Accrued Interest -1-	107,588	107,588	Total Short Term Liabilities		254,169	208	3,230	
Accrued Penalties -1-	1,424	1,424			•		•	
Leases/Accounts Recei -1-	-	, -	Due to Other Funds					
Protection of Collateral	-	_	Due to General Fund -:	3-	(1,044,421)	(1,044	1,421	
Less Allowances:			Allow for AFC stock -:	3-	1,044,421	1,044		
Doubtful Accounts -2-	(850,232)	(850,232)	Due to School Fund -:	3-	-	,	-	
Net Receivables	12,183,988	12,018,882			-			
	, ,	. ,	Total Due to Other Funds		-	-		
Outstanding Loan Warrants	90,000	-						
Repossessed Inventory	-	-						
			Long Term Liabilities					
Total Current Assets	19,532,796	19,388,728	Accrued Pension Adjustmen	nt			-	
			Total Long Term Liabilities		-		-	
Due from Other Funds			TOTAL LIABILITIES		254,169	208	3,230	
Due from GF	-	-						
Due from Mental Health	<u>-</u>							
Total Due from Other Funds	-	-	FUND EQUITY					
Other Assets			Fund Equity, Beginning		22,351,315	22,351	,315	
Investments:			Current Year Earnings (Loss)		224,170	126	,040	
Alaska Farmers Coop	2,787,153	2,787,153	, , , , , , , , , , , , , , , , , , ,		· · · · · · · · · · · · · · · · · · ·			
Repossessed Property	1,014,914	1,014,914	TOTAL FUND EQUITY		22,575,484	22,477	,355	
Less Accum. Deprec Other Assets	(505,210)	(505,210)						
Net Other Assets	3,296,857	3,296,857						
TOTAL ASSETS	\$ 22,829,653	\$ 22,685,585	TOTAL LIABILITIES & FUND EQUITY	\$	22,829,653	\$ 22,685	5,585	

Footnotes:

- Adjustments to Accrued Interest, Accrued Penalties, and Leases Receivable are posted only on June 30.
- 2. The Allowance for Doubtful Accounts applies only to the principal balance.
- 3. Includes amounts due to other funds from: a) outstanding land sale contracts on repossessed property; and b) preferred stock issued to ARLF for ARLF and General Fund loans.

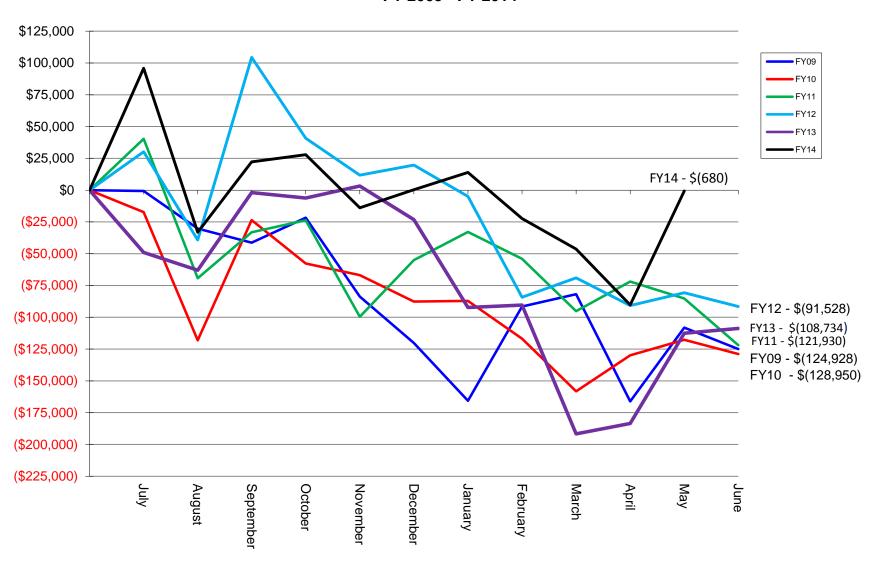
Mt McKinley Meat and Sausage AGRICULTURAL REVOLVING LOAN FUND

Statement of Revenues and Expenses

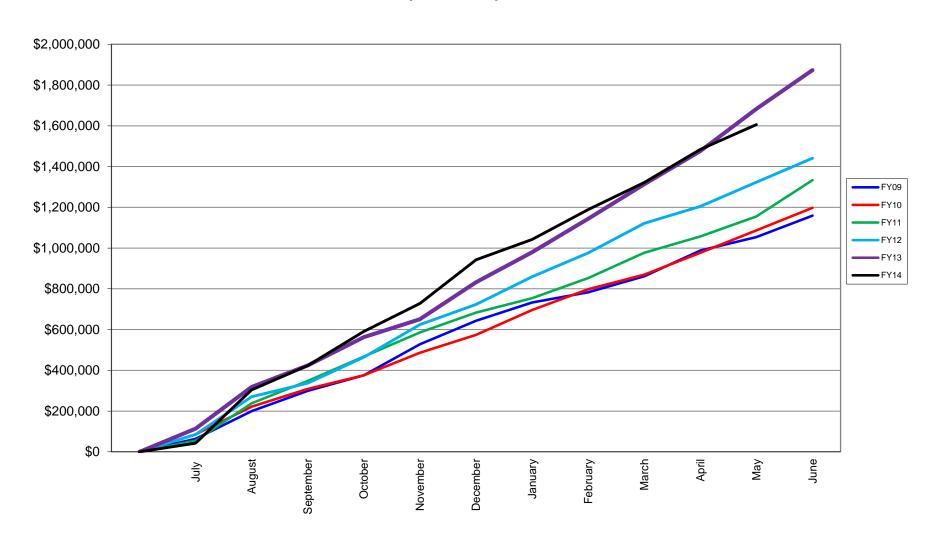
For Month ended May 31, 2014

		May	_Ye	Fiscal ear-to-Date
Revenues: Services		\$ 12,844	\$	140,301
Sale of Products Freight		196,092 2,617		1,449,563 15,499
	Total Revenues	211,553		1,605,363
Expenses:				
Personal Services		27,316		318,954
Travel		-		-
Contractual Services		15,178		183,448
Commodities		79,515		1,103,641
	Total Expenses	122,009		1,606,043
Net Earnings / (Loss)		\$ 89,544	\$	(680)

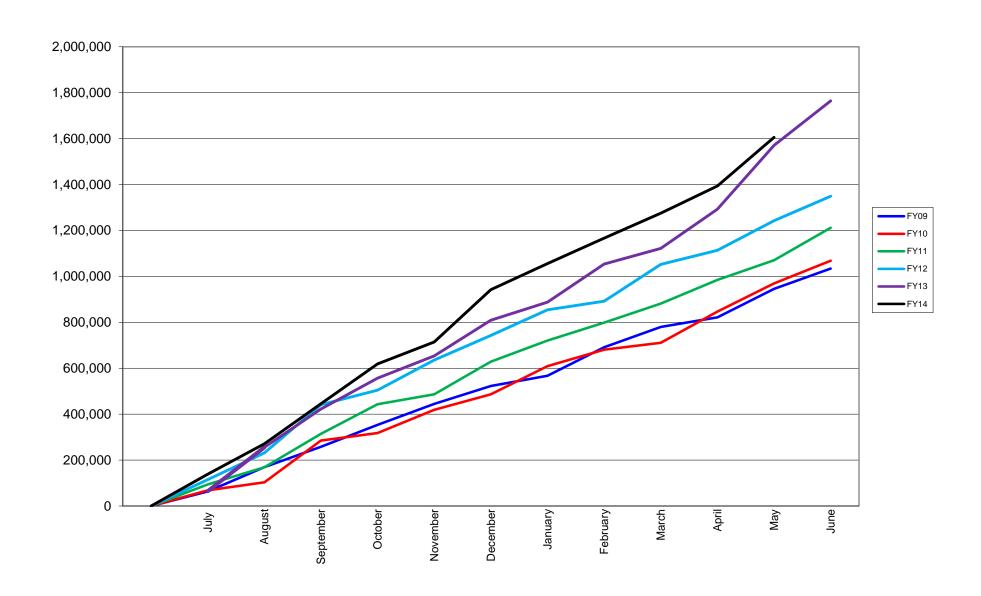
Mt. Mckinley Meat and Sausage Income(Loss) FY 2009 - FY 2014



Mt McKinley Meat and Sausage Cumulative Expenses July 2008 - May 2014



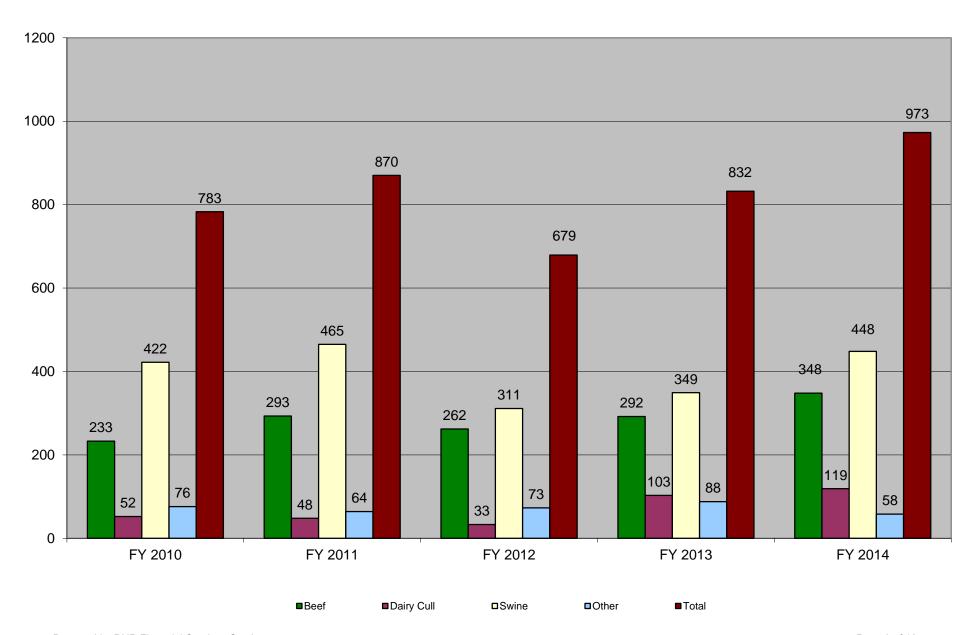
Mt Mckinley Meat and Sausage Revenue Trend July 2008 - May 2014



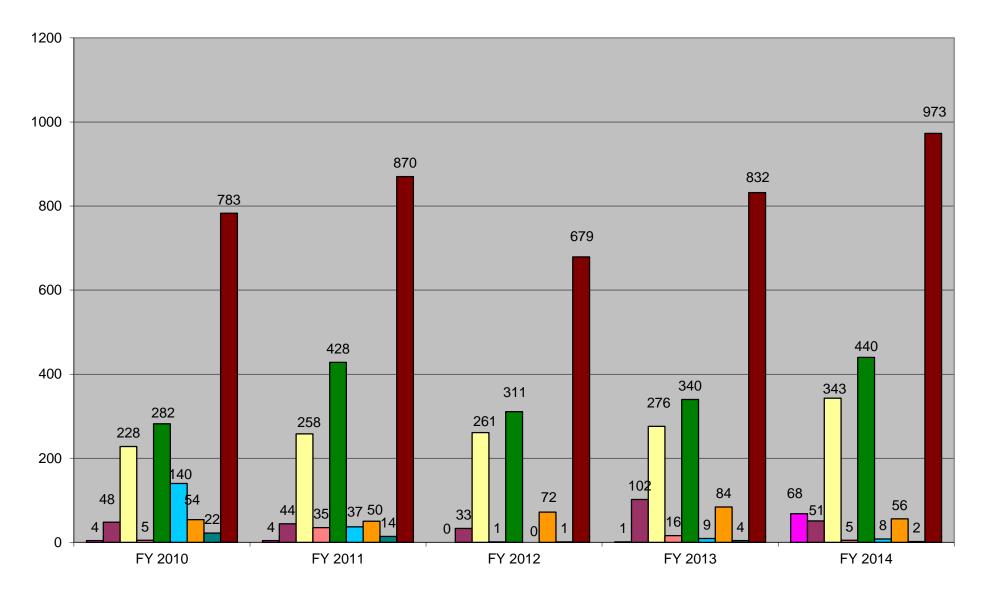
AGRICULTURAL REVOLVING LOAN FUND Loan Activity Report / Undistributed Warrants As of June 20, 2014 - FY 14

			Date	Note	Amount	Warrants		Available Balance	Amount Distributed	Undistributed
Borrower	LO	Loan #	Approved	Date	Approved	Issued	Issued #		to Borrower	Warrants
Oathout, Sharmin & Mark	1	F-5213	7/15/2013	7/16/2013	55,000.00	55,000.00	3	0.00	55,000.00	0.00
Polar Peonies, LLC	1	C-5268	7/15/2013	7/31/2013	3,500.00	3,500.00	1	0.00	3,500.00	0.00
Polar Peonies, LLC	1	F-5214	7/15/2013	7/31/2013	24,925.00	24,925.00	2	0.00	24,925.00	0.00
Hoover, Rodney	1	C-5270	7/15/2013	7/20/2013	55,654.20	31,929.06	2	23,725.14	31,929.06	0.00
Amberg, William	1	S-5473	7/15/2013	7/16/2013	42,627.32	42,627.32	1	0.00	42,627.32	0.00
Amberg, William	1	C-5269	7/15/2013	7/31/2013	52,280.57	41,033.89	3	11,246.68	41,033.89	0.00
Amberg, William	1	F-5215	7/15/2013	7/31/2013	241,530.37	166,327.81	4	75,202.56	166,327.81	0.00
Mugrage, Scott & Julia	1	F-5216	12/19/2013	1/10/2014	420,000.00	419,585.64	2	414.36	419,585.64	0.00
Mugrage, Scott & Julia	1	S-5474	12/19/2013	1/10/2014	200,000.00	200,000.00	2	0.00	200,000.00	0.00
Fluetsch, Bradley & Dye, Kathy	1	F-	1/23/2014		173,775.00			173,775.00		0.00
Hawks Farms & Garden	1	S-5475	3/27/2014	4/1/2014	50,000.00	50,000.00	3	0.00	50,000.00	0.00
Brost, Wayne & Veronica	1	S-5476	3/27/2014	5/15/2014	100,000.00	100,000.00	1	0.00	100,000.00	0.00
Wrigley Farms, LLC	1	S-5477	5/8/2014	5/15/2014	40,000.00	40,000.00	1	0.00	40,000.00	0.00
Williams, Thomas	1	S-5478	5/8/2014	5/12/2014	50,000.00	50,000.00	3	0.00	50,000.00	0.00
								0.00		0.00
	14			TOTALS	\$1,509,292.46	\$1,224,928.72	28	\$284,363.74	\$1,224,928.72	\$0.00

MMM&S Slaughter Statistics by Fiscal Year and Type As of May 31, 2014 - FY14



MMM&S Custom and Purchased Statistics by Fiscal Year As of May 31, 2014 - FY14



□Custom Dairy Cull □Purchased Dairy Cull □Custom Beef □Purchased Beef □Custom Swine □Purchased Swine □Custom Other □Purchased Other □Total

AGRICULTURAL REVOLVING LOAN FUND Real and Personal Property Inventory

31-May-14

Former Borrowe	r/			Date	F	air Market Value	at Repossessi		Accum	Liabili	ities		Lease I	nformation						Fair Marke	t Value	
Prospective				Placed			Mach /	Total	Dep.		Owed				Exp	Inspect				Land/	Improve-	Total
New Owner	LC	Locat	on Acres	in Service	Land	Buildings	Equip	Value	6/30/2013	6/30/13	То	Amount	Lessee	Lease #	Date	Date	Remarks	YR	Method	Structures	ments	Value
Repossessed Property	ossessed Property (Account # 10860 and Accum Depr # 10862)																					
UNENCUMBERED A	SSETS																					
Feed Mill, Tract A-1 (108	60) 1	Palmer	;	3 4/1/84	129,120.00	14,040.00	14,400.00	157,560.00								2012	ARLF OTC #09-01	13	Tax Assmt	\$401,600		\$401,600
ASSETS with ASSO	CIATED PER	RMITS																				
Mt. McKinley Meat	1	Palmer		12/1/86	42,000.00	595,592.00	41,202.00	678,794.00	497,925.37							2012	No planned disposal	13	Tax Assmt	429,200		429,200
LONG TERM LEASE	S				<u>-</u>					-												
Alaska Farm Coop	1	Delta	20	9/3/93	94,080.00			94,080.00				0.50 /Y	r AK Farm (LSE-021	6/30/18	Apr-09	FS; Hanson Rd/98% own	r 05	Est	\$30,000	\$777,680	\$807,680
Alaska Farm Coop	1	Delta		9/3/93	74,480.00			74,480.00				0.50 /Y	r AK Farm (LSE-022	6/30/18	Apr-09	FS; Delta/98% ownrshp	05	Est	40,000	36,000	76,000
	Sub-total	Long T	erm Lease	s	\$168,560.00	\$0.00	\$0.00	\$168,560.00	\$0.00	\$0.00				•						\$70,000	\$813,680	\$883,680
LAND OWNED BY O	THER STAT	E AGE	ICIES - RE	VENUE RIC	HTS ONLY																	
		l															Land owned by DOT,					
Umnak Slaughter Fac	1	Umnak	ls 6,598	3 1/1/07		10,000.00		10,000.00	7,285.00			3,926.00 /Y	r BPR & AN	20043	12/31/31	Jul-99	Bldg owned by ARLF	05	Est		50,000.00	50,000.00
Total - Repossessed	Property				\$ 339,680	\$ 619,632	\$ 55,602	\$ 1,014,914	\$ 505,210	rounded										900,800	863,680	1,764,480

 LEGEND
 AMTA:
 Agriculture Marketing Transaction Act

 FCP:
 Farm Conservation Plan
 FS:
 Fee Simple

 CRP:
 Conservation Recovery Program
 RFP:
 Request for Proposal

Subsidiary Ledger ARLF - Machinery, Equipment, and Building Inventory May 31, 2014

ASSETS with ASSOCIATED PERMITS, AGREEMENTS OR LEASES 10860

			Former	Date Acquired	Date Placed in	d in on Date Acquired		Accum Depr		
Item	LO	Qty	Owner	by ARLF	Service	Each	Total	6/30/2013	Location	Remarks
Equipment, misc	1		Feed Mill, Tract A-1	01-Apr-84	01-Apr-84	14,400.00	14,400.00			
Subtotal Mach & Equip							14,400.00			
Building	1	1	Feed Mill, Tract A-1	01-Apr-84	01-Apr-84	14,040.00	14,040.00			
Subtotal Building							14,040.00			
Total Feed Mill, Tract A-1							28,440.00			

Mal/inlau Maata				1	1		1		1
McKinley Meats									
Compressor	1	1	Mt. McKinley Meats	19-Aug-97	01-Oct-97	5,363.00	5,363.00	5,363.00	
Water Heater	1	1	Mt. McKinley Meats	01-Mar-13	01-Mar-13	17,558.00	17,558.00	390.18	
Water Tanks	1	3	Mt. McKinley Meats	08-May-13	01-Jun-13	14,481.00	14,481.00	241.35	
Sanitation Tank	1	1	Mt. McKinley Meats	16-Mar-13	16-Mar-13	700.00	700.00	68.06	
Vacuum Sealer	1	1	Mt. McKinley Meats	16-Mar-13	16-Mar-13	3,100.00	3,100.00	301.39	
Subtotal Mach & Equip							5,363.00	6,363.97	
Building	1	1	Mt. McKinley Meats	01-Dec-86	01-Dec-86	326,600.00	326,600.00	326,600.00	
Boiler upgrade	1	1	Mt. McKinley Meats	01-May-97	01-Oct-97	15,000.00	15,000.00	9,600.00	
Boiler upgrade	1	1	Mt. McKinley Meats	25-Aug-97	01-Oct-97	41,236.40	41,236.40	26,391.28	
Boiler upgrade	1	1	Mt. McKinley Meats	01-Nov-97	01-Feb-98	48,931.70	48,931.70	31,316.34	
Boiler upgrade	1	1	Mt. McKinley Meats	01-Feb-98	01-Feb-98	8,849.90	8,849.90	5,663.98	
Boiler upgrade	1	1	Mt. McKinley Meats	30-Jun-03	30-Jun-03	4,974.00	4,974.00	1,989.80	
Roof	1	1	Mt. McKinley Meats	30-Sep-98	01-Oct-98	150,000.00	150,000.00	90,000.00	
Subtotal Building							595,592.00	491,561.40	
Total Mt. McKinley Meats							600,955.00	<u>497,925.37</u>	
			_			-			
nnak Slaughter Facility				-					
Building	1	1	Umnak Slghtr Fac.	01-Mar-95	01-Mar-95	10,000.00	10,000.00	7,285.00	
Subtotal Building						,	10,000.00	7,285.00	

Total Accumulated Depreciation 505,210