AGRICULTURAL REVOLVING LOAN FUND

Notes to Financial Statements for March, 2014 - FY14

Statement of Revenues, Expenses, and Changes in Fund Equity

- 1. \$42,642 was recorded as interest income. For comparison, February 2014 interest income was \$27,239. Total interest income for July 2013 through March 2014 is \$441,825.
- 2. \$(45,268) was recorded as ARLF operating expenses.
- 3. Net operating loss was \$(2,190).
- 4. Mt. McKinley Meat and Sausage Plant loss for the period (Non-Operating Activity) was recorded at \$(24,015).

Comparative Balance Sheet

- 1. \$7,416,074 was ARLF cash balance on March 31, 2014. For comparison, ARLF cash balance on March 31, 2013 was \$6,092,162.
- 2. \$11,325,854 was ARLF loans receivable account balance. For comparison, ARLF loans receivable balance on March 31, 2013 was \$12,320,923.

Mt. McKinley Meat and Sausage Plant Statement of Revenues and Expenses

- 1. \$108,369 was recorded as Total Revenues for the month. For comparison, February 2014 revenue account balance was \$110,569.
- 2. \$(132,384) was recorded as Total Expenses for the month. For comparison, February 2014 expenses account balance was \$(146,784).
- 3. Fiscal Year-to-Date Loss is \$(46,357).

Loan Activity/Cash outflows

1. \$1,419,292 is the total amount of loans approved since the beginning of the fiscal year 2014.

AGRICULTURAL REVOLVING LOAN FUND

Statement of Revenues, Expenses, and Changes in Fund Equity For Month ended March 31, 2014

	March	Fiscal Year to Date
Operating Revenues		
Interest Income	\$ 42,642	\$ 441,825
Services (legal, clerical, loan fees, sale products)	50	300
Late Payment Penalties	385	3,492
Rents, including leasehold credits	-	3,926
CRP Revenue	-	-
Uncollectible Amounts Recovered	-	-
Recovery of Expenses	-	-
Fines & Forfeitures	-	-
Transfers in from Other Funds	-	-
Sale of Assets		
Total Operating Revenues	43,077	449,543
Operating Expenses:		
Personal Services	12,536	106,245
Travel	-	2,083
Contractual Services	31,657	113,215
Commodities	1,074	3,879
Total Operating Expenses	45,268	225,422
Net Operating Income (Loss)	(2,190)	224,121
Non-Operating Income (Expenses):		
MMM&S Revenues	108,369	1,275,147
Mt. McKinley Meat & Sausage Plant	(132,384)	(1,321,503)
Mt. McKinley Meat & Sausage Plant Net Income (loss)	(24,015)	(46,357)
Income (Loss) Sale of Fixed Assets	-	
Bad Debt Expense	_	_
Depreciation Expense		
Total Non-Operating Income / (Expenses)	(24,015)	(46,357)
Current Period Earnings (Loss)	\$ (26,205)	\$ 177,764
Fund Equity, June 30, 2013		\$22,351,315
Fund Equity, March 31, 2014		\$22,529,079

AGRICULTURAL REVOLVING LOAN FUND Comparative Balance Sheet March 31, 2014

	March	February		March	February
<u>ASSETS</u>	2014	2014	<u>LIABILITIES</u>	2014	2014
Current Assets			Short Term Liabilities		
Cash	\$ 7,416,074	\$ 7,497,738	Warrants Outstanding	\$ 14,755	\$ 24,903
Receivables			Accounts Payable	391	568
ARLF Loans	11,325,854	11,369,133	Accrued Payables	171,079	171,079
Land Sale Contracts	1,299,992	1,300,726	Accrued Vacation Leave	36,012	36,012
Notes Receivable	35,611	35,611	Trust Account	10,852	-
Judgments	-	-			
Accrued Interest -1-	107,588	107,588	Total Short Term Liabilities	233,089	232,562
Accrued Penalties -1-	1,424	1,424			
Leases/Accounts Recei -1-	-	-	Due to Other Funds		
Protection of Collateral	-	-	Due to General Fund -3	(1,044,421)	(1,044,421)
Less Allowances:			Allow for AFC stock -3-		1,044,421
Doubtful Accounts -2-	(850,232)	(850,232)	Due to School Fund -3-		, , , <u>-</u>
Net Receivables	11,920,237	11,964,251			
	,, -	, , .	Total Due to Other Funds	-	-
Outstanding Loan Warrants	100,000	-			
Repossessed Inventory	29,000	29,000			
			Long Term Liabilities		
Total Current Assets	19,465,311	19,490,989	Accrued Pension Adjustmen	t -	-
			Total Long Term Liabilities	-	-
Due from Other Funds			TOTAL LIABILITIES	233,089	232,562
Due from GF	-	-			
Due from Mental Health	-				
Total Due from Other Funds	-	-	FUND EQUITY		
Other Assets			Fund Equity, Beginning	22,351,315	22,351,315
Investments:			Current Year Earnings (Loss)	177,764	203,969
Alaska Farmers Coop	2,787,153	2,787,153	2 . ,	· · · · · · · · · · · · · · · · · · ·	· · · · · · · · · · · · · · · · · · ·
Repossessed Property	1,014,914	1,014,914	TOTAL FUND EQUITY	22,529,079	22,555,284
Less Accum. Deprec Other Assets	(505,210)	(505,210)			
Net Other Assets	3,296,857	3,296,857			
TOTAL ASSETS	\$22,762,168	\$22,787,846	TOTAL LIABILITIES & FUND EQUITY	\$22,762,168	\$22,787,846

Footnotes:

- 1. Adjustments to Accrued Interest, Accrued Penalties, and Leases Receivable are posted only on June 30.
- 2. The Allowance for Doubtful Accounts applies only to the principal balance.
- 3. Includes amounts due to other funds from: a) outstanding land sale contracts on repossessed property; and b) preferred stock issued to ARLF for ARLF and General Fund loans.

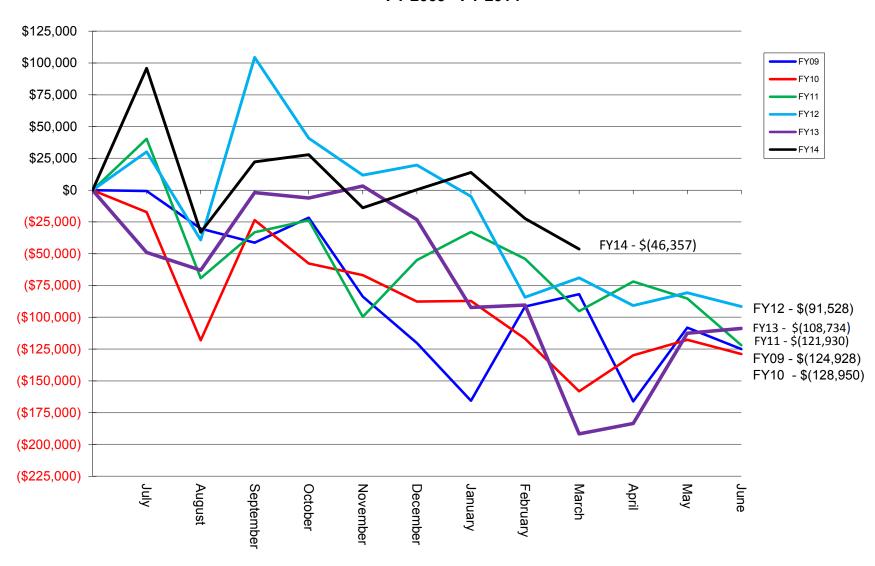
Mt McKinley Meat and Sausage AGRICULTURAL REVOLVING LOAN FUND

Statement of Revenues and Expenses

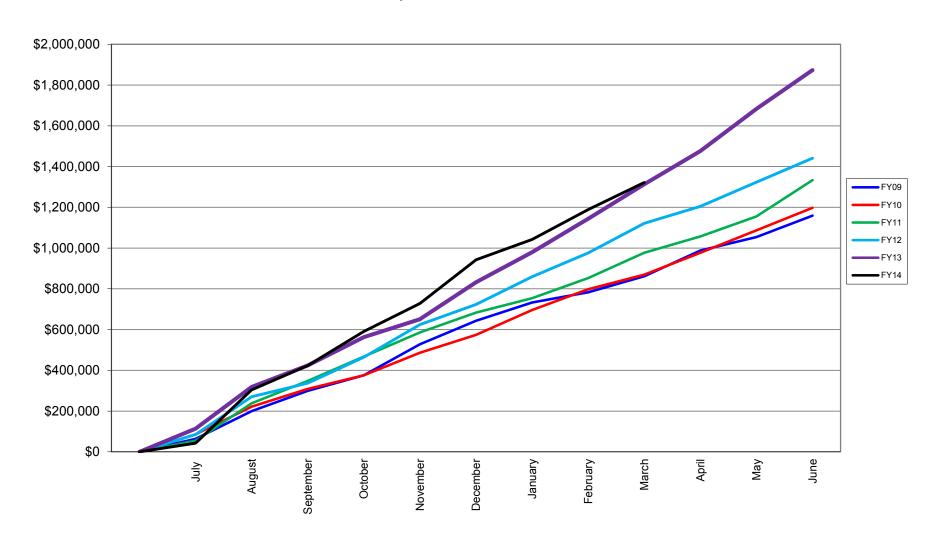
For Month ended March 31, 2014

\$		
\$		
	3,780	\$ 120,178
	102,407	1,143,357
	2,182	11,612
Total Revenues	108,369	1,275,147
	27,981	263,991
	-	-
	12,643	153,816
	91,760	903,696
Total Expenses	132,384	1,321,503
\$	(24,015)	\$ (46,357)
	Total Expenses	Total Revenues 108,369 27,981 12,643 91,760 Total Expenses 132,384

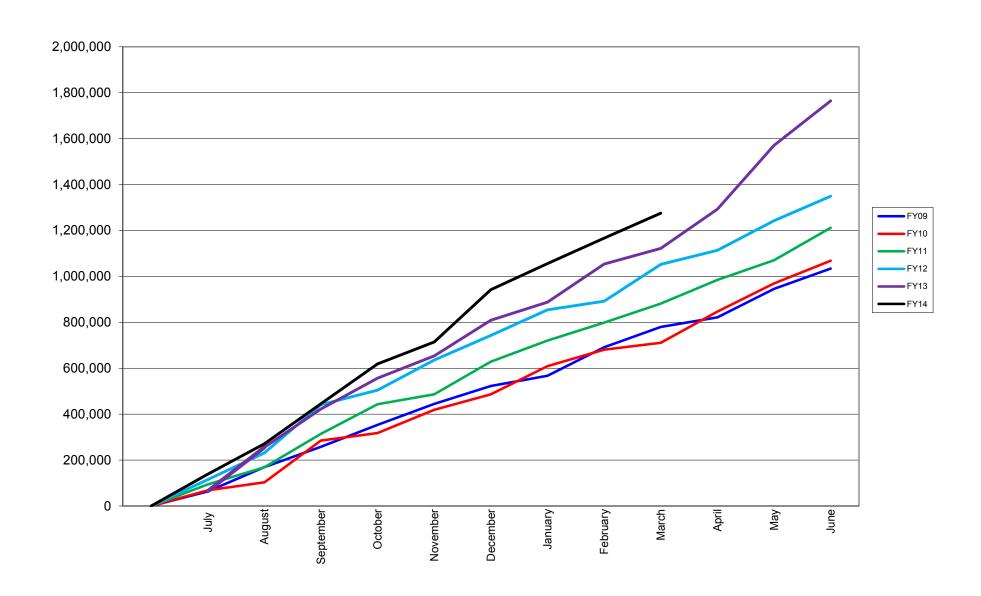
Mt. Mckinley Meat and Sausage Income(Loss) FY 2009 - FY 2014



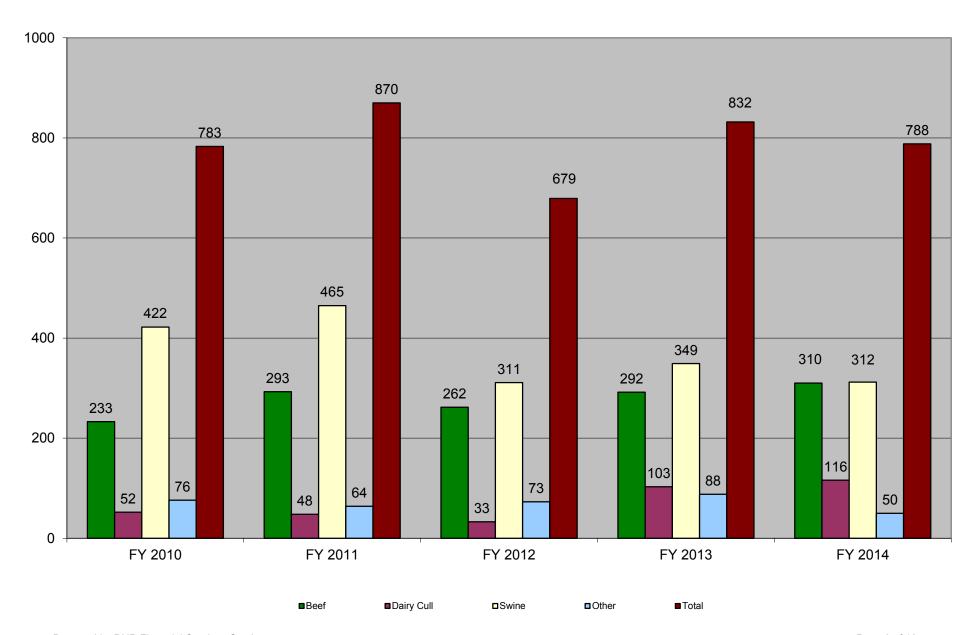
Mt McKinley Meat and Sausage Cumulative Expenses July 2008 - March 2014



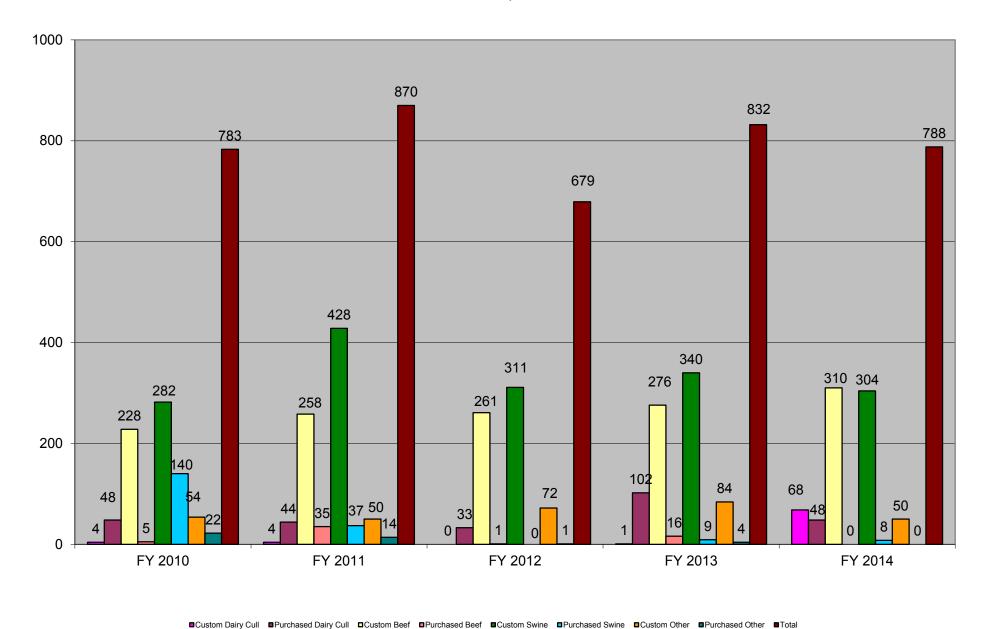
Mt Mckinley Meat and Sausage Revenue Trend July 2008 - March 2014



MMM&S Slaughter Statistics by Fiscal Year and Type As of March 31, 2014 - FY14



MMM&S Custom and Purchased Statistics by Fiscal Year As of March 31, 2014 - FY14



AGRICULTURAL REVOLVING LOAN FUND Loan Activity Report / Undistributed Warrants As of April 25, 2014 - FY 14

			Date	Note	Amount	Warrants		Available	Amount Distributed	Undistributed	
Borrower	LO	Loan #	Approved	Date	Approved	Issued	ssued #		to Borrower	Warrants	
Oathout, Sharmin & Mark	1	F-5213	7/15/2013	7/16/2013	55,000.00	55,000.00	3	0.00	55,000.00	0.00	
Polar Peonies, LLC	_	C-5268	7/15/2013	7/31/2013	3,500.00	3,500.00	1	0.00	3,500.00	0.00	
Polar Peonies, LLC	1	F-5214	7/15/2013	7/31/2013	24,925.00	24,925.00	2	0.00	24,925.00	0.00	
Hoover, Rodney	1	C-5270	7/15/2013	7/20/2013	55,654.20	31,929.06	2	23,725.14	31,929.06	0.00	
Amberg, William	1	S-5473	7/15/2013	7/16/2013	42,627.32	42,627.32	1	0.00	42,627.32	0.00	
Amberg, William	1	C-5269	7/15/2013	7/31/2013	52,280.57	41,033.89	3	11,246.68	41,033.89	0.00	
Amberg, William	1	F-5215	7/15/2013	7/31/2013	241,530.37	166,327.81	4	75,202.56	166,327.81	0.00	
Mugrage, Scott & Julia	1	F-5216	12/19/2013	1/10/2014	420,000.00	419,585.64	2	414.36	419,585.64	0.00	
Mugrage, Scott & Julia	1	S-5474	12/19/2013	1/10/2014	200,000.00	100,000.00	1	100,000.00	100,000.00	0.00	
Fluetsch, Bradley & Dye, Kathy	1	F-	1/23/2014		173,775.00			173,775.00		0.00	
Hawks Farms & Garden	1	S-5475	3/27/2014	4/1/2014	50,000.00	25,306.00	2	24,694.00	25,306.00	0.00	
Brost, Wayne & Veronica	1	S-	3/27/2014		100,000.00			100,000.00		0.00	
								0.00		0.00	
								0.00		0.00	
	12			TOTALS	\$1,419,292.46	\$910,234.72	21	\$509,057.74	\$910,234.72	\$0.00	

AGRICULTURAL REVOLVING LOAN FUND Real and Personal Property Inventory 31-Mar-14

Former Borrower/				Date	Fa	ir Market Value	at Repossessi	on	Accum	Liabilitie	3	L	ease In	formation				T		Fair Marke	t Value	
Prospective				Placed			Mach /	Total	Dep.	Amt Ov					Exp	Inspect				Land/	Improve-	Total
New Owner	LO	Location	Acres	in Service	Land	Buildings	Equip	Value	6/30/2013	6/30/13	To Am	ount Les	ssee	Lease #	Date	Date	Remarks	YR	Method	Structures	ments	Value
epossessed Inventory (account # 10626)																						
UNENCUMBERED ASSETS																						
Thompson, Kenai Spur Hwy	1 k	(enai	7	6/3/89	29,000.00			29,000.00								2012	ARLF Sale OTC #11-01	13	Tax Assmt	\$32,600	NONE	\$32,600
Total Repossessed Inventory	,				29,000.00		=	29,000.00											=	32,600	=	32,600
Repossessed Property (Account	t # 10	0860 and	Accum	Depr # 108	362)																	
UNENCUMBERED ASSETS																						
Feed Mill, Tract A-1 (10860)	1 F	Palmer	3	4/1/84	129,120.00	14,040.00	14,400.00	157,560.00								2012	ARLF OTC #09-01	13	Tax Assmt	\$401,600		\$401,600
ASSETS with ASSOCIATED F	PERM	MITS																_				
Mt. McKinley Meat	1 F	Palmer	4	12/1/86	42,000.00	595,592.00	41,202.00	678,794.00	497,925.37							2012	No planned disposal	13	Tax Assmt	429,200		429,200
LONG TERM LEASES																		_				
Alaska Farm Coop	1 [Delta	20	9/3/93	94,080.00			94,080.00				0.50 /Yr AK F	arm C	LSE-021	6/30/18	Apr-09	FS; Hanson Rd/98% own	ır 05	Est	\$30,000	\$777,680	\$807,680
Alaska Farm Coop	1 [Delta	1	9/3/93	74,480.00			74,480.00				0.50 /Yr AK F	arm C	LSE-022	6/30/18	Apr-09	FS; Delta/98% ownrshp	05	Est	40,000	36,000	76,000
Sub-to	tal L	ong Term	Leases		\$168,560.00	\$0.00	\$0.00	\$168,560.00	\$0.00	\$0.00										\$70,000	\$813,680	\$883,680
LAND OWNED BY OTHER ST	ATE	AGENCIE	S - REV	ENUE RIG	HTS ONLY													_				
Umnak Slaughter Fac	1 L	Jmnak Is	6,598	1/1/07		10,000.00		10,000.00	7,285.00		3,92	6.00 /Yr BPR	& ANI	20043	12/31/31	Jul-99	Land owned by DOT, Bldg owned by ARLF	05	Est		50,000.00	50,000.00
Total - Repossessed Property					\$ 339,680	\$ 619,632	\$ 55,602	\$ 1,014,914	\$ 505,210	rounded		·					·			900,800	863,680	1,764,480
GRAND TOTAL				-	\$ 368,680	\$ 619,632	\$ 55,602	\$ 1,043,914	\$ 505,210	-										\$933,400	\$863,680	\$1,797,080

LEGEND
FCP: Farm Conservation Plan
CRP: Conservation Recovery Program AMTA: Agriculture Marketing Transaction Act FS: Fee Simple RFP: Request for Proposal

Subsidiary Ledger ARLF - Machinery, Equipment, and Building Inventory March 31, 2014

ASSETS with ASSOCIATED PERMITS, AGREEMENTS OR LEASES 10860

			Former	Date Acquired	Date Placed in	Booke on Date A	Accum Depr			
Item	LO	Qty	Owner	by ARLF	Service	Each	Total	6/30/2013	Location	Remarks
Equipment, misc	1		Feed Mill, Tract A-1	01-Apr-84	01-Apr-84	14,400.00	14,400.00			
Subtotal Mach & Equip							14,400.00			
Building	1	1	Feed Mill, Tract A-1	01-Apr-84	01-Apr-84	14,040.00	14,040.00			
Subtotal Building							14,040.00			
Total Feed Mill, Tract A-1							28,440.00			

Mt McKinley Meats									
Compressor	1	1	Mt. McKinley Meats	19-Aug-97	01-Oct-97	5,363.00	5,363.00	5,363.00	
Water Heater	1	1	Mt. McKinley Meats	01-Mar-13	01-Mar-13	17,558.00	17,558.00	390.18	
Water Tanks	1	3	Mt. McKinley Meats	08-May-13	01-Jun-13	14,481.00	14,481.00	241.35	
Sanitation Tank	1	1	Mt. McKinley Meats	16-Mar-13	16-Mar-13	700.00	700.00	68.06	
Vacuum Sealer	1	1	Mt. McKinley Meats	16-Mar-13	16-Mar-13	3,100.00	3,100.00	301.39	
Subtotal Mach & Equip							5,363.00	6,363.97	
Building	1	1	Mt. McKinley Meats	01-Dec-86	01-Dec-86	326,600.00	326,600.00	326,600.00	
Boiler upgrade	1	1	Mt. McKinley Meats	01-May-97	01-Oct-97	15,000.00	15,000.00	9,600.00	
Boiler upgrade	1	1	Mt. McKinley Meats	25-Aug-97	01-Oct-97	41,236.40	41,236.40	26,391.28	
Boiler upgrade	1	1	Mt. McKinley Meats	01-Nov-97	01-Feb-98	48,931.70	48,931.70	31,316.34	
Boiler upgrade	1	1	Mt. McKinley Meats	01-Feb-98	01-Feb-98	8,849.90	8,849.90	5,663.98	
Boiler upgrade	1	1	Mt. McKinley Meats	30-Jun-03	30-Jun-03	4,974.00	4,974.00	1,989.80	
Roof	1	1	Mt. McKinley Meats	30-Sep-98	01-Oct-98	150,000.00	150,000.00	90,000.00	
Subtotal Building							595,592.00	491,561.40	
Total Mt. McKinley Meats							600,955.00	497,925.37	
mnak Slaughter Facility		•		-					
Building	1	1	Umnak Sightr Fac.	01-Mar-95	01-Mar-95	10,000.00	10,000.00	7,285.00	
Subtotal Building							10,000.00	7,285.00	
Total Umnak Slaughter Facility							10,000.00	7,285.00	

Total Accumulated Depreciation 505,210